

Lane County

Tax Distribution Detail

For June 16 - 30, 2022

Funds Distributed on July 15, 2022





To all Lane County Taxing Districts:

Below is a summary, and detailed documents, showing the amount paid to your district either by LGIP deposit or by ACH on July 15, 2022 for taxes collected 06/16/22 through 06/30/22.

The summary sheets are in alphabetical order however you may notice we have combined information for those of you who collect for multiple districts.

To find your detailed Fund Revenue Distribution sheet(s), please do a search (Ctrl+F) for your specific identifying fund-code located to the left of your district name. If you need to search for multiple districts, utilize Adobe's prior screen navigation keyboard shortcut (Alt + Left Arrow) which acts as a browser "back" button.

These reports are also available on our website at https://lanecounty.org/cms/One.aspx?
portalId=3585881&pageId=4082568

If you have any questions please contact:

• Kozue Perrault at kozue.perrault@lanecountyor.gov

^{*}Please note: Since early 2017, Lane County has posted all tax distribution reports online. Please note that Lane County will no longer be providing year end summary reports. All distribution information will be available at our website anytime. Please contact us if you need any assistance navigating to our website or obtaining your districts detailed information.



Fund-Code	District Name	Tax Distribution	CG UR Taxes	Total
45-4114	Alsea School District 7J	26.37	<u>-</u>	26.37
60-6004	Bailey Spencer Rural Fire Protection District	305.43	-	305.43
45-4052	Bethel School District 52	36,452.60	<u>-</u>	36,452.60
47-4521	Bethel School District 52 Bond	12,622.73	-	12,622.73
45-4090	Blachly School District	697.18	-	697.18
67-6705	Blue River Water District	39.02	-	39.02
50-5005	City of Coburg	1,701.91	-	1,701.91
50-5006	Coburg Urban Renewal	787.37	-	787.37
50-5010	City of Cottage Grove	10,497.90	0.06	10,497.96
50-5015	City of Creswell	2,236.39	<u>-</u>	2,236.39
50-5160	Creswell Urban Renewal	47.90	-	47.90
50-5030	City of Eugene	271,617.02	-	271,617.02
50-5031	Eugene Urban Renewal Downtown	5,255.99	-	5,255.99
50-5033	Eugene Urban Renewal Riverfront	6,038.90	-	6,038.90
50-5035	City of Florence	6,033.79	-	6,033.79
50-5040	City of Junction City	6,162.34	-	6,162.34
50-5045	City of Lowell	348.31	-	348.31
50-5050	City of Oakridge	2,348.28	-	2,348.28
50-5055	City of Springfield	72,211.93	<u>-</u>	72,211.93
50-5057	Glenwood Urban Renewal Dist.	2,313.06	-	2,313.06
50-5056	Springfield Downtown UR	1,702.19	-	1,702.19
81-8101	Lane County Metropolitan WW Ser District	0.72	-	0.72
81-8102	LANE COUNTY MWWSDIL	0.05	-	0.05
50-5060	City of Veneta	3,616.64	-	3,616.64
50-5065	City of Westfir	280.94	-	280.94
60-6008	Coburg Rural Fire Protection District	1,465.32	-	1,465.32
62-6008	Coburg RFPD - Bond	4.38	-	4.38
45-4040	Creswell School District 40	10,756.89	-	10,756.89
67-6707	Creswell Water Control District	8.87	-	8.87
45-4066	Crow-Applegate-Lorane School District 66	3,976.64	-	3,976.64
05-0000	Lane Education Service District	16,454.33	-	16,454.33
45-4071	Lowell School District 71	3,305.03	-	3,305.03
45-4079	Marcola School District 79J	2,845.66	-	2,845.66
68-9010	Dearborn Island Water Control	3.75	-	3.75
60-6020	Dexter Rural Fire Protection District	784.07	-	784.07
74-0000	Dexter Sanitary Dist.	27.03	-	27.03
60-6028	Eugene Rural Fire Protection District	837.02	-	837.02
45-4004	Eugene School District 4J	263,368.14	-	263,368.14



Fund-Code 69-6925	<u>District Name</u> Fern Ridge Library District	Tax Distribution 1,511.51	CG UR Taxes	<u>Total</u> 1,511.51
45-4028	Fern Ridge School District 28J	14,169.43	-	14,169.43
68-6830	Fertile District Improvement	3.10	-	3.10
67-6710	Glenwood Water District	370.89	-	370.89
60-6032 60-6048	Goshen Rural Fire Protection District Pleasant Hill Rural Fire Protection District	1,228.05 873.78	-	1,228.05 873.78
45-4155 47-4111	Harrisburg School District 7 HARRISBURG SCHOOL DISTRICT	419.38 122.64	-	419.38 122.64
60-6034	Hazeldell Fire District	348.88	-	348.88
67-6715	Heceta Water District	1.46	-	1.46
60-6036	Junction City Rural Fire Protection District	2,978.14	<u>-</u>	2,978.14
45-4069	Junction City School District 69	16,004.78	-	16,004.78
68-6835	Junction City Water Control District	610.89	-	610.89
68-6836	Junction City Water Control District-SPECIAL	73.85	-	73.85
60-6039	Lake Creek Rural Fire Protection District	260.32		260.32
48-4180	Lane Community College	69,527.41	0.01	69,527.42
24-1789 24-1900 290-170 36-1706 56-0001 24-0109	LANE COUNTY General Fund LANE COUNTY General Fund (Late file penalty) Lane County Local Option Lane County General Obligation Bonds CAFR Interest Tier 1&2 Lane County Mice Food	95,394.99 844.53 40,627.44 58.42 64,490.58	0.01 - - - -	95,395.00 844.53 40,627.44 58.42 64,490.58
24-0109	Lane County Misc Fees Lane County Ext Svc Local Option - OSU	(63,476.80) 1,737.37	-	(63,476.80) 1,737.37
60-6040	Lane Fire Authority Lane County Fire District #1	34,410.09 82.74	-	34,410.09 82.74
69-6950	Lane Library District	929.60	-	929.60
45-4143	Lincoln County School District 143	550.89	-	550.89
45-4170	Linn-Benton-Lincoln ESD	66.67	-	66.67
60-6042	Lorane Rural Fire Protection District	232.58	-	232.58
60-6044	Lowell Rural Fire Protection District	1,101.42	-	1,101.42
57-0000	Manufactured Structure Ombudsman Fee	97.34	-	97.34
60-6060	Mapleton Fire Department	196.08	-	196.08
45-4032	Mapleton School District 32	1,915.82	-	1,915.82
67-6725	Marcola Water District	26.92	-	26.92
60-6072	McKenzie Fire & Rescue	3,206.73	-	3,206.73
67-6727	McKenzie Palisades Water Supply Corp	13.67	-	13.67
45-4068	McKenzie School District 68	3,756.63	-	3,756.63
60-6045	Mohawk Valley Rural Fire Protection District	1,726.29	<u>-</u>	1,726.29
60-6046	Monroe Rural Fire Protection District	64.12	-	64.12
45-4102	Monroe School District 1J	174.73	-	174.73



Fund-Code	District Name	Tax Distribution	CG UR Taxes	<u>Total</u>
64-0000	Noti Lighting	0.06	-	0.06
45-4076	Oakridge School District 76	3,565.24	-	3,565.24
55-0000	Oregon Dept. of Forestry	610.24	-	610.24
55-0001	Oregon Dept. of Forestry	679.46	-	679.46
55-0002	Oregon Dept. of Forestry	1,027.07	-	1,027.07
55-0003	Oregon Dept. of Forestry	1,266.95	-	1,266.95
45-4001	Pleasant Hill School District 1	9,784.21	-	9,784.21
75-0000	Port of Siuslaw	703.00	-	703.00
67-6735	Rainbow Water & Fire District	3,241.90	-	3,241.90
70-7010	River Road Park & Rec District	4,163.29	-	4,163.29
68-6845	River Road Water Control Subdistrict 1	29.08	-	29.08
67-6740	River Road Water District	2,171.66	-	2,171.66
60-6052	Santa Clara Rural Fire Protection District	2,281.24	-	2,281.24
67-6900	Shangri La Water District	116.34	-	116.34
69-6975	Siuslaw Public Library District	2,166.24	-	2,166.24
60-6056	Siuslaw Rural Fire Protection District	5,667.79	-	5,667.79
45-4097	Siuslaw School District 97J	19,917.44	-	19,917.44
60-6065	South Lane Co. Fire & Rescue	7,084.89	0.01	7,084.90
60-6064	South Lane Co. Fire Protection District	0.16	-	0.16
60-6012	South Lane Co. Fire & Rescue(Creswell RFPD)	0.12	-	0.12
45-4045	South Lane School District 45J	22,343.06	0.07	22,343.13
45-4019	Springfield School District 19	74,732.26	-	74,732.26
60-6068	Swisshome Deadwood Rural Fire Protection District	161.76	-	161.76
60-6075	Upper McKenzie Rural Fire Protection District	479.49	-	479.49
68-6885	Upper Willamette Soil and Water District	3,004.47	-	3,004.47
50-5043	Urban Renewal-City of Florence	1,190.83	-	1,190.83
50-5061	Veneta Urban Renewal Agency	1,721.45	-	1,721.45
65-0000	Western Lane Ambulance District	3,391.09	-	3,391.09
60-6080	Willakenzie Rural Fire Protection District	1,226.60	-	1,226.60
70-7020	Willamalane Park & Rec District	24,068.66	-	24,068.66
60-6084	Zumwalt Rural Fire Protection District	693.73	-	693.73
Total		1,241,405.23	0.16	1,241,405.39

Amount to be Distributed	Current Pay Period		\$	0.16
	No Row River Urban Renewal			
City of Cottage Grove Urbai	n Renewal Distribution			
		Percent of		Amount
Taxing District		Total		Distributed
Lane County	24-1789	7.7604103%	\$	0.01
Lane County Bond	24-1769	0.9488338%		-
City of Cottage Grove	50-5010	37.6645500%		0.06
Lane Community College	40,4400	3.7800708%		0.01
LCC Bond	48-4180	1.5868848%		-
Lane ESD	05-0000	1.3628038%		-
South Lane School Dist.	45 4045	29.0218586%		0.05
South Lane SD Bond	45-4045	11.5642936%		0.02
South Lane RFPD	60-6065	6.3102943%		0.01
			\$	0.16
Any amount collected for the l	Row River Urban Renewal	that pertains to	your district	
Has been added to the Fund I	Revenue Distribution for yo	our LGP or Bank	Deposit Tota	l.





District Fund Account	Description	Year	Period Revenue
LANE COUNTY			
24-1789 LANE COUNTY			
24-1789-27101	Revenue	2021	\$58,034.28
		2020	\$14,033.10
		2019	\$5,880.66
		2018	\$6,319.35
		2017	\$876.46
		2016	\$526.08
		2015	\$0.96
		2014	\$38.58
		2013	\$48.26
		2012	\$0.51
		2011	\$3.14
		2010	\$63.80
		2009	\$38.67
		2008	\$38.50
		2007	\$37.20
		2006	\$8.84
		1999	\$8.58
24-1789-27102	Interest Revenue	2021	\$2,144.95
		2020	\$2,158.18
		2019	\$1,592.06
		2018	\$2,393.90
		2017	\$451.11
		2016	\$342.88
		2015	\$0.70
		2014	\$33.07
		2013	\$45.28
		2012	\$0.54
		2011	\$3.70
		2010	\$82.52
		2009	\$54.40
		2008	\$58.79
		2007	\$60.75
		2006	\$15.19
		Fund Total:	\$95,394.99
24-1900 LATE FILING PE			
24-1900-27101	Revenue	2021	\$505.61
		2020	\$141.46
		2019	\$51.27
		2018	\$51.23
		2017	\$6.23
		2016	\$3.93
		2014	\$0.27
		2013	\$0.34
		2011	\$0.03
		2010	\$0.57
		2009	\$0.36
		2008	\$0.34
		2007	\$0.32
aaaa a=		2006	\$0.07
24-1900-27102	Interest Revenue	2021	\$18.69
		2020	\$21.75





From 06-16-2022 To 06-30-2022

District	Fund	Account	Description	Year	Period Revenue
		24-1900-27102	Interest Revenue	2019	\$13.88
				2018	\$19.42
				2017	\$3.21
				2016	\$2.57
				2014	\$0.23
				2013	\$0.32
				2011	\$0.03
				2010	\$0.74
				2009	\$0.51
				2008	\$0.51
				2007	\$0.53
				2006	\$0.11
				Fund Total:	\$844.53
	242-57				
		242-5766015-27101	Revenue	2021	\$1,280.92
				2020	\$166.14
				2019	\$69.54
				2018	\$74.71
				2017	\$10.38
				2016	\$6.23
		242-5766015-27102	Interest Revenue	2021	\$47.34
				2020	\$25.55
				2019	\$18.84
				2018	\$28.31
				2017 2016	\$5.35 \$4.06
	290-17	06 LANE COUNTY LOCAL OPT	ION	Fund Total:	\$1,737.37
		290-1706-27101	Revenue	2021	\$25,160.78
				2020	\$6,091.12
				2019	\$2,550.79
				2018	\$2,565.47
				2017	\$263.04
				2016	\$157.63
				2015	\$0.42
				2014	\$16.57
		000 4700 07400	Interest Devenue	2013	\$20.54
		290-1706-27102	Interest Revenue	2021	\$929.95
				2020	\$936.77
				2019	\$690.59
				2018	\$971.87
				2017	\$135.39
				2016	\$102.73
				2015	\$0.30
				2014	\$14.20
				2013	\$19.28
				Fund Total:	\$40,627.44
	36-170		_		
		36-1706-27101	Revenue	2014	\$3.17
				2013	\$4.09
				2012	\$0.04





From 06-16-2022 To 06-30-2022

District	Fund	Account	Description		Year	Period Revenue
		36-1706-27101	Revenue		2010	\$5.63
					2009	\$3.56
					2008	\$3.66
					2007	\$3.57
					2006	\$0.90
					1999	\$1.30
		36-1706-27102	Interest Revenue		2014	\$2.72
					2013	\$3.84
					2012	\$0.05
					2011	\$0.33
					2010	\$7.28
					2009	\$5.02
					2008	\$5.60
					2007	\$5.83
					2006	\$1.55
				Fund	l Total:	\$58.42
	64-000					•••
		64-0000-27101	Revenue		2018	\$0.05
					2016	\$0.01
				Fund	l Total:	\$0.06
				Distric	t Total:	\$138,662.81
				Totals by Year:	2021	\$88,122.52
					2020	\$23,574.07
					2019	\$10,867.63
					2018	\$12,424.31
					2017	\$1,751.17
					2016	\$1,146.12
					2015	\$2.38
					2014	\$108.81
					2013	\$141.95
					2012	\$1.14
					2011	\$7.51
					2010	\$160.54
					2009	\$102.52
					2008	\$107.40
					2007	\$108.20
					2006	\$26.66
					1999	\$9.88
					1999	ф9.88



From 06-16-2022 To 06-30-2022

OMEGON	5		From 06-16-2022 10 06-30-2022		
District	Fund	Account	Description	Year	Period Revenue
LANE C	OUNTY -	- MISCELLANEOUS REVENUE			
	01-900				
		01-9000-27101-011	Prepay Suspense	2022	\$1,543.11
		01-9000-27101-025	Prepay Farm Deferrals	2022	\$3,978.11
				Fund Total:	\$5,521.22
	1001	REFUNDS & OVER/SHORT			
		01-0000-11002	Over and Short	2022	(\$1.88)
		01-0000-27105	Refund	2022	(\$75,587.47)
				Fund Total:	(\$75,589.35)
	24-000	00 LC - REVENUE			
		24-0000-27101	Revenue	2021	\$200.00
				2020	\$120.00
				2019	\$40.00
				2018	\$60.00
				2017	\$1,497.12
				2016	\$1,329.86
				2014	\$20.00
				2013	\$11.12
		24-2710450-46652	Warrant Recording Fee Revenue	2021	\$320.00
				2020	\$192.00
				2019	\$64.00
				2018	\$96.00
				2014	\$32.00
				2013	\$17.80
		24-2710460-46652	HCSD Recording Fee Revenue	2014	\$21.00
				2013	\$11.68
				Fund Total:	\$4,032.58
	24-010	9 LC - MISC FEES			
		24-0109-43370-040	Foreclosure Fee	2017	\$725.00
				2016	\$1,000.00
		24-0109-44450-020	Public Information(PTM)	2022	\$3.75
		24-0109-44450-080	Public Information(Appraisal)	2022	\$85.00
		24-0109-46684-020	AT Application Fee	2022	\$500.00
		24-0109-48985-040	Bank Return Item Fee	2021	\$210.00
				2018	\$35.00
				Fund Total:	\$2,558.75
				District Total:	(\$63,476.80)
			Γ	Totals by Year: 2022	(\$69,479.38)
				2021	\$730.00
				2020	\$312.00
				2019	\$104.00
				2018	\$191.00
				2017	\$2,222.12
				2016	\$2,329.86
				2014	\$73.00
				2013	\$40.60



District	Fund	Account	Description	Year	Period Revenue
STATE	OF OREC	SON			
	56-000	CAFR INTEREST TIER 1			
		56-0000-27102	Interest Revenue	2021	\$11,425.19
				2020	\$11,496.69
				2019	\$8,197.94
				2018	\$11,949.67
				2017	\$1,684.46
				2016	\$1,216.27
				2015	\$3.67
				2014	\$171.07
				2013	\$232.54
				2012	\$2.70
				2011	\$18.25
				2010	\$412.34
				2009	\$277.41
				2008	\$293.95
				2007	\$301.03
				2006	\$77.29
				Fund Total:	\$47,760.47
	56-000°				
		56-0001-27102	Interest Revenue	2021	\$4,037.32
				2020	\$3,980.54
				2019	\$2,871.60
				2018	\$4,220.22
				2017	\$578.12
				2016	\$400.61
				2015	\$1.27
				2014	\$60.63
				2013	\$83.30
				2012	\$0.98
				2011	\$6.65
				2010	\$151.11
				2009	\$100.42
				2008	\$103.56
				2007	\$105.98
				2006	\$27.80
				Fund Total:	\$16,730.11



 District
 Fund
 Account
 Description
 Year
 Period Revenue

 District Total: \$64,490.58

District	Total:	\$64,490.58
Totals by Year:	2021	\$15,462.51
	2020	\$15,477.23
	2019	\$11,069.54
	2018	\$16,169.89
	2017	\$2,262.58
	2016	\$1,616.88
	2015	\$4.94
	2014	\$231.70
	2013	\$315.84
	2012	\$3.68
	2011	\$24.90
	2010	\$563.45
	2009	\$377.83
	2008	\$397.51
	2007	\$407.01
	2006	\$105.09



District	Fund	Account	Description	Year	Period Revenue
CITY OF	COBUR	G			
	50-5005	CITY OF COBURG			
		50-5005-27101	Revenue	2021	\$1,086.38
				2020	\$262.72
				2019	\$107.30
				2018	\$106.85
				2017	\$14.08
				2016	\$8.45
				2015	\$0.02
				2014	\$0.50
				2013	\$0.65
				2012	\$0.01
				2011	\$0.05
				2010	\$1.02
				2009	\$0.61
				2008	\$0.65
				2007	\$0.62
				2006	\$0.15
				1999	\$0.14
		50-5005-27102	Interest Revenue	2021	\$25.98
				2020	\$26.34
				2019	\$19.18
				2018	\$26.92
				2017	\$5.44
				2016	\$4.26
				2014	\$0.27
				2013	\$0.40
				2012	\$0.01
				2011	\$0.04
				2010	\$0.85
				2009	\$0.55
				2008	\$0.64
				2007	\$0.66
				2006	\$0.17
				Fund Total:	\$1,701.91



District Fund Description Year **Period Revenue** Account **District Total:** \$1,701.91 Totals by Year: 2021 \$1,112.36 2020 \$289.06 2019 \$126.48 2018 \$133.77 2017 \$19.52 2016 \$12.71 2015 \$0.02 2014 \$0.77 2013 \$1.05 2012 \$0.02 2011 \$0.09 2010 \$1.87 2009 \$1.16 2008 \$1.29 2007 \$1.28

\$0.32

\$0.14

2006

1999



District F	Fund	Account	Description	Year	Period Revenue
CITY OF C	COTTAGE	GROVE			
5	50-5010	CITY OF COTTAGE GROVE			
	50-5010-27101		Revenue	2021	\$6,631.13
				2020	\$1,590.74
				2019	\$662.79
				2018	\$711.36
				2017	\$98.63
				2016	\$59.65
				2015	\$0.10
				2014	\$4.40
				2013	\$5.50
				2012	\$0.06
				2011	\$0.37
				2010	\$7.49
				2009	\$4.45
				2008	\$4.48
				2007	\$4.32
				2006	\$1.00
				1999	\$0.93
		50-5010-27102	Interest Revenue	2021	\$158.53
				2020	\$159.53
				2019	\$118.42
				2018	\$179.14
				2017	\$38.16
				2016	\$30.13
				2015	\$0.06
				2014	\$2.45
				2013	\$3.34
				2012	\$0.04
				2011	\$0.28
				2010	\$6.27
				2009	\$4.06
				2008	\$4.42
				2007	\$4.56
				2006	\$1.11
				Fund Total:	\$10,497.90

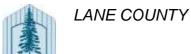


From 06-16-2022 To 06-30-2022

Totals by Year: 2021 \$6,789.66 2020 \$1,750.27 2019 \$781.21 2018 \$890.50 2017 \$136.79 2016 \$89.78 2015 \$0.16 2014 \$6.85 2013 \$8.84 2012 \$0.10 2011 \$0.65 2010 \$13.76 2009 \$8.51 2008 \$8.90 2007 \$8.88 2006 \$2.11 \$0.65 \$0.00 \$2.11 \$0.65 \$0.00 \$0.	District	Fund	Account	Description	Year	Period Revenue
2020 \$1,750.27 2019 \$781.21 2018 \$890.50 2017 \$136.79 2016 \$89.78 2015 \$0.16 2014 \$6.85 2013 \$8.84 2012 \$0.10 2011 \$0.65 2010 \$13.76 2009 \$8.51 2008 \$8.90 2007 \$8.88				District	Total:	\$10,497.90
2019 \$781.21 2018 \$890.50 2017 \$136.79 2016 \$89.78 2015 \$0.16 2014 \$6.85 2013 \$8.84 2012 \$0.10 2011 \$0.65 2010 \$13.76 2009 \$8.51 2008 \$8.90 2007 \$8.88				Totals by Year:	2021	\$6,789.66
2018 \$890.50 2017 \$136.79 2016 \$89.78 2015 \$0.16 2014 \$6.85 2013 \$8.84 2012 \$0.10 2011 \$0.65 2010 \$13.76 2009 \$8.51 2008 \$8.90 2007 \$8.88					2020	\$1,750.27
2017 \$136.79 2016 \$89.78 2015 \$0.16 2014 \$6.85 2013 \$8.84 2012 \$0.10 2011 \$0.65 2010 \$13.76 2009 \$8.51 2008 \$8.90 2007 \$8.88					2019	\$781.21
2016 \$89.78 2015 \$0.16 2014 \$6.85 2013 \$8.84 2012 \$0.10 2011 \$0.65 2010 \$13.76 2009 \$8.51 2008 \$8.90 2007 \$8.88					2018	\$890.50
2015 \$0.16 2014 \$6.85 2013 \$8.84 2012 \$0.10 2011 \$0.65 2010 \$13.76 2009 \$8.51 2008 \$8.90 2007 \$8.88					2017	\$136.79
2014 \$6.85 2013 \$8.84 2012 \$0.10 2011 \$0.65 2010 \$13.76 2009 \$8.51 2008 \$8.90 2007 \$8.88					2016	\$89.78
2013 \$8.84 2012 \$0.10 2011 \$0.65 2010 \$13.76 2009 \$8.51 2008 \$8.90 2007 \$8.88					2015	\$0.16
2012 \$0.10 2011 \$0.65 2010 \$13.76 2009 \$8.51 2008 \$8.90 2007 \$8.88					2014	\$6.85
2011 \$0.65 2010 \$13.76 2009 \$8.51 2008 \$8.90 2007 \$8.88					2013	\$8.84
2010 \$13.76 2009 \$8.51 2008 \$8.90 2007 \$8.88					2012	\$0.10
2009 \$8.51 2008 \$8.90 2007 \$8.88					2011	\$0.65
2009 \$8.51 2008 \$8.90 2007 \$8.88					2010	\$13.76
2008 \$8.90 2007 \$8.88					2009	
2007 \$8.88					2008	
					2007	
					2006	

\$0.93

1999



District I	Fund	Account	Description	Year	Period Revenue
CITY OF C	CRESW	/ELL			
;	50-501	CITY OF CRESWELL			
		50-5015-27101	Revenue	2021	\$1,405.00
				2020	\$341.40
				2019	\$144.45
				2018	\$153.49
				2017	\$20.96
				2016	\$12.57
				2015	\$0.02
				2014	\$0.92
				2013	\$1.16
				2012	\$0.01
				2011	\$0.07
				2010	\$1.50
				2009	\$0.88
				2008	\$0.87
				2007	\$0.80
				2006	\$0.18
				1999	\$0.12
		50-5015-27102	Interest Revenue	2021	\$33.57
				2020	\$34.24
				2019	\$25.83
				2018	\$38.63
				2017	\$8.11
				2016	\$6.35
				2015	\$0.02
				2014	\$0.52
				2013	\$0.70
				2012	\$0.01
				2011	\$0.06
				2010	\$1.25
				2009	\$0.80
				2008	\$0.85
				2007	\$0.85
				2006	\$0.20
				Fund Total:	\$2,236.39



District Fund Description Year **Period Revenue** Account **District Total:** \$2,236.39 Totals by Year: 2021 \$1,438.57 2020 \$375.64 2019 \$170.28 2018 \$192.12 2017 \$29.07 2016 \$18.92 2015 \$0.04 2014 \$1.44 2013 \$1.86 2012 \$0.02 2011 \$0.13 2010 \$2.75 2009 \$1.68 2008 \$1.72 2007 \$1.65

\$0.38

\$0.12

2006

1999



District Fund Account Description Year **Period Revenue CITY OF EUGENE** 50-5030 **CITY OF EUGENE** 50-5030-27101 Revenue 2021 \$170,862.80 2020 \$41,411.99 2019 \$17,278.23 2018 \$18,712.77 2017 \$2,533.21 2016 \$1,527.23 2015 \$2.90 2014 \$110.41 2013 \$139.10 2012 \$1.57 2011 \$9.07 2010 \$189.87 2009 \$117.13 2008 \$106.71 2007 \$105.49 2006 \$27.53 1999 \$23.65 50-5030-27102 Interest Revenue 2021 \$4,085.27 2020 \$4.152.45 2019 \$3,087.41 2018 \$4,712.25 2017 \$980.17 2016 \$771.45 2015 \$1.30 2014 \$61.21 2013 \$84.30 2012 \$1.01 2011 \$6.88 2010 \$158.88 2009 \$106.53 2008 \$106.20 2007 \$111.43 2006 \$30.62

From 06-16-2022 To 06-30-2022

\$271,617.02

Fund Total:

LANE COUNTY

Fund Revenue Distribution For Period From 06-16-2022 To 06-30-2022

District Fund **Period Revenue** Account Description Year **District Total:** \$271,617.02 Totals by Year: 2021 \$174,948.07 2020 \$45,564.44 2019 \$20,365.64 2018 \$23,425.02 2017 \$3,513.38 2016 \$2,298.68 2015 \$4.20 2014 \$171.62 2013 \$223.40 2012 \$2.58 2011 \$15.95 2010 \$348.75 2009 \$223.66 2008 \$212.91 2007 \$216.92

2006

1999

\$58.15

\$23.65



District Fund	Account	Description	Year	Period Revenue
CITY OF FLORE	ENCE			
50-503				
	50-5035-27101	Revenue	2021	\$3,785.56
			2020	\$919.71
			2019	\$385.83
			2018	\$414.36
			2017	\$57.99
			2016	\$35.12
			2015	\$0.06
			2014	\$2.76
			2013	\$3.64
			2012	\$0.03
			2011	\$0.22
			2010	\$4.90
			2009	\$2.93
			2008	\$2.94
			2007	\$2.81
			2006	\$0.67
			1999	\$0.75
	50-5035-27102	Interest Revenue	2021	\$90.48
			2020	\$92.24
			2019	\$68.95
			2018	\$104.33
			2017	\$22.43
			2016	\$17.74
			2015	\$0.04
			2014	\$1.53
			2013	\$2.21
			2012	\$0.02
			2011	\$0.16
			2010	\$4.10
			2009	\$2.67
			2008	\$2.89
			2007	\$2.97
			2006	\$0.75
			Fund Total:	\$6,033.79

LANE COUNTY

Fund Revenue Distribution For Period From 06-16-2022 To 06-30-2022

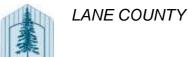
District Fund Description Year **Period Revenue** Account **District Total:** \$6,033.79 Totals by Year: 2021 \$3,876.04 2020 \$1,011.95 2019 \$454.78 2018 \$518.69 2017 \$80.42 2016 \$52.86 2015 \$0.10 2014 \$4.29 2013 \$5.85 2012 \$0.05 2011 \$0.38 2010 \$9.00 2009 \$5.60 2008 \$5.83 2007 \$5.78

2006

1999

\$1.42

\$0.75



District Fu	und Account	Description	Year	Period Revenue
CITY OF JU	NCTION CITY			
50	0-5040 CITY OF JUNCTIO	ON CITY		
	50-5040-27101	Revenue	2021	\$3,938.62
			2020	\$917.71
			2019	\$388.84
			2018	\$404.72
			2017	\$54.66
			2016	\$32.61
			2015	\$0.06
			2014	\$2.36
			2013	\$2.93
			2012	\$0.03
			2011	\$0.19
			2010	\$3.79
			2009	\$2.23
			2008	\$2.23
			2007	\$1.98
			2006	\$0.47
			1999	\$0.46
	50-5040-27102	Interest Revenue	2021	\$94.14
			2020	\$92.03
			2019	\$69.50
			2018	\$101.92
			2017	\$21.15
			2016	\$16.47
			2015	\$0.02
			2014	\$1.32
			2013	\$1.78
			2012	\$0.02
			2011	\$0.14
			2010	\$3.17
			2009	\$2.03
			2008	\$2.14
			2007	\$2.10
			2006	\$0.52
			Fund Total:	\$6,162.34

LANE COUNTY

Fund Revenue Distribution For Period From 06-16-2022 To 06-30-2022

District Fund Description Year **Period Revenue** Account **District Total:** \$6,162.34 Totals by Year: 2021 \$4,032.76 2020 \$1,009.74 2019 \$458.34 2018 \$506.64 2017 \$75.81 2016 \$49.08 2015 \$0.08 2014 \$3.68 2013 \$4.71 2012 \$0.05 2011 \$0.33 2010 \$6.96 2009 \$4.26 2008 \$4.37 2007 \$4.08

\$0.99

\$0.46

2006

1999





CITY OF L		Account	Description	Year	Period Revenue
	LOWELI				
	50-5045	CITY OF LOWELL			
		50-5045-27101	Revenue	2021	\$229.40
				2020	\$48.30
				2019	\$20.43
				2018	\$21.87
				2017	\$3.06
				2016	\$1.85
				2014	\$0.13
				2013	\$0.17
				2011	\$0.01
				2010 2009	\$0.22 \$0.13
				2009	\$0.13 \$0.13
				2006	\$0.13 \$0.12
				2007	\$0.03
				1999	\$0.03
		50-5045-27102	Interest Revenue	2021	\$5.49
		00 00 10 21 102		2020	\$4.85
				2019	\$3.66
				2018	\$5.53
				2017	\$1.18
				2016	\$0.95
				2014	\$0.07
				2013	\$0.11
				2011	\$0.01
				2010	\$0.19
				2009	\$0.11
				2008	\$0.12
				2007	\$0.13
				2006	\$0.03
				Fund Total:	\$348.31
				District Total:	\$348.31
				Totals by Year: 2021	\$234.89
				2020	\$53.15
				2019	\$24.09
				2018	\$27.40
				2017	\$4.24
				2016	\$2.80
				2014	\$0.20
				2013	\$0.28
				2011	\$0.02
				2010	\$0.41
				2009	\$0.24
				2008	\$0.25
				2007	\$0.25
				2006	\$0.06
				1999	\$0.03



District	Fund	Account	Description	Year	Period Revenue
CITY OF (OAKRIE	OGE			
	50-5050	CITY OF OAKRIDGE			
		50-5050-27101	Revenue	2021	\$1,478.83
				2020	\$355.61
				2019	\$150.36
				2018	\$159.65
				2017	\$22.25
				2016	\$13.39
				2015	\$0.02
				2014	\$1.06
				2013	\$1.34
				2012	\$0.01
				2011	\$0.09
				2010	\$1.86
				2009	\$1.12
				2008	\$1.11
				2007	\$1.04
				2006	\$0.25
				1999	\$0.28
		50-5050-27102	Interest Revenue	2021	\$35.35
				2020	\$35.66
				2019	\$26.86
				2018	\$40.20
				2017	\$8.62
				2016	\$6.76
				2015	\$0.02
				2014	\$0.60
				2013	\$0.82
				2012	\$0.01
				2011	\$0.07
				2010	\$1.56
				2009	\$1.02
				2008	\$1.08
				2007	\$1.10
				2006	\$0.28
				Fund Total:	\$2,348.28

LANE COUNTY

Fund Revenue Distribution For Period From 06-16-2022 To 06-30-2022

District Fund Description Year **Period Revenue** Account **District Total:** \$2,348.28 Totals by Year: 2021 \$1,514.18 2020 \$391.27 2019 \$177.22 2018 \$199.85 2017 \$30.87 2016 \$20.15 2015 \$0.04 2014 \$1.66 2013 \$2.16 2012 \$0.02 2011 \$0.16 2010 \$3.42 2009 \$2.14 2008 \$2.19 2007 \$2.14

2006

1999

\$0.53

\$0.28



District Fund	Account	Description	Year	Period Revenue
CITY OF SPRIN	GFIELD			
50-50	55 CITY OF SPRINGFIELD			
	50-5055-27101	Revenue	2021	\$45,520.49
			2020	\$11,035.77
			2019	\$4,731.94
			2018	\$4,770.19
			2017	\$652.77
			2016	\$400.47
			2015	\$0.74
			2014	\$31.47
			2013	\$39.00
			2012	\$0.40
			2011	\$2.52
			2010	\$51.19
			2009	\$31.28
			2008	\$31.08
			2007	\$26.15
			2006	\$6.05
			1999	\$5.13
	50-5055-27102	Interest Revenue	2021	\$1,088.36
			2020	\$1,106.59
			2019	\$845.54
			2018	\$1,201.22
			2017	\$252.58
			2016	\$202.28
			2015	\$0.34
			2014	\$17.45
			2013	\$23.66
			2012	\$0.28
			2011	\$1.93
			2010	\$42.83
			2009	\$28.47
			2008	\$29.40
			2007	\$27.63
			2006	\$6.73
			Fund Total:	\$72,211.93

LANE COUNTY

Fund Revenue Distribution For Period From 06-16-2022 To 06-30-2022

District	Fund	Account	Description	Year	Period Revenue
				District Total:	\$72,211.93
				Totals by Year: 2021	\$46,608.85
				2020	\$12,142.36
				2019	\$5,577.48
				2018	\$5,971.41
				2017	\$905.35
				2016	\$602.75
				2015	\$1.08
				2014	\$48.92
				2013	\$62.66
				2012	\$0.68
				2011	\$4.45
				2010	\$94.02
				2009	\$59.75
				2008	\$60.48
				2007	\$53.78

2006

1999

\$12.78

\$5.13



District	Fund	Account	Description	Year	Period Revenue
CITY OF	VENET	4			
	50-5060	CITY OF VENETA			
		50-5060-27101	Revenue	2021	\$2,296.43
				2020	\$542.31
				2019	\$226.43
				2018	\$243.24
				2017	\$34.32
				2016	\$20.21
				2015	\$0.04
				2014	\$1.48
				2013	\$1.83
				2012	\$0.02
				2011	\$0.12
				2010	\$2.55
				2009	\$1.43
				2008	\$1.41
				2007	\$1.30
				2006	\$0.29
				1999	\$0.22
		50-5060-27102	Interest Revenue	2021	\$54.90
				2020	\$54.37
				2019	\$40.45
				2018	\$61.26
				2017	\$13.28
				2016	\$10.19
				2015	\$0.02
				2014	\$0.82
				2013	\$1.11
				2012	\$0.01
				2011	\$0.10
				2010	\$2.13
				2009	\$1.30
				2008	\$1.37
				2007	\$1.38
				2006	\$0.32
				Fund Total:	\$3,616.64



District Fund Description Year **Period Revenue** Account **District Total:** \$3,616.64 Totals by Year: 2021 \$2,351.33 2020 \$596.68 2019 \$266.88 2018 \$304.50 2017 \$47.60 2016 \$30.40 2015 \$0.06 2014 \$2.30 2013 \$2.94 2012 \$0.03 2011 \$0.22 2010 \$4.68

2009

2008

2007

2006

1999

\$2.73

\$2.78

\$2.68

\$0.61

\$0.22





CITY OF		Account	Description	Year	Period Revenue
	WESTFI	R			
	50-5065	CITY OF WESTFIR			
		50-5065-27101	Revenue	2021	\$176.12
				2020	\$42.77
				2019	\$18.08
				2018	\$19.33
				2017	\$2.73
				2016	\$1.72
				2014	\$0.12
				2013	\$0.14
				2011	\$0.01
				2010	\$0.20 \$0.12
				2009 2008	\$0.12 \$0.12
				2007	\$0.12 \$0.11
				2007	\$0.03
				1999	\$0.03
		50-5065-27102	Interest Revenue	2021	\$4.24
		00 0000 2. 102	mereet revende	2020	\$4.29
				2019	\$3.25
				2018	\$4.87
				2017	\$1.06
				2016	\$0.87
				2014	\$0.07
				2013	\$0.10
				2011	\$0.01
				2010	\$0.17
				2009	\$0.11
				2008	\$0.12
				2007	\$0.12
				2006	\$0.03
				Fund Total:	\$280.94
				District Total:	\$280.94
				Totals by Year: 2021	\$180.36
				2020	\$47.06
				2019	\$21.33
				2018	\$24.20
				2017	\$3.79
				2016	\$2.59
				2014	\$0.19
				2013	\$0.24
				2011	\$0.02
				2010	\$0.37
				2009	\$0.23
				2008	\$0.24
				2007	\$0.23
				2006	\$0.06
				1999	\$0.03





District F	Fund Account	Description	Year	Period Revenue
BAILEY SE	PENCER RURAL FIRE PROTECTION D	DIS		
6	60-6004 BAILEY SPENCER RFPD			
	60-6004-27101	Revenue	2021	\$191.82
			2020	\$46.40
			2019	\$19.63
			2018	\$21.19
			2017	\$2.93
			2016	\$1.73
			2014	\$0.12
			2013	\$0.16 \$0.01
			2011 2010	\$0.01 \$0.20
			2009	\$0.20 \$0.12
			2009	\$0.12
			2007	\$0.12
			2006	\$0.03
			1999	\$0.03
	60-6004-27102	Interest Revenue	2021	\$4.58
			2020	\$4.65
			2019	\$3.51
			2018	\$5.36
			2017	\$1.12
			2016	\$0.87
			2014	\$0.07
			2013	\$0.10
			2011	\$0.01
			2010	\$0.17
			2009	\$0.11
			2008	\$0.12 \$0.12
			2007 2006	\$0.03
			_	
			Fund Total:	\$305.43
			District Total:	\$305.43
			Totals by Year: 2021	\$196.40
			2020	\$51.05
			2019	\$23.14
			2018	\$26.55
			2017	\$4.05
			2016	\$2.60
			2014	\$0.19
			2013	\$0.26
			2011	\$0.02
			2010	\$0.37
			2009	\$0.23
			2008	\$0.24
			2007	\$0.24
			2006	\$0.06
			1999	\$0.03





District Fund Account	Description	Year	Period Revenue
COBURG RURAL FIRE PROTECTION DISTRICT			
60-6008 COBURG RFPD			
60-6008-27101	Revenue	2021	\$934.37
		2020	\$224.97
		2019	\$92.80
		2018	\$95.80
		2017	\$11.08
		2016	\$6.62
		2015	\$0.02
		2014	\$0.47
		2013	\$0.56
		2012	\$0.01
		2012	
			\$0.04
		2010	\$0.81
		2009	\$0.48
		2008	\$0.51
		2007	\$0.48
		2006	\$0.11
		1999	\$0.11
60-6008-27102	Interest Revenue	2021	\$22.34
		2020	\$22.56
		2019	\$16.56
		2018	\$24.12
		2017	\$4.28
		2016	\$3.34
		2014	\$0.25
		2013	\$0.34
		2011	\$0.03
		2010	\$0.68
		2009	\$0.44
		2008	\$0.50
		2007	\$0.51
		2006	\$0.13
		Fund Total:	\$1,465.32
62-6008 COBURG RFPD - BOND			
62-6008-27101	Revenue	2017	\$1.42
		2016	\$0.76
		2014	\$0.06
		2013	\$0.10
		2011	\$0.01
		2010	\$0.16
		2009	\$0.10
		2008	\$0.11
		2007	\$0.11
		2006	\$0.03
00.0005.57105	1	1999	\$0.01
62-6008-27102	Interest Revenue	2017	\$0.54
		2016	\$0.38
		2014	\$0.04
		2013	\$0.06
		2011	\$0.01
		2010	\$0.13
		2009	\$0.09
			43.00





From 06-16-2022 To 06-30-2022

District	Fund	Account	Description	Y	'ear	Period Revenue
		62-6008-27102	Interest Revenue	20	800	\$0.11
				20	.007	\$0.12
				20	006	\$0.03
				Fund To	otal:	\$4.38
				District To	otal:	\$1,469.70
				Totals by Year: 20	:021	\$956.71
				20	020	\$247.53
				20	019	\$109.36
				20	018	\$119.92
				20	017	\$17.32
				20	016	\$11.10
				20	:015	\$0.02
				20	014	\$0.82
				20	.013	\$1.06
				20	012	\$0.01
				20	011	\$0.09
				20	010	\$1.78
				20	:009	\$1.11
				20	800	\$1.23
				20	007	\$1.22
				20	:006	\$0.30

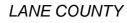
\$0.12

1999



LANE COUNTY

District Fund Account	Description	Year	Period Revenue
CRESWELL RURAL FIRE PROTECTION DISTRICT			
60-6012 CRESWELL RFPD			
60-6012-27101	Revenue	1999	\$0.12
		Fund Total:	\$0.12
		District Total:	\$0.12
		Totals by Year: 1999	\$0.12





District Fund Account	Description	Year	Period Revenue
DEXTER RURAL FIRE PROTECTION DIS	TRICT		
60-6020 DEXTER RFPD			
60-6020-27101	Revenue	2021	\$494.02
		2020	\$119.26
		2019	\$49.51
		2018	\$53.02
		2017	\$7.51
		2016	\$4.49
		2014	\$0.32
		2013 2011	\$0.41 \$0.03
		2010	\$0.69
		2010	\$0.41
		2009	\$0.42
		2007	\$0.40
		2006	\$0.07
		1999	\$0.06
60-6020-27102	Interest Revenue	2021	\$11.81
		2020	\$11.96
		2019	\$8.85
		2018	\$13.36
		2017	\$2.89
		2016	\$2.26
		2014	\$0.18
		2013	\$0.25
		2011	\$0.03
		2010	\$0.57
		2009	\$0.37
		2008	\$0.42
		2007	\$0.43
		2006	\$0.07
		Fund Total:	\$784.07
		District Total:	\$784.07
		Totals by Year: 2021	\$505.83
		2020	\$131.22
		2019	\$58.36
		2018	\$66.38
		2017	\$10.40
		2016	\$6.75
		2014	\$0.50
		2013	\$0.66
		2011	\$0.06
		2010	\$1.26
		2009	\$0.78
		2008	\$0.84
		2007	\$0.83
		2006	\$0.14
		1999	\$0.06





District	Fund	Account	Description	Year	Period Revenue
		FIRE PROTECTION DISTRICT 1			
	60-6028				
		60-6028-27101	Revenue	2021	\$524.14
				2020	\$129.02
				2019	\$53.76
				2018	\$58.07
				2017	\$8.00
				2016	\$4.82
				2014	\$0.33
				2013	\$0.39
				2011	\$0.02
				2010	\$0.41
				2009	\$0.27
				2008	\$0.28
				2007	\$0.33
				2006	\$0.08
				1999	\$0.08
		60-6028-27102	Interest Revenue	2021	\$12.55
				2020	\$12.94
				2019	\$9.60
				2018	\$14.63
				2017	\$3.10
				2016	\$2.43
				2014	\$0.19
				2013	\$0.24
				2011	\$0.02
				2010	\$0.34
				2009	\$0.25
				2008	\$0.29 \$0.35
				2007 2006	\$0.35 \$0.00
				_	\$0.09
				Fund Total:	\$837.02
				District Total:	\$837.02
				Totals by Year: 2021	\$536.69
				2020	\$141.96
				2019	\$63.36
				2018	\$72.70
				2017	\$11.10
				2016	\$7.25
				2014	\$0.52
				2013	\$0.63
				2011	\$0.04
				2010	\$0.75
				2009	\$0.52
				2008	\$0.57
				2007	\$0.68
				2007	\$0.08
				1999	\$0.08



District Fund	Account	Description	Year	Period Revenue
GOSHEN RURAL	FIRE PROTECTION DISTRICT			
60-6032	2 GOSHEN RFPD			
	60-6032-27101	Revenue	2021	\$737.30
			2020	\$178.18
			2019	\$94.00
			2018	\$101.14
			2017	\$14.16
			2016	\$8.62
			2015	\$0.02
			2014	\$0.63
			2013	\$0.79
			2012	\$0.01
			2011	\$0.04
			2010	\$0.80
			2009	\$0.48
			2008	\$0.49
			2007	\$0.48
			2006	\$0.11
			1999	\$0.11
	60-6032-27102	Interest Revenue	2021	\$17.62
			2020	\$17.88
			2019	\$16.79
			2018	\$25.47
			2017	\$5.49
			2016	\$4.36
			2014	\$0.34
			2013	\$0.48
			2012	\$0.01
			2011	\$0.03
			2010	\$0.67
			2009	\$0.44
			2008	\$0.48
			2007	\$0.51
			2006	\$0.12
			Fund Total:	\$1,228.05



LANE COUNTY

Fund Revenue Distribution For Period From 06-16-2022 To 06-30-2022

District Fund Account Description Year **Period Revenue**

Distric	t Total:	\$1,228.05
Totals by Year:	2021	\$754.92
	2020	\$196.06
	2019	\$110.79
	2018	\$126.61
	2017	\$19.65
	2016	\$12.98
	2015	\$0.02
	2014	\$0.97
	2013	\$1.27
	2012	\$0.02
	2011	\$0.07
	2010	\$1.47
	2009	\$0.92
	2008	\$0.97
	2007	\$0.99
	2006	\$0.23
	1999	\$0.11

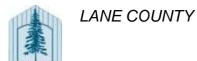




District	Fund	Account	Description		Year	Period Revenue
HAZELD		RAL FIRE PROTECTION DISTRICT				
	60-6034					
		60-6034-27101	Revenue		2021	\$220.19
					2020	\$52.99
					2019	\$21.99
					2018	\$23.74
					2017	\$3.33
					2016	\$2.00
					2014	\$0.09
					2013	\$0.18
					2011	\$0.01 \$0.05
					2010	\$0.25
					2009	\$0.14
					2008	\$0.15
					2007	\$0.14
		60 6024 27402	Interest Revenue		2006	\$0.03
		60-6034-27102	Interest Revenue		2021	\$5.25 \$5.30
					2020 2019	\$3.96
					2019	\$5.98
					2017	\$1.30
					2017	\$1.01
					2014	\$0.05
					2013	\$0.11
					2011	\$0.01
					2010	\$0.21
					2009	\$0.13
					2008	\$0.15
					2007	\$0.15
					2006	\$0.04
				Fund	H Total:	\$348.88
				Distric	t Total:	\$348.88
				Totals by Year:	2021	\$225.44
					2020	\$58.29
					2019	\$25.95
					2018	\$29.72
					2017	\$4.63
					2016	\$3.01
					2014	\$0.14
					2013	\$0.29
					2011	\$0.02
					2010	\$0.46
					2009	\$0.40
					2009	\$0.27
					2007	\$0.29
					2006	\$0.07



District Fur	nd Account	Description	Year	Period Revenue
JUNCTION C	ITY RURAL FIRE PROTECTION	DIST		
60-	6036 JUNCTION CITY RFPD			
	60-6036-27101	Revenue	2021	\$1,890.27
			2020	\$448.21
			2019	\$188.89
			2018	\$198.66
			2017	\$27.26
			2016	\$16.29
			2015	\$0.04
			2014	\$1.48
			2013	\$1.86
			2012	\$0.02
			2011	\$0.08
			2010	\$1.73
			2009	\$1.07
			2008	\$1.08
			2007	\$1.14
			2006	\$0.26
			1999	\$0.10
	60-6036-27102	Interest Revenue	2021	\$45.19
			2020	\$44.94
			2019	\$33.75
			2018	\$50.00
			2017	\$10.54
			2016	\$8.23
			2015	\$0.02
			2014	\$0.82
			2013	\$1.13
			2012	\$0.01
			2011	\$0.07
			2010	\$1.45
			2009	\$0.97
			2008	\$1.09
			2007	\$1.20
			2006	\$0.29
			Fund Total:	\$2,978.14



Fund Revenue Distribution For Period

From 06-16-2022 To 06-30-2022

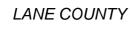
District	Fund	Account	Description	Year	Period Revenue
				District Tota	l: \$2,978.14
				Totals by Year: 2021	\$1,935.46
				2020	\$493.15
				2019	\$222.64
				2018	\$248.66
				2017	\$37.80
				2016	\$24.52
				2015	\$0.06
				2014	\$2.30
				2013	\$2.99
				2012	\$0.03
				2011	\$0.15
				2010	\$3.18
				2009	\$2.04
				2008	\$2.17
				2007	

2006

1999

\$0.55

\$0.10





LAKE CREEK RURAL FIRE PROTECTION DIST 60-6039 LAKE CREEK RFPD	Year	Period Revenue
60-6039 LAKE CREEK RFPD	2024	
	2004	
60-6039-27101 Revenue 2		0404.07
	2021	\$164.27
	2020 2019	\$39.23 \$16.53
	2019	\$17.66
	2017	\$2.53
	2016	\$1.55
	2014	\$0.11
	2013	\$0.14
	2011	\$0.01
	2010	\$0.19
	2009	\$0.11
	2008	\$0.11
	2007	\$0.11
2	2006	\$0.03
1	1999	\$0.03
60-6039-27102 Interest Revenue 2	2021	\$3.93
	2020	\$3.93
	2019	\$2.97
	2018	\$4.44
	2017	\$0.98
	2016	\$0.79
	2014	\$0.06
	2013	\$0.08
	2011	\$0.01
	2010	\$0.16
	2009 2008	\$0.10 \$0.12
	2008	\$0.12
	2007	\$0.03
Fund T	_	\$260.32
District T	Total:	\$260.32
Totals by Year: 2	2021	\$168.20
2	2020	\$43.16
2	2019	\$19.50
2	2018	\$22.10
	2017	\$3.51
	2016	\$2.34
	2014	\$0.17
	2013	\$0.22
	2011	\$0.02
	2010	\$0.35
	2009	\$0.21
	2008	\$0.23
	2007	\$0.22
	2006	\$0.06
	1999	\$0.03





District	Fund	Account	Description	Year	Period Revenue
LANE FI	RE AUTH	IORITY			
	60-6030	LANE COUNTY FIRE DISTRICT #1			
		60-6030-27101	Revenue	2016	\$33.42
				2015	\$0.06
				2014	\$2.45
				2013	\$3.04
				2012	\$0.03
				2011	\$0.20
				2010	\$4.03
				2009	\$2.40
				2008	\$2.43
				2007	\$2.31
				2006	\$0.55
				1999	\$0.52
		60-6030-27102	Interest Revenue	2016	\$16.89
				2015	\$0.02
				2014	\$1.37
				2013	\$1.85
				2012	\$0.02
				2011	\$0.15
				2010	\$3.38
				2009	\$2.18
				2008	\$2.39
				2007	\$2.44
				2006	\$0.61
	00 00 10	LANE FIRE AUTHORITY		Fund Total:	\$82.74
	60-6040	0-60-6040-27101	Revenue	2021	\$30,714.30
		00-0040-27 101	Revenue	2021	\$1,545.17
				2020	\$649.98
				2019	\$700.89
				2017	\$98.02
				2016	\$24.75
				2015	\$0.04
				2014	\$1.67
				2013	\$2.11
				2013	\$0.02
				2012	\$0.02
				2010	\$0.13 \$2.80
				2009	\$1.70
				2008	\$1.67
				2007	\$1.62
				2006	\$0.39
				1999	\$0.40
		60-6040-27102	Interest Revenue	2021	\$156.39
		00 0000 21 102		2020	\$154.92
				2019	\$116.16
				2018	\$176.50
				2017	\$37.92
				2016	\$12.50
				2015	40 m
				2015 2014	\$0.02 \$0.92



1000

Fund Revenue Distribution For Period From 06-16-2022 To 06-30-2022

District	Fund	Account	Description		Year	Period Revenue
		60-6040-27102	Interest Revenue		2012	\$0.02
					2011	\$0.10
					2010	\$2.34
					2009	\$1.55
					2008	\$1.66
					2007	\$1.72
					2006	\$0.43
				Fund	Total:	\$34,410.09
				District	Total:	\$34,492.83
				Totals by Year:	2021	\$30,870.69
					2020	\$1,700.09
					2019	\$766.14
					2018	\$877.39
					2017	\$135.94
					2016	\$87.56
					2015	\$0.14
					2014	\$6.41
					2013	\$8.28
					2012	\$0.09
					2011	\$0.58
					2010	\$12.55
					2009	\$7.83
					2008	\$8.15
					2007	\$8.09
					2006	\$1.98
				1		

\$0.92

1999





District Fund Account	Description	Year	Period Revenue
LORANE RURAL FIRE PROTECTION DISTRICT			
60-6042 LORANE RFPD			
60-6042-27101	Revenue	2021	\$145.34
		2020	\$35.15
		2019	\$14.77
		2018	\$16.22
		2017	\$2.26
		2016	\$1.54
		2014	\$0.12
		2013	\$0.14
		2011	\$0.01
		2010	\$0.21
		2009	\$0.12
		2008	\$0.18
		2007	\$0.17
		2006	\$0.04
		1999	\$0.04
60-6042-27102	Interest Revenue	2021	\$3.47
		2020	\$3.52
		2019	\$2.67
		2018	\$4.08
		2017	\$0.88
		2016	\$0.79
		2014	\$0.06
		2013	\$0.10
		2011	\$0.01
		2010	\$0.17
		2009	\$0.11
		2008	\$0.18
		2007	\$0.18
		2006	\$0.05
		Fund Total:	\$232.58
		District Total:	\$232.58
		Totals by Year: 2021	\$148.81
		2020	\$38.67
		2019	\$17.44
		2018	\$20.30
		2017	\$3.14
		2016	\$2.33
		2014	\$0.18
		2013	\$0.24
		2011	\$0.02
		2010	\$0.38
		2009	\$0.23
		2008	\$0.36
		2007	\$0.35
		2007	\$0.09
		1999	\$0.04



District	Fund	Account	Description	Year	Period Revenue
LOWEL	L RURAL	FIRE PROTECTION DISTRICT			
	60-6044	4 LOWELL RFPD			
		60-6044-27101	Revenue	2021	\$705.52
				2020	\$162.38
				2019	\$67.95
				2018	\$72.50
				2017	\$10.11
				2016	\$6.01
				2015	\$0.02
				2014	\$0.44
				2013	\$0.53
				2012	\$0.01
				2011	\$0.04
				2010	\$0.81
				2009	\$0.49
				2008	\$0.51
				2007	\$0.50
				2006	\$0.12
				1999	\$0.09
		60-6044-27102	Interest Revenue	2021	\$16.86
				2020	\$16.26
				2019	\$12.16
				2018	\$18.25
				2017	\$3.90
				2016	\$3.05
				2014	\$0.24
				2013	\$0.34
				2011	\$0.03
				2010	\$0.68
				2009	\$0.45
				2008	\$0.51
				2007	\$0.53
				2006	\$0.13
				Fund Total:	\$1,101.42



Fund Revenue Distribution For Period

From 06-16-2022 To 06-30-2022

District	Fund	Account	Description	Year	Period Revenue
				District Total:	\$1,101.42
				Totals by Year: 2021	\$722.38
				2020	\$178.64
				2019	\$80.11
				2018	\$90.75
				2017	\$14.01
				2016	\$9.06
				2015	\$0.02
				2014	\$0.68
				2013	\$0.87
				2012	\$0.01
				2011	\$0.07
				2010	\$1.49
				2009	\$0.94
				2008	\$1.02
				2007	\$1.03

2006

1999

\$0.25

\$0.09





District	Fund	Account	Description	Year	Period Revenue
		E DEPARTMENT	Description	i eai	T enou nevenue
WAPLE	60-6060				
	00-000	60-6060-27101	Revenue	2021	\$120.59
		60-6060-27101	Revenue	2020	\$120.59 \$29.45
				2019	\$12.52
				2018	\$13.75
				2017	\$2.84
				2016	\$1.74
				2014	\$0.12
				2013	\$0.15
				2011	\$0.01
				2010	\$0.22
				2009	\$0.13
				2008	\$0.13
				2007	\$0.13
				2006	\$0.02
				1999	\$0.02
		60-6060-27102	Interest Revenue	2021	\$2.88
				2020	\$2.95
				2019	\$2.23
				2018	\$3.45
				2017	\$1.11
				2016	\$0.87
				2014	\$0.07
				2013	\$0.10
				2011	\$0.01
				2010 2009	\$0.18 \$0.12
				2009	\$0.12
				2007	\$0.13
				2006	\$0.02
				Fund Total:	\$196.08
				District Total:	\$196.08
				Totals by Year: 2021	\$123.47
				2020	\$32.40
				2019	\$14.75
				2018	\$17.20
				2017	\$3.95
				2016	\$2.61
				2014	\$0.19
				2013	\$0.25
				2011	\$0.02
				2010	\$0.40
				2009	\$0.25
				2008	\$0.26
				2007	\$0.27
				2006	\$0.04
				1999	\$0.02



LANGE CONTRACTOR

District Fund	d Account	Description	Year	Period Revenue
MCKENZIE R	URAL FIRE PROTECTION DISTRI	ст		
60-6	072 MCKENZIE RFPD			
	60-6072-27101	Revenue	2021	\$1,975.37
			2020	\$524.37
			2019	\$204.41
			2018	\$220.84
			2017	\$30.77
			2016	\$18.59
			2015	\$0.04
			2014	\$1.37
			2013	\$1.71
			2012	\$0.02
			2011	\$0.11
			2010	\$2.25
			2009	\$1.49
			2008	\$1.52
			2007	\$1.47
			2006	\$0.35
			1999	\$0.24
	60-6072-27102	Interest Revenue	2021	\$47.22
			2020	\$52.58
			2019	\$36.52
			2018	\$55.61
			2017	\$11.90
			2016	\$9.38
			2015	\$0.02
			2014	\$0.76
			2013	\$1.03
			2012	\$0.01
			2011	\$0.09
			2010	\$1.89
			2009	\$1.36
			2008	\$1.50
			2007	\$1.55
			2006	\$0.39
			Fund Total:	\$3,206.73



District Fund Description Year **Period Revenue** Account **District Total:** \$3,206.73 Totals by Year: 2021 \$2,022.59 2020 \$576.95 2019 \$240.93 2018 \$276.45 2017 \$42.67 2016 \$27.97 2015 \$0.06 2014 \$2.13 2013 \$2.74

2012

2011

2010

2009

2008

2007

2006

1999

\$0.03

\$0.20

\$4.14

\$2.85

\$3.02

\$3.02

\$0.74

\$0.24



District	Fund	Account	Description	Year	Period Revenue
MOHAW	K VALLI	EY RURAL FIRE PROTECTION DIST	Г		
	60-604	MOHAWK VALLEY RFPD			
		60-6045-27101	Revenue	2021	\$1,092.32
				2020	\$263.37
				2019	\$110.73
				2018	\$118.32
				2017	\$13.56
				2016	\$8.10
				2015	\$0.02
				2014	\$0.59
				2013	\$0.72
				2012	\$0.01
				2011	\$0.05
				2010	\$0.95
				2009	\$0.56
				2008	\$0.72
				2007	\$0.69
				2006	\$0.17
				1999	\$0.19
		60-6045-27102	Interest Revenue	2021	\$26.10
				2020	\$26.43
				2019	\$19.77
				2018	\$29.82
				2017	\$5.25
				2016	\$4.09
				2014	\$0.32
				2013	\$0.45
				2012	\$0.01
				2011	\$0.04
				2010	\$0.80
				2009	\$0.51
				2008	\$0.71
				2007	\$0.73
				2006	\$0.19
				Fund Total:	\$1,726.29

LANE COUNTY

Fund Revenue Distribution For Period From 06-16-2022 To 06-30-2022

District Fund Description Year **Period Revenue** Account **District Total:** \$1,726.29 Totals by Year: 2021 \$1,118.42 2020 \$289.80 2019 \$130.50 2018 \$148.14 2017 \$18.81 2016 \$12.19 2015 \$0.02 2014 \$0.91 2013 \$1.17 2012 \$0.02 2011 \$0.09 2010 \$1.75 2009 \$1.07 2008 \$1.43 2007 \$1.42

2006

1999

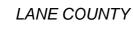
\$0.36

\$0.19





District	Fund	Account	Description		Year	Period Revenue
MONRO	E RURAI	FIRE PROTECTION DISTRICT 5J				
	60-6046					
		60-6046-27101	Revenue		2021	\$40.11
					2020	\$9.44
					2019	\$4.15
					2018	\$4.68
					2017	\$0.66
				:	2016	\$0.40
				:	2014	\$0.03
				:	2013	\$0.04
					2010	\$0.05
					2009	\$0.03
					2008	\$0.03
					2007	\$0.03
					2006	\$0.01
					1999	\$0.01
		60-6046-27102	Interest Revenue		2021	\$0.95
					2020	\$0.94
					2019	\$0.73
					2018	\$1.19
					2017	\$0.26
					2016	\$0.20
					2014	\$0.02
					2013	\$0.02
					2010	\$0.04
					2009 2008	\$0.03 \$0.03
					2008	\$0.03
					2007	\$0.03
						
				Fund '	_	\$64.12
				District 1	Total:	\$64.12
				Totals by Year:	2021	\$41.06
					2020	\$10.38
					2019	\$4.88
					2018	\$5.87
					2017	\$0.92
					2016	\$0.60
					2014	\$0.05
					2013	\$0.06
					2010	\$0.09
					2009	\$0.06
					2008	\$0.06
					2007	\$0.06
					2007	\$0.02
					1999	\$0.02 \$0.01
					1333	φυ.υ1





District	Fund	Account	Description	Year	Period Revenue
OREGO	N DEPT.	OF FORESTRY			
	55-000	O OREGON DEPT. OF FORESTRY			
		55-0000-27101	Revenue	2021	\$385.66
				2020	\$92.97
				2019	\$38.17
				2018	\$43.04
				2017	\$4.76
				2016	\$2.90
				2014	\$0.22
				2013	\$0.31
				2011	\$0.02
				2010	\$0.37
				2009	\$0.24
				2008	\$0.28
				2007	\$0.24
				2006	\$0.06
				1999	\$0.06
		55-0000-27102	Interest Revenue	2021	\$9.20
				2020	\$9.33
				2019	\$6.82
				2018	\$10.85
				2017	\$1.84
				2016	\$1.47
				2014	\$0.12
				2013	\$0.20
				2011	\$0.01
				2010	\$0.31
				2009	\$0.22
				2008	\$0.26
				2007	\$0.25
				2006	\$0.06
				Fund Total:	\$610.24
	55-000°	1 OREGON DEPT. OF FORESTRY			
		55-0001-27101	Revenue	2021	\$415.22
				2020	\$108.19
				2019	\$46.77
				2018	\$52.05
				2017	\$4.94
				2016	\$3.06
				2014	\$0.24
				2013	\$0.31
				2011	\$0.02
				2010	\$0.43
				2009	\$0.26
				2008	\$0.41
				2007	\$0.22
				2006	\$0.05
				1999	\$0.06
		55-0001-27102	Interest Revenue	2021	\$9.92
				2020	\$10.84
				2019	\$8.33
				2018 2017	\$13.11 \$1.91



District	Fund	Account	Description	Year	Period Revenue
		55-0001-27102	Interest Revenue	2016	\$1.54
				2014	\$0.13
				2013	\$0.20
				2011	\$0.02
				2010	\$0.36
				2009	\$0.24
				2008	\$0.34
				2007	\$0.23
				2006	\$0.06
				Fund Total:	\$679.46
	55-0002	OREGON DEPT. OF FORESTRY			
		55-0002-27101	Revenue	2021	\$659.51
				2020	\$152.57
				2019	\$65.01
				2018	\$62.89
				2017	\$9.87
				2016	\$5.87
				2015	\$0.02
				2014	\$0.45
				2013	\$0.56
				2012	\$0.01
				2011	\$0.03
				2010	\$0.70
				2009	\$0.45
				2008	\$0.50
				2007	\$0.43
				2006	\$0.43
				1999	\$0.11
		EE 0002 27102	Interest Revenue		\$15.75
		55-0002-27102	Interest Revenue	2021	
				2020	\$15.31
				2019	\$11.60
				2018	\$15.84
				2017	\$3.81
				2016	\$2.98
				2014	\$0.24
				2013	\$0.34
				2011	\$0.03
				2010	\$0.59
				2009	\$0.41
				2008	\$0.48
				2007	\$0.46
				2006	\$0.12
				Fund Total:	\$1,027.07
	55-0003		D		^ -
		55-0003-27101	Revenue	2021	\$790.92
				2020	\$196.89
				2019	\$84.69
				2018	\$83.39
				2017	\$12.15
				2016	\$7.54
				2015	\$0.02
				2014	\$0.56
				2013	\$0.70





Fund Revenue Distribution For Period

From 06-16-2022 To 06-30-2022

District Fund	Account	Description	Year	Period Revenue
	55-0003-27101	Revenue	2012	\$0.01
			2011	\$0.05
			2010	\$0.98
			2009	\$0.59
			2008	\$0.92
			2007	\$0.49
			2006	\$0.12
			1999	\$0.14
	55-0003-27102	Interest Revenue	2021	\$18.88
			2020	\$19.74
			2019	\$15.15
			2018	\$20.98
			2017	\$4.70
			2016	\$3.81
			2014	\$0.30
			2013	\$0.42
			2012	\$0.01
			2011	\$0.04
			2010	\$0.82
			2009	\$0.53
			2008	\$0.77
			2007 2006	\$0.5 ² \$0.13
			-	
			Fund Total:	\$1,266.95
			District Total:	\$3,583.72
			Totals by Year: 2021	\$2,305.06
			2020	\$605.84
			2019	\$276.54
			2018	\$302.15
			2017	\$43.98
			2016	\$29.17
			2015	\$0.04
			2014	\$2.26
			2013	\$3.04
			2012	\$0.03
			2011	\$0.22
			2010	\$4.56
			2009	\$2.94
			2008	\$3.96
			2007	\$2.83
			2006	\$0.71





District	Fund	Account	Description	Year	Period Revenue
PLEASA		RURAL FIRE PROTECTION DIST			
	60-6048				
		60-6048-27101	Revenue	2021	\$550.76
				2020	\$133.01
				2019	\$55.21
				2018	\$59.39
				2017	\$8.48
				2016	\$5.06
				2014	\$0.36 \$0.46
				2013	\$0.46 \$0.03
				2011	\$0.03
				2010	\$0.59
				2009	\$0.34 \$0.35
				2008 2007	\$0.33
				2007	\$0.08
				1999	\$0.08
		60-6048-27102	Interest Revenue	2021	\$13.18
		00 0040 27 102	interest revenue	2020	\$13.34
				2019	\$9.86
				2018	\$14.95
				2017	\$3.29
				2016	\$2.55
				2014	\$0.20
				2013	\$0.28
				2011	\$0.02
				2010	\$0.49
				2009	\$0.31
				2008	\$0.34
				2007	\$0.35
				2006	\$0.09
				Fund Total:	\$873.78
				District Total:	\$873.78
				Totals by Year: 2021	\$563.94
				2020	\$146.35
				2019	\$65.07
				2018	\$74.34
				2017	\$11.77
				2016	\$7.61
				2014	\$0.56
				2013	\$0.74
				2011	\$0.05
				2010	\$1.08
				2009	\$0.65
				2008	\$0.69
				2007	\$0.68
				2007	\$0.08



District Fund	Account	Description	Year	Period Revenue
SANTA CLARA	RURAL FIRE PROTECTION D	IST		
60-60	52 SANTA CLARA RFPD			
	60-6052-27101	Revenue	2021	\$1,428.66
			2020	\$348.50
			2019	\$146.87
			2018	\$158.63
			2017	\$22.20
			2016	\$13.45
			2015	\$0.02
			2014	\$0.70
			2013	\$1.38
			2012	\$0.01
			2011	\$0.09
			2010	\$1.83
			2009	\$1.08
			2008	\$0.70
			2007	\$0.68
			2006	\$0.17
			1999	\$0.19
	60-6052-27102	Interest Revenue	2021	\$34.16
			2020	\$34.94
			2019	\$26.26
			2018	\$39.92
			2017	\$8.59
			2016	\$6.78
			2015	\$0.02
			2014	\$0.38
			2013	\$0.84
			2012	\$0.01
			2011	\$0.07
			2010	\$1.53
			2009	\$0.98
			2008	\$0.69
			2007	\$0.72
			2006	\$0.19
			Fund Total:	\$2,281.24

LANE COUNTY

Fund Revenue Distribution For Period From 06-16-2022 To 06-30-2022

District Fund Description Year **Period Revenue** Account **District Total:** \$2,281.24 Totals by Year: 2021 \$1,462.82 2020 \$383.44 2019 \$173.13 2018 \$198.55 2017 \$30.79 2016 \$20.23 2015 \$0.04 2014 \$1.08 2013 \$2.22 2012 \$0.02 2011 \$0.16 2010 \$3.36 2009 \$2.06 2008 \$1.39 2007 \$1.40

2006

1999

\$0.36

\$0.19



District	Fund	Account	Description	Year	Period Revenue
SIUSLA	W VALLE	EY FIRE & RESCUE			
	60-605	SIUSLAW VALLEY FIRE & RESCUE			
		60-6056-27101	Revenue	2021	\$3,688.39
				2020	\$885.37
				2019	\$371.46
				2018	\$294.23
				2017	\$40.70
				2016	\$24.61
				2015	\$0.04
				2014	\$1.82
				2013	\$1.89
				2012	\$0.02
				2011	\$0.11
				2010	\$1.92
				2009	\$1.14
				2008	\$1.19
				2007	\$1.13
				2006	\$0.27
				1999	\$0.26
		60-6056-27102	Interest Revenue	2021	\$88.19
				2020	\$88.79
				2019	\$66.38
				2018	\$74.10
				2017	\$15.75
				2016	\$12.43
				2015	\$0.02
				2014	\$1.01
				2013	\$1.16
				2012	\$0.01
				2011	\$0.09
				2010	\$1.61
				2009	\$1.04
				2008	\$1.17
				2007	\$1.19
				2006	\$0.30
				Fund Total:	\$5,667.79



LANE COUNTY

Fund Revenue Distribution For Period From 06-16-2022 To 06-30-2022

District Fund Account Description Year Period Revenue

Distric	t Total:	\$5,667.79
Totals by Year:	2021	\$3,776.58
	2020	\$974.16
	2019	\$437.84
	2018	\$368.33
	2017	\$56.45
	2016	\$37.04
	2015	\$0.06
	2014	\$2.83
	2013	\$3.05
	2012	\$0.03
	2011	\$0.20
	2010	\$3.53
	2009	\$2.18
	2008	\$2.36
	2007	\$2.32
	2006	\$0.57
	1999	\$0.26



District	Fund	Account	Description	Year	Period Revenue
SOUTH	LANE CO	OUNTY FIRE & RESCUE			
	60-606	SOUTH LANE COUNTY F	RE & RESCUE		
		60-6065-27101	Revenue	2021	\$4,200.83
				2020	\$1,194.63
				2019	\$498.97
				2018	\$542.55
				2017	\$75.88
				2016	\$45.57
				2015	\$0.06
				2014	\$2.72
				2013	\$3.42
				2012	\$0.02
				2011	\$0.16
				2010	\$3.18
				2009	\$1.90
				2008	\$1.91
				2007	\$1.82
				2006	\$0.43
		60-6065-27102	Interest Revenue	2021	\$100.44
				2020	\$119.78
				2019	\$89.18
				2018	\$136.62
				2017	\$29.36
				2016	\$23.02
				2015	\$0.04
				2014	\$1.51
				2013	\$2.06
				2012	\$0.02
				2011	\$0.12
				2010	\$2.66
				2009	\$1.73
				2008	\$1.89
				2007	\$1.93
				2006	\$0.48
				Fund Total:	\$7,084.89



LANE COUNTY

Fund Revenue Distribution For Period From 06-16-2022 To 06-30-2022

District Fund Description Year **Period Revenue** Account **District Total:** \$7,084.89 Totals by Year: 2021 \$4,301.27 2020 \$1,314.41 2019 \$588.15 2018 \$679.17 2017 \$105.24 2016 \$68.59 2015 \$0.10 2014 \$4.23 2013 \$5.48

2012

2011

2010

2009

2008

2007

2006

\$0.04

\$0.28

\$5.84

\$3.63

\$3.80


\$3.75

\$0.91

LA LA

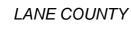
LANE COUNTY

District Fund	d Account	Description	Year	Period Revenue
SOUTHERN L	ANE COUNTY FIRE PROTECTION DIS			
60-60	064 SOUTHERN LANE COUNTY FIRE PR	OTECTION DISTRICT		
	60-6064-27101	Revenue	1999	\$0.16
			Fund Total:	\$0.16
			District Total:	\$0.16
			Totals by Year: 1999	\$0.16





District F	Fund	Account	Description	Year	Period Revenue
SWISSHO	ME DE	ADWOOD RURAL FIRE PROTECTION			
ϵ	60-6068	SWISSHOME DEADWOOD RFPD			
		60-6068-27101	Revenue	2021	\$104.13
				2020	\$25.22
				2019	\$10.63
				2018	\$8.93
				2017	\$1.26
				2016	\$0.76
				2014	\$0.06
				2013	\$0.08
				2010	\$0.10
				2009	\$0.06
				2008	\$0.06
				2007	\$0.06
				2006	\$0.01
		60 6060 07400	Internat Devenue	1999	\$0.02
		60-6068-27102	Interest Revenue	2021	\$2.47
				2020	\$2.54
				2019 2018	\$1.90 \$2.26
				2017	\$2.26 \$0.49
				2017	\$0.49 \$0.38
				2014	\$0.03
				2014	\$0.04
				2010	\$0.08
				2009	\$0.05
				2008	\$0.06
				2007	\$0.06
				2006	\$0.02
				Fund Total:	\$161.76
				District Total:	\$161.76
				Totals by Year: 2021	\$106.60
				2020	\$27.76
				2019	\$12.53
				2018	\$11.19
				2017	\$1.75
				2016	\$1.14
				2014	\$0.09
				2013	\$0.12
				2010	\$0.18
				2009	\$0.11
				2009	\$0.11
				2007	\$0.12
				2006	\$0.03
				1999	\$0.02





District	Fund	Account	Description		Year	Period Revenue
UPPER	MCKENZ	IE RURAL FIRE PROTECTION DIS				
	60-6075	UPPER MCKENZIE RFPD				
		60-6075-27101	Revenue		2021	\$286.27
					2020	\$81.04
					2019	\$33.11
					2018	\$35.53
					2017	\$5.07
					2016	\$3.08
					2014	\$0.22
					2013	\$0.28
					2011	\$0.0
					2010	\$0.23
					2009	\$0.13
					2008	\$0.13
					2007	\$0.13
					2006	\$0.02
					1999	\$0.03
		60-6075-27102	Interest Revenue		2021	\$6.83
					2020	\$8.12
					2019	\$5.9
					2018	\$8.94
					2017	\$1.9
					2016	\$1.50
					2014	\$0.12
					2013	\$0.17
					2011	\$0.0
					2010	\$0.19
					2009	\$0.12
					2008	\$0.13
					2007 2006	\$0.14
					_	\$0.02
				Fund	Total:	\$479.49
				District	Total:	\$479.49
				Totals by Year:	2021	\$293.10
					2020	\$89.16
					2019	\$39.02
					2018	\$44.47
					2017	\$7.02
					2016	\$4.64
					2014	\$0.3
					2013	\$0.4
					2011	\$0.02
					2010	\$0.42
					2009	\$0.4
					2009	\$0.2 \$0.2
					2007	\$0.27
					2006	\$0.04
					1999	\$0.0



District	Fund	Account	Description	Year	Period Revenue
WILLAK	ENZIE R	URAL FIRE PROTECTION DIST			
	60-6080) WILLAKENZIE RFPD			
		60-6080-27101	Revenue	2021	\$761.13
				2020	\$190.28
				2019	\$80.04
				2018	\$86.40
				2017	\$12.07
				2016	\$7.28
				2015	\$0.02
				2014	\$0.56
				2013	\$0.70
				2012	\$0.01
				2011	\$0.05
				2010	\$0.96
				2009	\$0.58
				2008	\$0.58
				2007	\$0.56
				2006	\$0.14
				1999	\$0.10
		60-6080-27102	Interest Revenue	2021	\$18.20
				2020	\$19.07
				2019	\$14.32
				2018	\$21.74
				2017	\$4.68
				2016	\$3.68
				2014	\$0.30
				2013	\$0.44
				2012	\$0.01
				2011	\$0.04
				2010	\$0.81
				2009	\$0.52
				2008	\$0.58
				2007	\$0.60
				2006	\$0.15
				Fund Total:	\$1,226.60



District Fund Description Year **Period Revenue** Account **District Total:** \$1,226.60 Totals by Year: 2021 \$779.33 2020 \$209.35 2019 \$94.36 2018 \$108.14 2017 \$16.75 2016 \$10.96 2015 \$0.02 2014 \$0.86 2013 \$1.14 2012 \$0.02 2011 \$0.09 2010 \$1.77 2009 \$1.10 2008 \$1.16 2007 \$1.16

\$0.29

\$0.10

2006

1999





District Fur	nd Account	Description	Year	Period Revenue
ZUMWALT R	URAL FIRE PROTECTION DISTRIC	т		
60-	6084 ZUMWALT RFPD			
	60-6084-27101	Revenue	2021	\$437.07
			2020	\$103.93
			2019	\$43.91
			2018	\$48.50
			2017	\$6.72
			2016	\$4.18
			2014	\$0.28
			2013	\$0.36
			2011	\$0.02
			2010	\$0.46
			2009	\$0.28
			2008	\$0.29
			2007 2006	\$0.28 \$0.07
			1999	\$0.07 \$0.06
	60-6084-27102	Interest Revenue	2021	\$10.44
	00-0084-27 102	interest Nevertue	2020	\$10.44
			2019	\$7.84
			2018	\$12.21
			2017	\$2.59
			2016	\$2.11
			2014	\$0.16
			2013	\$0.22
			2011	\$0.02
			2010	\$0.39
			2009	\$0.25
			2008	\$0.29
			2007	\$0.30
			2006	\$0.08
			Fund Total:	\$693.73
			District Total:	\$693.73
			Totals by Year: 2021	\$447.51
			2020	\$114.35
			2019	\$51.75
			2018	\$60.71
			2017	\$9.31
			2016	\$6.29
			2014	\$0.44
			2013	\$0.58
			2011	\$0.04
			2010	\$0.85
			2009	\$0.53
			2009	\$0.58
				\$0.58 \$0.58
				\$0.15 \$0.06
			2008 2007 2006 1999	



District	Fund	Account	Description	Year	Period Revenue
FERN R	IDGE LIB	RARY DISTRICT			
	69-6925	FERN RIDGE LIBRARY DISTRICT			
		69-6925-27101	Revenue	2021	\$957.68
				2020	\$229.10
				2019	\$95.58
				2018	\$102.41
				2017	\$14.33
				2016	\$7.36
				2015	\$0.02
				2014	\$0.53
				2013	\$0.63
				2012	\$0.01
				2011	\$0.04
				2010	\$0.89
				2009	\$0.53
				2008	\$0.54
				2007	\$0.51
				2006	\$0.12
				1999	\$0.10
		69-6925-27102	Interest Revenue	2021	\$22.90
				2020	\$22.97
				2019	\$17.09
				2018	\$25.78
				2017	\$5.55
				2016	\$3.72
				2014	\$0.28
				2013	\$0.38
				2011	\$0.03
				2010	\$0.75
				2009	\$0.48
				2008	\$0.53
				2007	\$0.54
				2006	\$0.13
				Fund Total:	\$1,511.51



Fund Revenue Distribution For Period

From 06-16-2022 To 06-30-2022

District	Fund	Account	Description	Year	Period Revenue
			District	Total:	\$1,511.51
			Totals by Year:	2021	\$980.58
				2020	\$252.07
				2019	\$112.67
				2018	\$128.19
				2017	\$19.88
				2016	\$11.08
				2015	\$0.02
				2014	\$0.81
				2013	\$1.01
				2012	\$0.01
				2011	\$0.07
				2010	\$1.64
				2009	\$1.01
				2008	\$1.07
				2007	\$1.05

2006

1999

\$0.25





District		Account	Description	Ye	ear	Period Revenue
		DISTRICT	-			
	69-6950					
		69-6950-27101	Revenue	20	021	\$584.80
					020	\$141.56
					019	\$59.57
				20	018	\$63.82
				20	017	\$8.76
					016	\$5.27
					014	\$0.37
					013	\$0.48
					012	\$0.01
					011	\$0.03
					010	\$0.63
					009	\$0.36
					800	\$0.37
					007	\$0.34
		00 0050 07400	Interest Devenue		006	\$0.08
		69-6950-27102	Interest Revenue		021	\$14.00 \$14.10
					020 019	\$14.18 \$10.65
					018	\$16.07
					017	\$3.40
					016	\$2.66
					014	\$0.21
					013	\$0.29
					011	\$0.02
					010	\$0.53
					009	\$0.33
				20	800	\$0.36
				20	007	\$0.36
				20	006	\$0.09
				Fund To	otal:	\$929.60
				District To	otal:	\$929.60
				Totals by Year: 20	021	\$598.80
				-	020	\$155.74
					019	\$70.22
					018	\$79.89
					017	\$12.16
					016	\$7.93
					014	\$0.58
					013	\$0.77
					012	\$0.01
					011	\$0.05
					010	\$1.16
					009	\$0.69
					800	\$0.73
					007	\$0.70
					006	\$0.17
				20	UUU	Φ 0.17



District	Fund	Account	Description	Year	Period Revenue
SIUSLA	W PUBL	IC LIBRARY DISTRICT			
	69-697	5 SIUSLAW PUBLIC LIBRA	ARY DISTRICT		
		69-6975-27101	Revenue	2021	\$1,365.61
				2020	\$327.93
				2019	\$137.75
				2018	\$147.31
				2017	\$20.54
				2016	\$12.39
				2015	\$0.02
				2014	\$0.92
				2013	\$1.17
				2012	\$0.01
				2011	\$0.07
				2010	\$1.58
				2009	\$0.94
				2008	\$1.08
				2007	\$1.03
				2006	\$0.25
				1999	\$0.25
		69-6975-27102	Interest Revenue	2021	\$32.64
				2020	\$32.88
				2019	\$24.62
				2018	\$37.10
				2017	\$7.96
				2016	\$6.26
				2015	\$0.02
				2014	\$0.52
				2013	\$0.72
				2012	\$0.01
				2011	\$0.06
				2010	\$1.32
				2009	\$0.85
				2008	\$1.06
				2007	\$1.09
				2006	\$0.28
				Fund Total:	\$2,166.24



 District
 Fund
 Account
 Description
 Year
 Period Revenue

 District Total:
 \$2,166.24

 Totals by Year:
 2021
 \$1,398.25

 2020
 \$360.81

District Total:	\$2,166.24
Totals by Year: 2021	\$1,398.25
2020	\$360.81
2019	\$162.37
2018	\$184.41
2017	\$28.50
2016	\$18.65
2015	\$0.04
2014	\$1.44
2013	\$1.89
2012	\$0.02
2011	\$0.13
2010	\$2.90
2009	\$1.79
2008	\$2.14
2007	\$2.12
2006	\$0.53
1999	\$0.25



LOS ZET

District	Fund	Account	Description	Year	Period Revenue
RIVER R	OAD PA	RK & RECREATION DISTRIC	г		
	70-7010	0 RIVER ROAD PARK & RE	CREATION DISTRICT		
		70-7010-27101	Revenue	2021	\$2,605.95
				2020	\$634.95
				2019	\$267.11
				2018	\$289.89
				2017	\$40.28
				2016	\$24.45
				2015	\$0.04
				2014	\$1.97
				2013	\$2.51
				2012	\$0.03
				2011	\$0.17
				2010	\$3.32
				2009	\$1.96
				2008	\$1.81
				2007	\$1.76
				2006	\$0.43
				1999	\$0.52
		70-7010-27102	Interest Revenue	2021	\$62.31
				2020	\$63.68
				2019	\$47.73
				2018	\$73.02
				2017	\$15.60
				2016	\$12.35
				2015	\$0.02
				2014	\$1.09
				2013	\$1.53
				2012	\$0.02
				2011	\$0.12
				2010	\$2.77
				2009	\$1.78
				2008	\$1.78
				2007	\$1.86
				2006	\$0.48
				Fund Total:	\$4,163.29



District Fund Description Year **Period Revenue** Account **District Total:** \$4,163.29 Totals by Year: 2021 \$2,668.26 2020 \$698.63 2019 \$314.84 2018 \$362.91 2017 \$55.88 2016 \$36.80 2015 \$0.06 2014 \$3.06 2013 \$4.04 2012 \$0.05 2011 \$0.29 2010 \$6.09 2009 \$3.74 2008 \$3.59 2007 \$3.62

2006

1999

\$0.91



District	Fund	Account	Description	Year	Period Revenue
WILLAMA	ALANE F	PARK & RECREATION DISTR	ICT		
	70-7020	WILLAMALANE PARK & F	RECREATION DISTRICT		
		70-7020-27101	Revenue	2021	\$14,983.42
				2020	\$3,667.03
				2019	\$1,575.40
				2018	\$1,713.74
				2017	\$240.30
				2016	\$146.61
				2015	\$0.26
				2014	\$11.27
				2013	\$14.35
				2012	\$0.12
				2011	\$0.78
				2010	\$15.49
				2009	\$9.34
				2008	\$9.90
				2007	\$9.76
				2006	\$2.32
				1999	\$2.54
		70-7020-27102	Interest Revenue	2021	\$358.26
				2020	\$367.71
				2019	\$281.51
				2018	\$431.56
				2017	\$92.98
				2016	\$74.05
				2015	\$0.12
				2014	\$6.26
				2013	\$8.71
				2012	\$0.09
				2011	\$0.59
				2010	\$12.96
				2009	\$8.50
				2008	\$9.84
				2007	\$10.31
				2006	\$2.58
				Fund Total:	\$24,068.66

Fund Revenue Distribution For Period From 06-16-2022 To 06-30-2022

District Fund Description Year **Period Revenue** Account **District Total:** \$24,068.66 Totals by Year: 2021 \$15,341.68 2020 \$4,034.74 2019 \$1,856.91 2018 \$2,145.30 2017 \$333.28 2016 \$220.66 2015 \$0.38 2014 \$17.53 2013 \$23.06 2012 \$0.21 2011 \$1.37 2010 \$28.45 2009 \$17.84 2008 \$19.74 2007 \$20.07

2006

1999


\$4.90

\$2.54





District	Fund	Account	Description		Year	Period Revenue
ALSEA S	SCHOOL	DISTRICT 7J				
	45-4114	4 ALSEA SCHOOL DISTRICT 7J				
		45-4114-27101	Revenue		2021	\$17.76
					2020	\$3.18
					2019	\$1.33
					2018	\$1.45
					2017	\$0.20
					2016	\$0.11
					2014	\$0.01
					2010	\$0.02
					2009	\$0.01
					2008	\$0.01
					2007	\$0.01
		45-4114-27102	Interest Revenue		2021	\$0.64
					2020	\$0.49
					2019	\$0.36
					2018	\$0.54
					2017	\$0.09
					2016	\$0.08
					2014	\$0.01
					2013	\$0.01
					2010	\$0.02
					2009	\$0.01
					2008	\$0.01
					2007	\$0.02
				Fund	Total:	\$26.37
				District	Total:	\$26.37
				Totals by Year:	2021	\$18.40
					2020	\$3.67
					2019	\$1.69
					2018	\$1.99
					2017	\$0.29
					2016	\$0.19
					2014	\$0.02
					2013	\$0.01
					2010	\$0.04
					2009	\$0.02
					2008	\$0.02
					2007	\$0.03





### BETHEL SCHOOL DISTRICT 52 ### 45-4062-27101 Revenue 2021 \$22,085,90	District Fu	nd Account	Description	Year	Period Revenue
45-4052-27101 Revenue 2021 \$2,095.90 \$ 5,385.25 2019 \$2,256.07 2016 \$2,246.07 2017 \$331.15 2016 \$194.47 2015 \$0.44 2014 \$19.03 2013 \$22.35 2010 \$31.36 2013 \$22.35 2011 \$1.55 2016 \$194.47 2015 \$0.44 2014 \$19.03 2013 \$22.35 2012 \$0.25 2011 \$1.55 2010 \$31.76 2009 \$22.165 2009 \$22.165 2009 \$22.165 2009 \$22.165 2006 \$4.86 1999 \$5.27 45-4052-27102 Interest Revenue 2021 \$816.30 2018 \$815.51 2017 \$170.45 2016 \$126.75 2017 \$170.45 2018 \$33.32 2019 \$33.32 2017 \$33.22 200 \$1,966.85 2019 \$7,871.63 2019 \$7,871.6	BETHEL SC	HOOL DISTRICT 52			
\$5,385.25 2019 \$2,256.07 2018 \$2,416.73 2017 \$331.15 2016 \$194.47 2015 \$0.48 2014 \$19.03 2012 \$0.25 2010 \$31.75 2011 \$1.55 2010 \$31.75 2011 \$1.55 2010 \$31.75 2011 \$1.55 2010 \$31.76 2009 \$21.65 2009 \$21.65 2009 \$22.34 2019 \$361.85 2019 \$361.85 2016 \$126.75 2016 \$126.75 2016 \$126.75 2017 \$170.45 2018 \$915.14 2019 \$30.27 2011 \$1.62 2010 \$34.08 2009 \$30.35 2008 \$33.32 2009 \$30.35 2008 \$33.32 2009 \$30.35 2009 \$30.35 2009 \$30.47 2019 \$764.74 2018 \$747.93 2019 \$764.74 2019 \$764.74 2018 \$747.93 2019 \$764.74 2019 \$764.74 2018 \$747.93 2019 \$764.74 2019 \$764.74 2019 \$764.74 2019 \$764.74 2019 \$764.74 2019 \$764.74 2019 \$764.74 2019 \$764.74 2019 \$764.74 2019 \$764.74 2019 \$764.74 2019 \$764.74 2019 \$22.00 \$30.247 2019 \$19.07 2019 \$19.07 2019 \$19.07 2019 \$22.00 2020 \$30.247 2019 \$22.00 2020 \$30.247 2019 \$22.00 2020 \$30.247 2019 \$22.00 2020 \$30.247 2019 \$22.00 2020 \$30.247 2019 \$22.00 2020 \$30.247 2019 \$22.00 2020 \$30.247 2019 \$22.00 2020 \$30.247 2019 \$22.00 2020 \$30.247 2019 \$22.00 2020 \$30.247 2019 \$22.00 2020 \$30.247 2019 \$22.00 2020 \$30.247 2019 \$22.00 2020 \$30.247 2019 \$22.00 2020 \$30.247 2019 \$22.00 2020 \$30.247 2019 \$22.00 2020 \$30.247 2019 \$22.00 2020 \$30.247 2019 \$22.00 2020 \$30.247 2020 \$30	45	-4052 BETHEL SCHOOL DIST	RICT 52		
\$5,385.25 2019 \$2,256.07 2018 \$2,416.73 2017 \$331.15 2016 \$194.47 2015 \$0.48 2014 \$19.03 2012 \$0.25 2010 \$31.75 2011 \$1.55 2010 \$31.75 2011 \$1.55 2010 \$31.75 2011 \$1.55 2010 \$31.76 2009 \$21.65 2009 \$21.65 2009 \$22.34 2019 \$361.85 2019 \$361.85 2016 \$126.75 2016 \$126.75 2016 \$126.75 2017 \$170.45 2018 \$915.14 2019 \$30.27 2011 \$1.62 2010 \$34.08 2009 \$30.35 2008 \$33.32 2009 \$30.35 2008 \$33.32 2009 \$30.35 2009 \$30.35 2009 \$30.47 2019 \$764.74 2018 \$747.93 2019 \$764.74 2019 \$764.74 2018 \$747.93 2019 \$764.74 2019 \$764.74 2018 \$747.93 2019 \$764.74 2019 \$764.74 2019 \$764.74 2019 \$764.74 2019 \$764.74 2019 \$764.74 2019 \$764.74 2019 \$764.74 2019 \$764.74 2019 \$764.74 2019 \$764.74 2019 \$764.74 2019 \$22.00 \$30.247 2019 \$19.07 2019 \$19.07 2019 \$19.07 2019 \$22.00 2020 \$30.247 2019 \$22.00 2020 \$30.247 2019 \$22.00 2020 \$30.247 2019 \$22.00 2020 \$30.247 2019 \$22.00 2020 \$30.247 2019 \$22.00 2020 \$30.247 2019 \$22.00 2020 \$30.247 2019 \$22.00 2020 \$30.247 2019 \$22.00 2020 \$30.247 2019 \$22.00 2020 \$30.247 2019 \$22.00 2020 \$30.247 2019 \$22.00 2020 \$30.247 2019 \$22.00 2020 \$30.247 2019 \$22.00 2020 \$30.247 2019 \$22.00 2020 \$30.247 2019 \$22.00 2020 \$30.247 2019 \$22.00 2020 \$30.247 2019 \$22.00 2020 \$30.247 2020 \$30		45-4052-27101	Revenue	2021	\$22,085.90
2018 \$2.416.73 2017 \$331.15 2016 \$194.47 2015 \$0.448 2014 \$19.03 2013 \$23.05 2010 \$31.57 2010 \$31.57 2010 \$31.57 2010 \$31.76 2001 \$1.55 2010 \$31.76 2009 \$21.66 2008 \$22.20 2007 \$20.34 2006 \$4.86 2008 \$2.20 2007 \$20.34 2006 \$4.86 2008 \$4.96 2019 \$85.27 45-4052-27102 Interest Revenue 2021 \$816.30 2019 \$610.80 2019 \$610.80 2019 \$610.80 2019 \$610.80 2018 \$915.51 2017 \$170.45 2016 \$126.75 2017 \$1.63 2018 \$33.32 2007 \$33.32 2007 \$33.32 2007 \$33.32 2007 \$33.32 2007 \$33.32 2007 \$33.32 2007 \$33.32 2007 \$33.32 2007 \$33.32 2017 \$16.81 2018 \$747.93 2017 \$10.61 2018 \$747.93 2017 \$10.61 2018 \$747.93 2017 \$10.61 2018 \$747.93 2017 \$10.61 2019 \$190.79 2018 \$22.02 2020 \$302.47 2019 \$190.79 2018 \$22.03 2017 \$10.61 2019 \$190.79 2018 \$22.03 2017 \$10.61 2019 \$190.79 2018 \$22.03 2017 \$10.61 2019 \$190.79 2018 \$22.03 2017 \$16.46 2019 \$190.79 2018 \$22.03 2017 \$16.46 2019 \$190.79 2018 \$22.03 2017 \$16.46 2019 \$190.79 2018 \$22.03 2017 \$16.46 2019 \$190.79 2018 \$22.03 2017 \$16.46 2019 \$190.79 2018 \$22.03 2017 \$16.46 2019 \$190.79 2018 \$22.03 2017 \$16.46 2019 \$10.90					
1944 1944 1944 1944 1944 1944 1944 1944 1945				2019	\$2,256.07
2016 \$194.47 2015 \$0.48 \$19.03 \$2.05 \$0.48 \$2.014 \$19.03 \$2.35 \$0.2012 \$0.25 \$0.2012 \$0.25 \$0.2011 \$1.55 \$0.2011 \$1.55 \$0.2011 \$1.55 \$0.2011 \$1.55 \$0.2011 \$1.55 \$0.2011 \$1.55 \$0.2011 \$1.55 \$0.2011 \$1.55 \$0.2009 \$2.165 \$0.2009 \$2.165 \$0.2009 \$2.165 \$0.2009 \$2.165 \$0.2009 \$2.20 \$0.2007 \$2.034 \$0.2006 \$4.86 \$0.2007 \$2.034 \$0.2006 \$4.86 \$0.2009 \$3.045 \$0.2009 \$0				2018	\$2,416.73
2015 \$0.48 2014 \$19.03 \$22.50 \$2012 \$0.25 \$2010 \$31.76 \$2009 \$21.65 \$2006 \$34.65 \$2007 \$20.34 \$20.30 \$20.30 \$20.30 \$20.30 \$20.30 \$20.30 \$20.30 \$20.60 \$34.66 \$20.60 \$34.66 \$20.60 \$34.66 \$20.60 \$34.66 \$20.60 \$34.60 \$39.55 \$2019 \$610.80 \$39.55 \$2019 \$610.80 \$39.55 \$2019 \$610.80 \$39.55 \$2019 \$610.80 \$39.55 \$2019 \$610.80 \$39.55 \$2019 \$610.80 \$39.55 \$2019 \$610.80 \$39.55 \$2019 \$610.80 \$39.55 \$2019 \$610.80 \$39.55 \$2019 \$30.45 \$2				2017	\$331.15
2014 \$19.03 \$23.50 \$2012 \$0.25 \$2011 \$1.55 \$2010 \$31.76 \$2010 \$31.76 \$2009 \$21.65 \$2009 \$21.65 \$2009 \$22.20 \$2007 \$20.34 \$2000 \$32.76 \$20.34 \$2000 \$32.76 \$20.34 \$2000 \$32.76 \$20.34 \$2000 \$32.76 \$20.34 \$2000 \$32.51 \$20.34 \$30.32 \$20.99 \$36.10.80 \$30.51 \$20.99 \$36.10.80 \$20.99 \$36.10.80 \$20.99 \$36.10.80 \$20.99 \$36.10.80 \$20.99 \$36.10.80 \$20.99 \$36.10.80 \$20.99 \$36.10.80 \$20.99 \$36.10.80 \$20.99 \$36.10.80 \$39.55 \$20.99 \$36.10.80 \$39.55 \$36.95 \$36				2016	\$194.47
1013 \$23.50 2012 \$0.25 2011 \$1.55 2010 \$31.76 2009 \$21.65 2008 \$22.20 2007 \$20.34 2006 \$4.86 1999 \$5.27 2006 \$82.65 2007 \$20.34 2006 \$4.86 1999 \$5.27 2019 \$816.30 2018 \$915.51 2017 \$170.45 2018 \$915.51 2017 \$170.45 2016 \$126.75 2015 \$0.34 2014 \$16.31 2013 \$22.04 2014 \$16.31 2013 \$22.04 2014 \$16.31 2013 \$22.04 2014 \$16.31 2015 \$0.34 2016 \$3.22 2010 \$41.08 2009 \$30.45 2009 \$30.45 2009 \$30.35 \$33.32 2007 \$33.32 2007 \$33.32 2008 \$33.32 2009 \$30.45 2019 \$704.74 2018 \$74.74 2018 \$74.74 2018 \$74.74 2019 \$704.74 2016 \$62.80 2017 \$105.81 2018 \$82.83 2019 \$109.74 2019 \$109.74 2016 \$62.80 2017 \$105.81 2018 \$82.83 2017 \$105.81 2018 \$82.83 2017 \$105.81 2018 \$82.83 2017 \$105.81 2018 \$82.83 2017 \$105.81 2018 \$82.83 2017 \$105.81 2018 \$82.83 2017 \$105.81 2018 \$82.83 2017 \$154.46 2018 \$82.83 2017 \$154.46 2018 \$82.83 2017 \$154.46 2018 \$82.83 2017 \$154.46 2018 \$82.83 2017 \$154.46 2018 \$82.83 2017 \$154.46 2018 \$82.83 2017 \$154.46 2018 \$82.83 2017 \$154.46 2018 \$82.83 2017 \$154.46 2018 \$82.83 2017 \$154.46 2018 \$82.83 2017 \$154.46 2018 \$82.83 2017 \$154.46 2018 \$82.83 2017 \$154.46 2018 \$82.83 2017 \$154.46 2018 \$82.83 2017 \$154.46 2018 \$82.83 2017 \$154.46 2018 \$82.83 2017 \$154.46 2018 \$82.83 2017 \$154.46 2018 \$157.85 2018 \$157.85 2019 \$10.85 2010 \$10.85 2010 \$10.85 2010 \$10.85 2010 \$10.85 2010 \$10.85 2010 \$10.85 2010 \$10.85 2010 \$10.85 2010 \$10.85 2010 \$10.85 2010 \$10.85 2010				2015	\$0.48
2012 \$0.25 2011 \$1.55 2010 \$31.76 2009 \$21.65 2008 \$22.20 2007 \$20.34 2006 \$4.66 1999 \$5.27 45-4052-27102 Interest Revenue 2021 \$31.50 2018 \$31.51 2019 \$610.80 2018 \$31.51 2019 \$610.80 2018 \$315.51 2016 \$126.75 2016 \$126.75 2016 \$126.75 2016 \$126.75 2016 \$126.75 2014 \$16.31 2013 \$22.04 2014 \$16.31 2013 \$22.04 2014 \$16.31 2013 \$22.04 2014 \$16.31 2013 \$22.04 2016 \$33.32 2017 \$33.32 2017 \$33.32 2017 \$10.80 47-4521-27101 Revenue 2021 \$7.871.63 2019 \$704.74 2018 \$747.93 2017 \$106.81 2018 \$747.93 2017 \$106.81 2018 \$747.93 2017 \$105.81 2018 \$747.93 2017 \$105.81 2018 \$747.93 2017 \$105.81 2018 \$747.93 2019 \$704.74 2018 \$747.93 2017 \$105.81 2018 \$747.93 2019 \$100.79 2018 \$20.95 2020 \$30.95 2030 \$30.95 2040 \$10.96 205 \$30.95 206 \$30.95 207 \$10.96 207 \$10.97 208 \$20.97 209 \$10.97 2018 \$20.97 2019 \$10.97 2018 \$20.97 2019 \$10.97 2018 \$28.33 2017 \$10.88 2017 \$10.88 2017 \$10.88 2017 \$10.88 2017 \$10.88 2018 \$747.93 2019 \$704.74 2019 \$100.79 2018 \$20.95 2020 \$30.24 2019 \$100.79 2018 \$28.33 2017 \$10.88 2017 \$10.88 2017 \$10.88 2018 \$747.93 2019 \$100.79 2018 \$28.33 2017 \$10.88 2018 \$28.33 2017 \$10.88 2018 \$28.33 2017 \$10.88 2018 \$28.33 2017 \$10.88 2018 \$28.33 2017 \$10.88 2018 \$28.33 2017 \$10.88 2018 \$20.95 2020 \$30.24 2031 \$20.95 2040 \$30.95 2				2014	\$19.03
2011 \$1.55				2013	\$23.50
2010 \$31.76 2009 \$21.65 2008 \$22.20 2007 \$20.34 2006 \$4.86 4.2007 \$20.34 45-4052-27102 Interest Revenue 2021 \$816.30 2019 \$610.80 2018 \$915.51 2017 \$170.45 2016 \$126.75 2015 \$0.34 2014 \$16.31 2017 \$170.45 2016 \$126.75 2015 \$0.34 2014 \$16.31 2013 \$22.04 2012 \$0.227 2011 \$1.62 2020 \$38.25 2030 \$33.22 2030 \$				2012	\$0.25
\$21.65				2011	\$1.55
2008 \$22.20 2007 \$20.34 2006 \$4.86 4.86 1999 \$5.27 45-4052-27102 Interest Revenue 2021 \$816.30 2020 \$825.13 2019 \$610.80 2018 \$915.51 2017 \$170.45 2016 \$126.75 2015 \$0.34 2014 \$16.31 2013 \$22.04 2012 \$0.27 2011 \$1.82 2010 \$41.08 2009 \$30.45 2009 \$30.45 2009 \$30.45 2009 \$33.32 2007 \$33.22 2009 \$30.45 2019 \$7.67.63 2019 \$7.6				2010	\$31.76
2007 \$20.34 2006 \$4.66 1999 \$5.27 45-4052-27102 Interest Revenue 2021 \$816.30 2019 \$610.80 2016 \$126.75 2016 \$126.75 2016 \$126.75 2015 \$0.34 2014 \$16.31 2017 \$170.45 2016 \$20.27 2011 \$1.63.11 2013 \$22.04 \$20.27 2011 \$1.63.11 \$20.27 2011 \$1.82 2012 \$0.27 2011 \$1.82 2019 \$30.45 2009 \$30.45 2009 \$30.45 2009 \$30.45 2009 \$30.45 2009 \$30.45 2007 \$33.22 2007 \$33.32 2007 \$30.47 2008 \$30.47 2009 \$30.47 200				2009	\$21.65
45-4052-27102 Interest Revenue 2021 \$816.30 2020 \$825.13 2020 \$825.13 2020 \$825.13 2020 \$825.13 2020 \$825.13 2021 \$816.30 2021 \$826.75 2021 \$220.75 \$20.74 \$220.75 \$20.74 \$220.75 \$20.74 \$220.75 \$20.74 \$20.75				2008	\$22.20
## 45-4052-27102 Interest Revenue 1999 \$5.27 ## 45-4052-27102 Interest Revenue 2021 \$816.30 ## 2019 \$610.80 ## 2018 \$915.51 ## 2016 \$126.75 ## 2016 \$126.75 ## 2016 \$126.75 ## 2015 \$0.34 ## 2013 \$22.04 ## 2013 \$22.04 ## 2012 \$0.27 ## 2011 \$1.82 ## 2010 \$41.08 ## 2009 \$30.45 ## 2009 \$30.45 ## 2009 \$30.45 ## 2008 \$33.32 ## 2007 \$33.22 ## 2007 \$33.22 ## 2007 \$33.22 ## 2007 \$33.22 ## 2007 \$33.22 ## 2007 \$33.22 ## 2007 \$33.22 ## 2007 \$33.22 ## 2007 \$33.22 ## 2007 \$33.22 ## 2008 \$33.32 ## 2009 \$30.45 ## 2009 \$30.45 ## 2009 \$30.45 ## 2009 \$30.45 ## 2009 \$30.45 ## 2009 \$30.45 ## 2009 \$30.45 ## 2009 \$30.47 ## 2016 \$62.82 ## 2017 \$105.81 ## 2016 \$62.82 ## 2017 \$105.81 ## 2016 \$62.82 ## 2017 \$105.81 ## 2018 \$747.93 ## 2019 \$190.79 ## 2018 \$28.33 ## 2017 \$190.75 ## 2018 \$28.33 ## 2017 \$190.75 ## 2018 \$28.33 ## 2017 \$190.75 ## 2018 \$28.33 ## 2017 \$30.47 ## 2019 \$30.45 ## 2010 \$30.47 ## 2010 \$30.47 ## 2010				2007	\$20.34
45-4052-27102 Interest Revenue 2021 \$816.30 2020 \$825.13 2019 \$610.80 2018 \$915.51 2017 \$170.45 2016 \$126.75 2015 \$0.34 2014 \$16.31 2013 \$22.04 2014 \$16.31 2013 \$22.04 2014 \$16.31 2013 \$22.04 2014 \$16.31 2013 \$22.04 2014 \$16.31 2013 \$22.04 2014 \$16.31 2013 \$22.04 2014 \$16.31 2013 \$22.04 2014 \$16.31 2013 \$22.04 2014 \$16.31 2010 \$41.08 2009 \$30.45 2009 \$30.45 2009 \$30.45 2009 \$30.45 2009 \$30.45 2009 \$30.45 2009 \$30.45 2009 \$30.45 2009 \$30.45 2009 \$30.45 2009 \$30.45 2009 \$30.45 2009 \$30.45 2009 \$30.45 2009 \$30.45 2009 \$30.45 2009 \$30.45 2009 \$30.45 2009 \$30.45 2009 \$30.47 2009 \$30.45 2009 \$30.45 2009 \$30.45 2009 \$30.45 2009 \$30.45 2009 \$30.45 2009 \$30.45 2009 \$30.45 2009 \$30.45 2009 \$30.45 2009 \$30.45 2009 \$30.247				2006	
2020 \$825.13 2019 \$610.80 2018 \$915.51 2017 \$170.45 2016 \$126.75 2016 \$126.75 2015 \$0.34 2014 \$16.31 2013 \$22.04 2012 \$0.27 2011 \$1.82 2010 \$1.41.08 2009 \$30.45 2006 \$8.35 2007 2006 \$8.35 2007 2006 \$8.35 2007 2006 \$8.35 2007 2006 \$8.35 2007					
2019 \$610.80		45-4052-27102	Interest Revenue		
2018 \$915.51					
2017 \$170.45					
2016 \$126.75					
2015 \$0.34 \$16.31 2013 \$22.04 2012 \$0.27 2011 \$1.82 2010 \$41.08 2009 \$30.45 2008 \$33.32 2007 \$33.22 2006 \$8.35 \$2007 \$33.22 2006 \$8.35 \$2007 \$33.22 2006 \$8.35 \$2007 \$33.22 2006 \$8.35 \$2007 \$33.22 2006 \$8.35 \$2007 \$33.22 2006 \$8.35 \$2007 \$33.22 2006 \$8.35 \$2007 \$33.22 2006 \$8.35 \$2007 \$33.22 2006 \$8.35 \$2007 \$33.22 2006 \$8.35 \$2007 \$33.22 2006 \$30.47 \$2009 \$7					
2014 \$16.31 2013 \$22.04 2012 \$0.27 2011 \$1.82 2010 \$41.08 2009 \$30.45 2008 \$33.32 2007 \$33.22 2006 \$8.35 2008 \$33.32 2007 \$33.22 2006 \$8.35 \$2008 \$33.32 2007 \$33.22 2006 \$8.35 \$2008 \$33.32 \$2007 \$33.22 2006 \$8.35 \$2008 \$33.32 \$2007 \$33.22 \$2006 \$8.35 \$2009 \$30.45 \$2009 \$1.96.85 \$2019 \$704.74 \$2018 \$747.93 \$2018 \$747.93 \$2017 \$105.81 \$2017 \$105.81 \$2017 \$105.81 \$2019 \$190.79 \$2018 \$283.33 \$2017 \$2018 \$283.33 \$2017 \$54.46 \$2018 \$283.33 \$2017 \$54.46 \$2016 \$40.95 \$2017 \$54.46 \$2016 \$40.95 \$2017 \$54.46 \$2016 \$40.95 \$2017 \$54.46 \$2016 \$40.95 \$2017 \$54.46 \$2016 \$40.95 \$2017 \$54.46 \$2016 \$40.95 \$2017 \$54.46 \$2016 \$40.95 \$2017 \$54.46 \$2016 \$40.95 \$2017 \$54.46 \$2016 \$40.95 \$2017 \$54.46 \$2016 \$40.95 \$2017 \$54.46 \$2016 \$40.95 \$2017 \$54.46 \$2016 \$40.95 \$2017 \$54.46 \$2016 \$40.95 \$2018 \$283.33 \$2017 \$54.46 \$2016 \$40.95 \$2017 \$54.46 \$2016 \$40.95 \$2018 \$2017 \$54.46 \$2016 \$40.95 \$2018 \$2017 \$54.46 \$2016 \$40.95 \$2018 \$2017 \$2018					
2013 \$22.04 2012 \$0.27 2011 \$1.82 \$0.27 2010 \$41.08 \$20.09 \$30.45 \$20.09 \$30.45 \$20.00 \$33.32 \$20.07 \$33.22 \$20.06 \$8.35 \$20.07 \$33.22 \$20.06 \$8.35 \$20.07 \$33.22 \$20.06 \$3.35 \$20.07 \$33.22 \$20.06 \$3.35 \$20.07 \$33.22 \$20.06 \$3.35 \$20.07 \$33.22 \$20.06 \$3.35 \$20.07 \$3.05 \$20.07 \$3.05 \$20.07 \$3.05 \$20.07 \$3.05 \$20.07 \$3.05 \$					
2012 \$0.27 2011 \$1.82 2010 \$41.08 2009 \$30.45 2008 \$33.32 2007 \$33.32 2007 \$33.22 2006 \$8.35 \$2008 \$33.32 2007 \$33.22 2006 \$8.35 \$2008 \$33.32 2007 \$33.22 2006 \$8.35 \$2008 \$33.42 2008 \$33.42 2008 \$33.42 2008 \$33.42 2008 \$33.42 2008 \$33.42 2009 \$33.45 2009 \$33.45 2009 \$33.45 2009 \$37.871.63 2009 \$3704.74 2018 \$747.93 2017 \$105.81 2016 \$62.82 2019 \$302.47 2019 \$302.47 2019 \$302.47 2019 \$190.79 2018 \$283.33 2017 \$44.68 2016 \$40.95 2017 \$40.95 2018 \$283.33 2017 \$40.95 2018 \$283.33 2017 \$40.95 2018 \$283.33 2017 \$40.95 2018 \$40.95					
2011 \$1.82 2010 \$41.08 2009 \$30.45 2008 \$33.32 2007 \$33.22 2006 \$8.35 2006 \$8.35 2006 \$8.35 2006 \$8.35 2006 \$8.35 2006 \$8.35 2006 \$8.35 2006 \$8.35 2006 \$8.35 2006 \$8.35 2006 \$8.35 2006 \$1.966.85 2019 \$7.47.63 2018 \$7.47.93 2017 \$105.81 2016 \$62.82 2020 \$302.47 2019 \$105.81 2019 \$105.81 2016 \$62.82 2020 \$302.47 2019 \$100.79 2018 \$283.33 2017 \$54.46 2016 \$40.95 2016 \$40					
2010 \$41.08 2009 \$30.45 2008 \$33.32 2007 \$33.25 2006 \$8.35 2006 \$8.35 2006 \$8.35 2006 \$8.35 2006 \$8.35 2006 \$8.35 2006 \$8.35 2006 \$8.35 2006 \$8.35 2006 \$8.35 2006 \$8.35 2006 \$8.35 2006 \$8.35 2006 \$8.35 2006 \$8.35 2006 \$8.35 2009 \$70.474 2018 \$747.93 2017 \$105.81 2016 \$62.82 2020 \$302.47 2019 \$190.79 2018 \$283.33 2017 \$54.46 2016 \$62.83 2017 \$54.46 2016 \$64.95 2017 \$54.46 2016 \$64.95 2017 \$54.46 2016 \$64.95 2017 \$54.46 2016 \$64.95 2017 \$54.46 2016 \$64.95 2017 \$54.46 2016 \$64.95 2017 \$54.46 2016 \$64.95 2017					
\$30.45 \$2008 \$33.32 \$2007 \$33.32 \$2007 \$33.32 \$2007 \$33.22 \$2006 \$8.35 \$2006 \$8.35 \$2007 \$33.22 \$2006 \$8.35 \$2007 \$33.22 \$2006 \$8.35 \$2007 \$33.22 \$2006 \$8.35 \$2007 \$36.452.60 \$2020 \$1.966.85 \$2019 \$7.04.74 \$2018 \$7.47.93 \$2017 \$105.81 \$2016 \$62.82 \$47-4521-27102 Interest Revenue \$2021 \$290.95 \$2020 \$302.47 \$2019 \$190.79 \$2018 \$283.33 \$2017 \$54.46 \$2016 \$40.95 \$300.95					
2008 \$33.32 2007 \$33.22 2006 \$8.35					
Sample S					
Revenue 2006 \$8.35 Fund Total: \$36,452.60 47-4521 BETHEL SCHOOL DISTRICT 52 BOND					
Saction Sact					
47-4521 BETHEL SCHOOL DISTRICT 52 BOND 47-4521-27101 Revenue 2021 \$7,871.63 2020 \$1,966.85 2019 \$704.74 2018 \$747.93 2017 \$105.81 2016 \$62.82 47-4521-27102 Interest Revenue 2021 \$290.95 2020 \$302.47 2019 \$190.79 2018 \$283.33 2017 \$54.46 2016 \$40.95				2006	\$8.35
47-4521-27101 Revenue 2021 \$7,871.63 2020 \$1,966.85 2019 \$704.74 2018 \$747.93 2017 \$105.81 2016 \$62.82 47-4521-27102 Interest Revenue 2021 \$290.95 2020 \$302.47 2019 \$190.79 2018 \$283.33 2017 \$54.46 2016 \$40.95				Fund Total:	\$36,452.60
2020 \$1,966.85 2019 \$704.74 2018 \$747.93 2017 \$105.81 2016 \$62.82 47-4521-27102 Interest Revenue 2021 \$290.95 2020 \$302.47 2019 \$190.79 2018 \$283.33 2017 \$54.46 2016 \$40.95	47				4
2019 \$704.74 2018 \$747.93 2017 \$105.81 2016 \$62.82 47-4521-27102 Interest Revenue 2021 \$290.95 2020 \$302.47 2019 \$190.79 2018 \$283.33 2017 \$54.46 2016 \$40.95		47-4521-27101	Revenue		
2018 \$747.93 2017 \$105.81 2016 \$62.82 47-4521-27102 Interest Revenue 2021 \$290.95 2020 \$302.47 2019 \$190.79 2018 \$283.33 2017 \$54.46 2016 \$40.95					
2017 \$105.81 2016 \$62.82 47-4521-27102 Interest Revenue 2021 \$290.95 2020 \$302.47 2019 \$190.79 2018 \$283.33 2017 \$54.46 2016 \$40.95					
2016 \$62.82 47-4521-27102 Interest Revenue 2021 \$290.95 2020 \$302.47 2019 \$190.79 2018 \$283.33 2017 \$54.46 2016 \$40.95					
47-4521-27102 Interest Revenue 2021 \$290.95 2020 \$302.47 2019 \$190.79 2018 \$283.33 2017 \$54.46 2016 \$40.95					
2020 \$302.47 2019 \$190.79 2018 \$283.33 2017 \$54.46 2016 \$40.95					
2019 \$190.79 2018 \$283.33 2017 \$54.46 2016 \$40.95		47-4521-27102	Interest Revenue		
2018 \$283.33 2017 \$54.46 2016 \$40.95					
2017 \$54.46 2016 \$40.95					
2016 \$40.95					
Fund Total: \$12,622.73				2016	\$40.95
				Fund Total:	\$12,622.73

Fund Revenue Distribution For Period From 06-16-2022 To 06-30-2022

District Fund Description Year **Period Revenue** Account **District Total:** \$49,075.33 Totals by Year: 2021 \$31,064.78 2020 \$8,459.70 2019 \$3,762.40 2018 \$4,363.50 2017 \$661.87 2016 \$424.99 2015 \$0.82 2014 \$35.34 2013 \$45.54 2012 \$0.52 2011 \$3.37 2010 \$72.84 2009 \$52.10 2008 \$55.52 2007 \$53.56

2006

1999

\$13.21

\$5.27





District Fund	Account	Description	Year	Period Revenue
BLACHLY SCH	OOL DISTRICT 90			
45-409	90 BLACHLY SCHOOL DISTRICT			
	45-4090-27101	Revenue	2021	\$428.25
			2020	\$100.97
			2019	\$42.62
			2018	\$44.94
			2017	\$6.29
			2016	\$3.81
			2014	\$0.27
			2013	\$0.34
			2011	\$0.02
			2010	\$0.47
			2009	\$0.28
			2008	\$0.29
			2007	\$0.28
			2006	\$0.07
	45-4090-27102	Interest Revenue	1999 2021	\$0.06 \$15.81
	45-4090-27102	interest Revenue	2020	\$15.53
			2019	\$13.53
			2018	\$17.03
			2017	\$3.24
			2016	\$2.47
			2014	\$0.23
			2013	\$0.32
			2011	\$0.03
			2010	\$0.61
			2009	\$0.40
			2008	\$0.45
			2007	\$0.46
			2006	\$0.11
			Fund Total:	\$697.18
			District Total:	\$697.18
			Totals by Year: 2021	\$444.06
			2020	\$116.50
			2019	\$54.15
			2018	\$61.97
			2017	\$9.53
			2016	\$6.28
			2014	\$0.50
			2013	\$0.66
			2011	\$0.05
			2010	\$1.08
			2009	\$0.68
			2008	\$0.74



District	Fund	Account	Description	Year	Period Revenue
CRESW	ELL SCH	HOOL DISTRICT 40			
	45-4040	CRESWELL SCHOOL DISTRICT 40			
		45-4040-27101	Revenue	2021	\$6,438.65
				2020	\$1,566.51
				2019	\$682.14
				2018	\$756.66
				2017	\$105.26
				2016	\$70.50
				2015	\$0.12
				2014	\$5.30
				2013	\$6.60
				2012	\$0.07
				2011	\$0.43
				2010	\$8.83
				2009	\$5.19
				2008	\$5.44
				2007	\$5.02
				2006	\$0.98
				1999	\$0.64
		45-4040-27102	Interest Revenue	2021	\$238.00
				2020	\$240.93
				2019	\$184.67
				2018	\$286.64
				2017	\$54.17
				2016	\$45.94
				2015	\$0.10
				2014	\$4.54
				2013	\$6.18
				2012	\$0.07
				2011	\$0.51
				2010	\$11.42
				2009	\$7.31
				2008	\$8.19
				2007	\$8.20
				2006	\$1.68
				Fund Total:	\$10,756.89

Fund Revenue Distribution For Period From 06-16-2022 To 06-30-2022

District Fund Description Year **Period Revenue** Account **District Total:** \$10,756.89 Totals by Year: 2021 \$6,676.65 2020 \$1,807.44 2019 \$866.81 2018 \$1,043.30 2017 \$159.43 2016 \$116.44 2015 \$0.22 2014 \$9.84 2013 \$12.78 2012 \$0.14 2011 \$0.94 2010 \$20.25 2009 \$12.50 2008 \$13.63 2007 \$13.22

2006

1999

\$2.66



District	Fund	Account	Description	Year	Period Revenue
CROW-A	APPLEG	ATE-LORANE SCHOOL DIST	RICT 66		
	45-406	6 CROW-APPLEGATE-LOR	ANE SCHOOL DISTRICT 66		
		45-4066-27101	Revenue	2021	\$2,457.67
				2020	\$580.94
				2019	\$238.34
				2018	\$254.88
				2017	\$34.12
				2016	\$17.53
				2015	\$0.04
				2014	\$1.24
				2013	\$1.51
				2012	\$0.02
				2011	\$0.11
				2010	\$2.27
				2009	\$1.40
				2008	\$1.48
				2007	\$1.43
				2006	\$0.34
				1999	\$0.36
		45-4066-27102	Interest Revenue	2021	\$90.83
				2020	\$89.37
				2019	\$64.51
				2018	\$96.57
				2017	\$17.57
				2016	\$11.41
				2015	\$0.02
				2014	\$1.04
				2013	\$1.41
				2012	\$0.02
				2011	\$0.13
				2010	\$2.94
				2009	\$1.97
				2008	\$2.26
				2007	\$2.33
				2006	\$0.58
				Fund Total:	\$3,976.64

Fund Revenue Distribution For Period

From 06-16-2022 To 06-30-2022

District	Fund	Account	Description	Year	Period Revenue
				District Total:	\$3,976.64
				Totals by Year: 2021	\$2,548.50
				2020	\$670.31
				2019	\$302.85
				2018	\$351.45
				2017	\$51.69
				2016	\$28.94
				2015	\$0.06
				2014	\$2.28
				2013	\$2.92
				2012	\$0.04
				2011	\$0.24
				2010	\$5.21
				2009	\$3.37
				2008	\$3.74
				2007	\$3.76
				1	

2006

1999

\$0.92



District	Fund	Account	Description	Year	Period Revenue
EUGENE	SCHO	OL DISTRICT 4J			
	45-400	4 EUGENE SCHOOL DISTRICT 4J			
		45-4004-27101	Revenue	2021	\$157,575.16
				2020	\$41,121.37
				2019	\$17,151.67
				2018	\$16,919.86
				2017	\$2,304.07
				2016	\$1,363.24
				2015	\$2.48
				2014	\$98.24
				2013	\$119.53
				2012	\$1.17
				2011	\$7.66
				2010	\$160.21
				2009	\$103.21
				2008	\$102.61
				2007	\$98.91
				2006	\$24.09
				1999	\$18.68
		45-4004-27102	Interest Revenue	2021	\$5,824.05
				2020	\$6,324.13
				2019	\$4,643.41
				2018	\$6,409.61
				2017	\$1,185.91
				2016	\$888.51
				2015	\$1.79
				2014	\$84.21
				2013	\$112.15
				2012	\$1.25
				2011	\$9.03
				2010	\$207.22
				2009	\$145.20
				2008	\$156.56
				2007	\$161.55
				2006	\$41.40
				Fund Total:	\$263,368.14

Fund Revenue Distribution For Period From 06-16-2022 To 06-30-2022

District Fund **Period Revenue** Account Description Year **District Total:** \$263,368.14 Totals by Year: 2021 \$163,399.21 2020 \$47,445.50 2019 \$21,795.08 2018 \$23,329.47 2017 \$3,489.98 2016 \$2,251.75 2015 \$4.27 2014 \$182.45 2013 \$231.68 2012 \$2.42 2011 \$16.69 2010 \$367.43 2009 \$248.41 2008 \$259.17 2007 \$260.46

2006

1999

\$65.49

\$18.68





District	Fund	Account	Description	Year	Period Revenue
FERN RI	IDGE SC	HOOL DISTRICT 28J			
	45-402	8 FERN RIDGE SCHOOL D	ISTRICT 28J		
		45-4028-27101	Revenue	2021	\$8,542.97
				2020	\$2,097.49
				2019	\$898.72
				2018	\$958.41
				2017	\$132.97
				2016	\$79.23
				2015	\$0.14
				2014	\$5.77
				2013	\$7.28
				2012	\$0.07
				2011	\$0.48
				2010	\$9.58
				2009	\$5.63
				2008	\$5.73
				2007	\$5.27
				2006	\$1.31
				1999	\$1.28
		45-4028-27102	Interest Revenue	2021	\$315.76
				2020	\$322.57
				2019	\$243.30
				2018	\$363.08
				2017	\$68.44
				2016	\$51.63
				2015	\$0.10
				2014	\$4.95
				2013	\$6.83
				2012	\$0.08
				2011	\$0.56
				2010	\$12.40
				2009	\$7.92
				2008	\$8.61
				2007	\$8.61
				2006	\$2.26
				Fund Total:	\$14,169.43

Fund Revenue Distribution For Period From 06-16-2022 To 06-30-2022

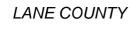
District Fund Description Year **Period Revenue** Account **District Total:** \$14,169.43 Totals by Year: 2021 \$8,858.73 2020 \$2,420.06 2019 \$1,142.02 2018 \$1,321.49 2017 \$201.41 2016 \$130.86 2015 \$0.24 2014 \$10.72 2013 \$14.11 2012 \$0.15 2011 \$1.04 2010 \$21.98 2009 \$13.55 2008 \$14.34 2007 \$13.88

2006

1999

\$3.57

\$1.28





District	Fund	Account	Description	Year	Period Revenue
HARRIS	BURG S	CHOOL DISTRICT 7			
	45-415	HARRISBURG SCHOOL DISTRICT			
		45-4155-27101	Revenue	2021	\$246.60
				2020	\$59.67
				2019	\$25.03
				2018	\$34.67
				2017	\$4.66
				2016	\$2.81
				2014	\$0.21
				2013	\$0.25
				2011	\$0.02
				2010	\$0.36
				2009	\$0.20
				2008	\$0.22
				2007	\$0.21
				2006	\$0.05
				1999	\$0.04
		45-4155-27102	Interest Revenue	2021	\$9.11
				2020	\$9.18
				2019	\$6.78
				2018	\$13.14
				2017	\$2.39
				2016	\$1.83
				2014	\$0.18
				2013	\$0.24
				2011	\$0.02
				2010	\$0.46
				2009	\$0.29
				2008	\$0.33
				2007	\$0.34
				2006	\$0.09
				Fund Total:	\$419.38
	47-411°	1 HARRISBURG SCHOOL DISTRICT			
		47-4111-27101	Revenue	2021	\$84.05
				2020	\$20.48
				2019	\$9.34
		47-4111-27102	Interest Revenue	2021	\$3.09
				2020	\$3.15
				2019	\$2.53
				Fund Total:	\$122.64



Fund Revenue Distribution For Period

From 06-16-2022 To 06-30-2022

District	Fund	Account	Description	Year	Period Revenue
				District Total:	\$542.02
				Totals by Year: 2021	\$342.85
				2020	\$92.48
				2019	\$43.68
				2018	\$47.81
				2017	\$7.05
				2016	\$4.64
				2014	\$0.39
				2013	\$0.49
				2011	\$0.04
				2010	\$0.82
				2009	\$0.49
				2008	\$0.55
				2007	\$0.55
				1	

2006

1999

\$0.14



District	Fund	Account	Description	Year	Period Revenue
JUNCTIO	ON CITY	SCHOOL DISTRICT 69			
	45-406	9 JUNCTION CITY SCHOOL	L DISTRICT 69		
		45-4069-27101	Revenue	2021	\$9,821.94
				2020	\$2,329.99
				2019	\$983.18
				2018	\$1,046.95
				2017	\$144.79
				2016	\$86.75
				2015	\$0.12
				2014	\$4.68
				2013	\$5.64
				2012	\$0.06
				2011	\$0.37
				2010	\$7.53
				2009	\$4.54
				2008	\$4.60
				2007	\$4.31
				2006	\$1.03
				1999	\$1.36
		45-4069-27102	Interest Revenue	2021	\$363.02
				2020	\$358.34
				2019	\$266.16
				2018	\$396.60
				2017	\$74.52
				2016	\$56.55
				2015	\$0.08
				2014	\$4.01
				2013	\$5.29
				2012	\$0.06
				2011	\$0.43
				2010	\$9.74
				2009	\$6.39
				2008	\$6.96
				2007	\$7.03
				2006	\$1.76
				Fund Total:	\$16,004.78

Fund Revenue Distribution For Period From 06-16-2022 To 06-30-2022

District Fund Description Year **Period Revenue** Account **District Total:** \$16,004.78 Totals by Year: 2021 \$10,184.96 2020 \$2,688.33 2019 \$1,249.34 2018 \$1,443.55 2017 \$219.31 2016 \$143.30 2015 \$0.20 2014 \$8.69 2013 \$10.93 2012 \$0.12 2011 \$0.80 2010 \$17.27 2009 \$10.93 2008 \$11.56 2007 \$11.34

2006

1999

\$2.79

\$1.36



District	Fund	Account	Description	Year	Period Revenue
LANE CO	OMMUNI	ITY COLLEGE			
	48-418	D LANE COMMUNITY COLLEGE			
		48-4180-27101	Revenue	2021	\$43,298.67
				2020	\$10,530.93
				2019	\$3,847.44
				2018	\$4,151.81
				2017	\$576.15
				2016	\$342.98
				2015	\$0.62
				2014	\$25.71
				2013	\$32.02
				2012	\$0.33
				2011	\$2.13
				2010	\$42.45
				2009	\$25.62
				2008	\$25.98
				2007	\$23.93
				2006	\$5.82
				1999	\$5.96
		48-4180-27102	Interest Revenue	2021	\$1,600.36
				2020	\$1,619.57
				2019	\$1,041.58
				2018	\$1,572.80
				2017	\$296.54
				2016	\$223.54
				2015	\$0.44
				2014	\$22.04
				2013	\$30.03
				2012	\$0.36
				2011	\$2.51
				2010	\$54.90
				2009	\$36.04
				2008	\$39.06
				2007	\$39.09
				2006	\$10.00
				Fund Total:	\$69,527.41

Fund Revenue Distribution For Period From 06-16-2022 To 06-30-2022

District Fund Description Year **Period Revenue** Account **District Total:** \$69,527.41 Totals by Year: 2021 \$44,899.03 2020 \$12,150.50 2019 \$4,889.02 2018 \$5,724.61 2017 \$872.69 2016 \$566.52 2015 \$1.06 2014 \$47.75 2013 \$62.05 2012 \$0.69 2011 \$4.64 2010 \$97.35 2009 \$61.66 2008 \$65.04 2007 \$63.02

2006

1999

\$15.82

\$5.96



District	Fund	Account	Description	Year	Period Revenue
LANE E	DUCATIO	ON SERVICE DISTRICT			
	05-000	0 LANE EDUCATION SERV	ICE DISTRICT		
		05-0000-27101	Revenue	2021	\$10,014.63
				2020	\$2,419.61
				2019	\$1,014.14
				2018	\$1,089.03
				2017	\$150.85
				2016	\$90.20
				2015	\$0.16
				2014	\$6.60
				2013	\$8.16
				2012	\$0.08
				2011	\$0.54
				2010	\$10.95
				2009	\$6.65
				2008	\$6.63
				2007	\$6.41
				2006	\$1.52
				1999	\$1.49
		05-0000-27102	Interest Revenue	2021	\$370.13
				2020	\$372.12
				2019	\$274.55
				2018	\$412.55
				2017	\$77.64
				2016	\$58.79
				2015	\$0.12
				2014	\$5.66
				2013	\$7.66
				2012	\$0.09
				2011	\$0.63
				2010	\$14.16
				2009	\$9.37
				2008	\$10.13
				2007	\$10.46
				2006	\$2.62
				Fund Total:	\$16,454.33



District Fund Description Year **Period Revenue** Account **District Total:** \$16,454.33 Totals by Year: 2021 \$10,384.76 2020 \$2,791.73 2019 \$1,288.69 2018 \$1,501.58 2017 \$228.49 2016 \$148.99 2015 \$0.28 2014 \$12.26 2013 \$15.82 2012 \$0.17 2011 \$1.17 2010 \$25.11 2009 \$16.02

2008

2007

2006

1999

\$16.76

\$16.87

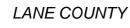
\$4.14

\$1.49





District Fund Account Accoun	\$333.86 \$82.06 \$33.32 \$36.92 \$5.13 \$3.09 \$0.22 \$0.28 \$0.02 \$0.41 \$0.24 \$0.24 \$0.22
45-4143 LINCOLN COUNTY SCHOOL DISTRICT 45-4143-27101 Revenue 2020 2019 2019 2018 2017 2016 2014 2013 2011 2010 2010 2009 2008 2007	\$82.06 \$33.32 \$36.92 \$5.13 \$3.09 \$0.22 \$0.28 \$0.02 \$0.41 \$0.24 \$0.24
45-4143-27101 Revenue 2021 2020 2019 2018 2017 2016 2014 2013 2011 2010 2010 2009 2008 2007	\$82.06 \$33.32 \$36.92 \$5.13 \$3.09 \$0.22 \$0.28 \$0.02 \$0.41 \$0.24 \$0.24
2020 2019 2018 2017 2016 2014 2013 2011 2010 2009 2008 2007	\$82.06 \$33.32 \$36.92 \$5.13 \$3.09 \$0.22 \$0.28 \$0.02 \$0.41 \$0.24 \$0.24
2019 2018 2017 2016 2014 2013 2011 2010 2009 2008 2007	\$33.32 \$36.92 \$5.13 \$3.09 \$0.22 \$0.28 \$0.02 \$0.41 \$0.24 \$0.24
2018 2017 2016 2014 2013 2011 2010 2009 2008 2007	\$36.92 \$5.13 \$3.09 \$0.22 \$0.28 \$0.02 \$0.41 \$0.24 \$0.24
2017 2016 2014 2013 2011 2010 2010 2009 2008 2007	\$5.13 \$3.09 \$0.22 \$0.28 \$0.02 \$0.41 \$0.24 \$0.24
2016 2014 2013 2011 2010 2010 2009 2008 2007	\$3.09 \$0.22 \$0.28 \$0.02 \$0.41 \$0.24 \$0.24
2014 2013 2011 2010 2009 2008 2007	\$0.22 \$0.28 \$0.02 \$0.41 \$0.24
2013 2011 2010 2009 2008 2007	\$0.28 \$0.02 \$0.41 \$0.24 \$0.24
2011 2010 2009 2008 2007	\$0.02 \$0.41 \$0.24 \$0.24
2010 2009 2008 2007	\$0.41 \$0.24 \$0.24
2009 2008 2007	\$0.24 \$0.24
2008 2007	\$0.24
2007	
	3U.22
2000	\$0.05
1999	\$0.05
45-4143-27102 Interest Revenue 2021	\$12.33
2020	\$12.62
2019	\$9.01
2018	\$13.99
2017	\$2.65
2016	\$2.01
2014	\$0.19
2013	\$0.27
2011	\$0.02
2010	\$0.54
2009 2008	\$0.34 \$0.36
2006	\$0.36
2007	\$0.09
Fund Total:	\$550.89
District Total:	\$550.89
Totals by Year: 2021	\$346.19
2020	\$94.68
2019	\$42.33
2018	\$50.91
2017	\$7.78
2016	\$5.10
2014	\$0.41
2013	\$0.55
2011	\$0.04
2010	\$0.95
2009	\$0.58
2008	\$0.60
2007	\$0.58
2006	\$0.14
1999	





District	Fund	Account	Description		Year	Period Revenue
LINN-BE	ENTON-L	INCOLN ESD				
	45-4170	0 LINN-BENTON-LINCOLN ESD				
		45-4170-27101	Revenue		2021	\$40.62
					2020	\$9.78
					2019	\$4.06
					2018	\$4.41
					2017	\$0.61
					2016	\$0.37
					2014	\$0.03
					2013	\$0.03
					2010	\$0.05
					2009	\$0.03
					2008	\$0.03
					2007	\$0.03
					2006	\$0.01
					1999	\$0.01
		45-4170-27102	Interest Revenue		2021	\$1.48
					2020	\$1.51
					2019	\$1.11
					2018	\$1.70
					2017	\$0.32
					2016	\$0.24
					2014	\$0.02
					2013	\$0.03
					2010	\$0.06
					2009	\$0.04
					2008	\$0.04
					2007	\$0.04
					2006	\$0.01
				Fund	d Total:	\$66.67
				Distric	t Total:	\$66.67
				Totals by Year:	2021	\$42.10
					2020	\$11.29
					2019	\$5.17
					2018	\$6.11
					2017	\$0.93
					2016	\$0.61
					2014	\$0.05
					2014	\$0.05
					2010	\$0.11
					2009	\$0.07
					2008	\$0.07
					2007	\$0.07
					2006	\$0.02
					1999	\$0.01



District	Fund	Account	Description	Year	Period Revenue
LOWELI	L SCHO	OL DISTRICT 71			
	45-407	1 LOWELL SCHOOL DISTRICT 71			
		45-4071-27101	Revenue	2021	\$2,054.91
				2020	\$476.71
				2019	\$199.98
				2018	\$212.90
				2017	\$24.35
				2016	\$13.81
				2015	\$0.02
				2014	\$0.97
				2013	\$1.20
				2012	\$0.01
				2011	\$0.08
				2010	\$1.66
				2009	\$1.02
				2008	\$1.03
				2007	\$1.00
				2006	\$0.24
				1999	\$0.24
		45-4071-27102	Interest Revenue	2021	\$75.95
				2020	\$73.31
				2019	\$54.16
				2018	\$80.66
				2017	\$12.53
				2016	\$9.00
				2015	\$0.02
				2014	\$0.84
				2013	\$1.13
				2012	\$0.01
				2011	\$0.10
				2010	\$2.15
				2009	\$1.44
				2008	\$1.57
				2007	\$1.63
				2006	\$0.40
				Fund Total:	\$3,305.03

Fund Revenue Distribution For Period From 06-16-2022 To 06-30-2022

District Fund Description Year **Period Revenue** Account **District Total:** \$3,305.03 Totals by Year: 2021 \$2,130.86 2020 \$550.02 2019 \$254.14 2018 \$293.56 2017 \$36.88 2016 \$22.81 2015 \$0.04 2014 \$1.81 2013 \$2.33 2012 \$0.02 2011 \$0.18 2010 \$3.81 2009 \$2.46 2008 \$2.60 2007 \$2.63

2006

1999

\$0.64



District	Fund	Account	Description	Year	Period Revenue
MAPLET	TON SCH	IOOL DISTRICT 32			
	45-403	2 MAPLETON SCHOOL DIST	TRICT 32		
		45-4032-27101	Revenue	2021	\$1,166.08
				2020	\$280.68
				2019	\$119.48
				2018	\$127.33
				2017	\$17.79
				2016	\$10.63
				2015	\$0.02
				2014	\$0.60
				2013	\$0.75
				2012	\$0.01
				2011	\$0.05
				2010	\$1.08
				2009	\$0.66
				2008	\$0.69
				2007	\$0.65
				2006	\$0.16
				1999	\$0.16
		45-4032-27102	Interest Revenue	2021	\$43.09
				2020	\$43.17
				2019	\$32.35
				2018	\$48.25
				2017	\$9.16
				2016	\$6.93
				2015	\$0.02
				2014	\$0.52
				2013	\$0.72
				2012	\$0.01
				2011	\$0.06
				2010	\$1.40
				2009	\$0.94
				2008	\$1.05
				2007	\$1.06
				2006	\$0.27
				Fund Total:	\$1,915.82

Fund Revenue Distribution For Period From 06-16-2022 To 06-30-2022

District Fund Description Year **Period Revenue** Account **District Total:** \$1,915.82 Totals by Year: 2021 \$1,209.17 2020 \$323.85 2019 \$151.83 2018 \$175.58 2017 \$26.95 2016 \$17.56 2015 \$0.04 2014 \$1.12 2013 \$1.47 2012 \$0.02 2011 \$0.11 2010 \$2.48 2009 \$1.60 2008 \$1.74 2007 \$1.71

2006

1999

\$0.43



District	Fund	Account	Description	Year	Period Revenue
MARCO	LA SCHO	OOL DISTRICT 79J			
	45-4079	MARCOLA SCHOOL DISTRICT 79J			
		45-4079-27101	Revenue	2021	\$1,735.05
				2020	\$420.05
				2019	\$176.49
				2018	\$188.29
				2017	\$25.96
				2016	\$15.66
				2015	\$0.02
				2014	\$0.77
				2013	\$0.95
				2012	\$0.01
				2011	\$0.06
				2010	\$1.27
				2009	\$0.74
				2008	\$0.76
				2007	\$0.73
				2006	\$0.18
				1999	\$0.24
		45-4079-27102	Interest Revenue	2021	\$64.14
				2020	\$64.60
				2019	\$47.80
				2018	\$71.32
				2017	\$13.37
				2016	\$10.20
				2015	\$0.02
				2014	\$0.67
				2013	\$0.89
				2012	\$0.01
				2011	\$0.07
				2010	\$1.64
				2009	\$1.05
				2008	\$1.16
				2007	\$1.19
				2006	\$0.30
				Fund Total:	\$2,845.66

Fund Revenue Distribution For Period

From 06-16-2022 To 06-30-2022

District	Fund	Account	Description	Year	Period Revenue
				District Total:	\$2,845.66
				Totals by Year: 2021	\$1,799.19
				2020	\$484.65
				2019	\$224.29
				2018	\$259.61
				2017	\$39.33
				2016	\$25.86
				2015	\$0.04
				2014	\$1.44
				2013	\$1.84
				2012	\$0.02
				2011	\$0.13
				2010	\$2.91
				2009	\$1.79
				2008	\$1.92
				2007	\$1.92
				2007	Φ1.3

2006

1999

\$0.48



District	Fund	Account	Description	Year	Period Revenue
MCKEN	ZIE SCH	OOL DISTRICT 68			
	45-406	MCKENZIE SCHOOL DIST	RICT 68		
		45-4068-27101	Revenue	2021	\$2,140.38
				2020	\$599.48
				2019	\$251.25
				2018	\$271.99
				2017	\$37.69
				2016	\$32.59
				2015	\$0.06
				2014	\$2.41
				2013	\$3.03
				2012	\$0.03
				2011	\$0.20
				2010	\$3.99
				2009	\$2.38
				2008	\$2.41
				2007	\$2.36
				2006	\$0.56
				1999	\$0.57
		45-4068-27102	Interest Revenue	2021	\$79.12
				2020	\$92.20
				2019	\$68.03
				2018	\$103.04
				2017	\$19.41
				2016	\$21.23
				2015	\$0.04
				2014	\$2.06
				2013	\$2.85
				2012	\$0.03
				2011	\$0.23
				2010	\$5.16
				2009	\$3.34
				2008	\$3.69
				2007	\$3.86
				2006	\$0.96
				Fund Total:	\$3,756.63



 District
 Fund
 Account
 Description
 Year
 Period Revenue

 District Total:
 \$3,756.63

 Totals by Year:
 2021
 \$2,219.50

 2020
 \$691.68

District T	otal:	\$3,756.63
Totals by Year: 2	021	\$2,219.50
2	020	\$691.68
2	019	\$319.28
2	018	\$375.03
2	017	\$57.10
2	016	\$53.82
2	015	\$0.10
2	014	\$4.47
2	013	\$5.88
2	012	\$0.06
2	011	\$0.43
2	010	\$9.15
2	009	\$5.72
2	800	\$6.10
2	007	\$6.22
2	006	\$1.52
1	999	\$0.57





MONROE SCHOOL DISTRICT 1.J 45-4102-27101 Revenue 2021 \$104.24 2020 \$25.17 2019 \$10.78 2016 \$14.28 2027 \$1.27 2019 \$10.78 2016 \$14.28 2027 \$1.27 2016 \$0.78 2016 \$0.00 \$0.0	District	Fund	Account	Description		Year	Period Revenue
45-4102-27101 Revenue 2021 \$104.24	MONRO	E SCHO	OL DISTRICT 1J				
Section		45-4102	MONROE SCHOOL DISTRICT 1J				
Section			45-4102-27101	Revenue		2021	\$104.24
Section Sect							
2017 \$1.27 2016 \$0.78 \$0.08 \$0.08 \$0.08 \$0.06 \$0.07 \$0.07							\$10.78
2016 \$0.78 2014 \$0.08 2013 \$0.08 2010 \$0.10 2009 \$0.06 2009 \$0.06 2008 \$0.06 2007 \$0.08 2006 \$0.01 2006 \$0.01 2006 \$0.01 2006 \$0.01 2006 \$0.01 2006 \$0.01 2006 \$0.01 2006 \$0.01 2006 \$0.01 2006 \$0.01 2006 \$0.01 2006 \$0.02 2007 \$0.08 2008 \$0.02 2008 \$0.02 2008 \$0.02 2008 \$0.02 2008 \$0.03 2008 \$0.03 2008 \$0.03 2008 \$0.03 2008 \$0.03 2008 \$0.03 2008 \$0.03 2008 \$0.03 2008 \$0.03 2009 \$0.08 2009 \$0.08 2009 \$0.08 2009 \$0.08 2009 \$0.08 2009 \$0.08 2009 \$0.08 2009 \$0.09 2006 \$0.02 2007 \$0.09 \$0.05 2008 \$0.09 2008 \$0.09 2008 \$0.00 2009 \$0.03 2009 \$0.03 2009 \$0.03 2009 \$0.03 2009 \$0.03 2009 \$0.03 2009 \$0.03 2009 \$0.04 \$0.01 2016 \$1.28 2014 \$0.011 \$0.01 2010 \$0.23 2015 \$0.05 2013 \$0						2018	
2014 \$0.06 2013 \$0.08 2010 \$0.10 \$0.10 \$0.00 \$0.06 \$0.06 \$0.06 \$0.06 \$0.06 \$0.06 \$0.06 \$0.06 \$0.06 \$0.06 \$0.06 \$0.00						2017	\$1.27
2013 \$0.08 2010 \$0.10 \$0.10 \$0.10 \$0.10 \$0.00 \$0.06 \$0.06 \$0.06 \$0.06 \$0.06 \$0.06 \$0.01 \$1999 \$0.02 \$0.06 \$0.01 \$1999 \$0.02 \$0.06 \$0.01 \$1999 \$0.02 \$0.06 \$0.01 \$0.00 \$0							
2010 \$0.10 2009 \$0.06 2007 \$0.06 2007 \$0.06 \$0.06 2007 \$0.06 \$0.01 2006 \$0.01 1999 \$0.02 1999 \$0.02 \$3.85 2019 \$2.91 2016 \$5.43 2017 \$0.66 2016 \$0.50 2014 \$0.05 2013 \$0.07 2011 \$0.01 2010 \$0.02 \$0.0							
\$0.06 \$0.06 \$0.06 \$0.06 \$0.06 \$0.06 \$0.06 \$0.01 \$0.06 \$0.01 \$0.06 \$0.01 \$0.02 \$0.06 \$0.01 \$0.02							
2008 \$0.06 2007 \$0.06 2006 \$0.01 1999 \$0.02 \$3.85 2021 \$3.85 2020 \$3.87 2019 \$2.91 2018 \$5.43 2017 \$0.66 2016 \$0.50 2014 \$0.05 2014 \$0.05 2014 \$0.05 2014 \$0.05 2014 \$0.05 2014 \$0.05 2014 \$0.05 2014 \$0.05 2014 \$0.05 2014 \$0.05 2014 \$0.05 2014 \$0.05 2014 \$0.05 2014 \$0.05 2014 \$0.05 2014 \$0.01 2010 \$0.13 2009 \$0.08 \$0.09 \$0.08 \$0.09 \$0.08 \$0.09 \$0.08 \$0.09 \$0.08 \$0.09 \$0.08 \$0.09							
2007 \$0.06 \$0.01 1999 \$0.02 1999 \$0.02 \$3.85 \$0.02 \$3.87 \$0.05 \$0.01 \$0.02 \$3.85 \$0.02 \$3.87 \$0.02 \$3.85 \$0.02 \$3.87 \$0.02 \$3.87 \$0.02 \$3.87 \$0.02 \$3.87 \$0.02 \$3.87 \$0.05							
45-4102-27102 Interest Revenue 2021 \$3.85 2020 \$3.87 2020 \$3.87 2019 \$2.91 2018 \$5.43 2017 \$0.66 2014 \$0.05 2014 \$0.05 2014 \$0.05 2011 \$0.01 2010 \$0.13 2001 \$0.01 2011 \$0.01 2010 \$0.13 2009 \$0.08 2009 \$0.08 2007 \$0.09 2006 \$0.02 Fund Total: \$174.73 District Total: \$174.73 Totals by Year: 2021 \$108.09 2019 \$13.69 2019 \$13.69 2019 \$13.69 2016 \$1.28 2016 \$1.28 2016 \$1.28 2016 \$1.28 2016 \$1.28 2017 \$0.91 2017 \$1.93 2016 \$1.28 2016 \$1.28 2011 \$0.01 2010 \$0.02 2010 \$0.03 2010 \$0.04 2010 \$0.05 2010 \$0.							
1999 \$0.02							
A5-4102-27102 Interest Revenue 2021 \$3.85							
2020 \$3.87							
2019 \$2.91 2018 \$5.43 2017 \$0.66 2016 \$0.50 2014 \$0.05 2014 \$0.05 2014 \$0.05 2014 \$0.05 2011 \$0.01 2010 \$0.13 2009 \$0.08 \$0.09 2007 \$0.09 2006 \$0.002 2007 \$0.09 2006 \$0.002 2007 \$0.09 2006 \$0.002 2007 \$0.09 2006 \$0.002 2007 \$0.09 2007 \$0.09 2008 2009 \$0.14 2016 \$1.28 2014 \$0.11 2013 \$0.15 2010 \$0.23 2009 \$0.14 2008 \$0.015 2007 \$0.15 2007 2007 2007 2007 2			45-4102-27102	Interest Revenue			
2018 \$5.43 2017 \$0.66 \$0.50 2014 \$0.05 2013 \$0.07 2011 \$0.01 \$0.01 \$0.01 \$0.01 \$0.02 \$0.08 \$0.09 \$0.08 \$0.09 \$0.08 \$0.09 \$0.00 \$0.02 \$0.00 \$0.02 \$0.00 \$							
2017 \$0.66 2016 \$0.50 2014 \$0.05 2013 \$0.07 2011 \$0.01 2010 \$0.13 2009 \$0.08 2008 2008 2008 2008 2006 \$0.02 2007 \$0.09 2007 \$0.09 2007 \$0.09 2007 \$0.09 2007 \$0.09 2007 \$0.09 2007 \$0.09 2007 \$0.09 2007 \$0.09 2007 \$0.09 2007 \$0.09 2007 \$0.09 2008 \$0.02 2009 \$0.14 \$0.11 2013 \$0.15 2014 \$0.01 2014 \$0.01 2015 \$0.03 2009 \$0.14 2009 \$0.14 2009 \$0.15 2007 \$0.15							
2016 \$0.50							
2014 \$0.05							
2013 \$0.07 2011 \$0.01 \$0.13 2009 \$0.08 2008 \$0.09 2006 \$0.02 \$0.02 \$0.02 \$0.03 \$0.03 \$0.05 \$							
2011 \$0.01 2010 \$0.13 2009 \$0.08 2008 \$0.09 2007 \$0.09 2006 \$0.02 2006 \$0.02 2006 \$1.74.73 \$174.73 \$1.93 2016 \$1.28 2014 \$0.11 2013 \$0.15 2010 \$0.23 2014 \$0.11 2013 \$0.15 2010 \$0.23 2019 \$0.15 2010 \$0.23 2019 \$0.15 2010 \$0.23 2019 \$0.15 2010 \$0.23 2019 \$0.15 2009 \$0.14 2008 \$0.15 2007 \$0.15 2007 \$0.15 2007 \$0.15 2007 \$0.15 2007 \$0.15 2007 \$0.15 2007 \$0.15 2007 \$0.15 2007 \$0.15 2007 \$0.15 2007 \$0.15 2007 \$0.15 2007 \$0.15 2007 \$0.15 2007 \$0.15 2006 \$0.03							
2010 \$0.13 2009 \$0.08 2007 \$0.09 2006 \$0.02 2006 \$174.73 District Total: \$174.73 Totals by Year: 2021 \$108.09 2020 \$29.04 2019 \$13.69 2018 \$19.71 2017 \$1.93 2016 \$1.28 2014 \$0.11 2013 \$0.15 2011 \$0.01 2010 \$0.23 2009 \$0.14 2008 \$0.15 2007 \$0.15 2007 \$0.15 2007 \$0.15 2007 \$0.15 2007 \$0.15 2007 \$0.15 2007 \$0.15 2007 \$0.15 2007 \$0.15 2007 \$0.15 2007 \$0.15 2007 \$0.15 2007 \$0.15 2007 \$0.15 2007 \$0.15 2006 \$0.03 \$0.05							
2009 \$0.08 2008 \$0.09 2007 \$0.09 2006 \$0.02 Fund Total:							
2008 \$0.09 2007 \$0.09 2006 \$0.02 \$0.02 \$0.02 \$0.02 \$0.02 \$0.02 \$0.02 \$0.02 \$0.02 \$0.02 \$0.02 \$0.02 \$0.02 \$0.02 \$0.02 \$0.03 \$0.03 \$0.05 \$0.03 \$0.05 \$0.03 \$0.05 \$0.03 \$0.05 \$0.03 \$0.05 \$0.03 \$0.05 \$0.03 \$0.05 \$0.03 \$0.05 \$0.03 \$0.05 \$0.03 \$0.05 \$0.03 \$0.05 \$0.03 \$0.05 \$0.03 \$0.05 \$0.03 \$0.05 \$0.03 \$0.05 \$0.03 \$0.05 \$0.03 \$0.03 \$0.05 \$0.03 \$0.03 \$0.03 \$0.05 \$0.03							
2007 \$0.09 \$0.02 Fund Total: \$174.73 District Total: \$174.73 Totals by Year: 2021 \$108.09 \$20.04 \$2019 \$13.69 \$2016 \$1.28 \$2014 \$0.11 \$2013 \$0.15 \$2014 \$0.11 \$2013 \$0.15 \$2010 \$0.23 \$2010 \$0.23 \$2014 \$0.11 \$2013 \$0.15 \$2010 \$0.23 \$2010 \$2010 \$0.23 \$2010							
Totals by Year: 2021 \$108.09							
District Total: \$174.73 \$174.73 \$174.73 \$108.09 \$2020 \$29.04 \$2019 \$13.69 \$2017 \$1.93 \$2016 \$1.28 \$2014 \$0.11 \$2013 \$0.15 \$2010 \$0.23 \$2010 \$2010 \$0.23 \$2010 \$2							
Totals by Year: 2021 \$108.09 2020 \$29.04 2019 \$13.69 2018 \$19.71 2017 \$1.93 2016 \$1.28 2014 \$0.11 2013 \$0.15 2011 \$0.01 2010 \$0.23 2009 \$0.14 2008 \$0.15 2007 \$0.15					Fund	Total:	\$174.73
2020 \$29.04 2019 \$13.69 2018 \$19.71 2017 \$1.93 2016 \$1.28 2014 \$0.11 2013 \$0.15 2011 \$0.01 2010 \$0.23 2009 \$0.14 2008 \$0.15 2007 \$0.15 2006 \$0.03					District	Total:	\$174.73
2019 \$13.69 2018 \$19.71 2017 \$1.93 2016 \$1.28 2014 \$0.11 2013 \$0.15 2011 \$0.01 2010 \$0.23 2009 \$0.14 2008 \$0.15 2007 \$0.15 2006 \$0.03					Totals by Year:	2021	\$108.09
2018 \$19.71 2017 \$1.93 2016 \$1.28 2014 \$0.11 2013 \$0.15 2011 \$0.01 2010 \$0.23 2009 \$0.14 2008 \$0.15 2007 \$0.15 2006 \$0.03						2020	\$29.04
2017 \$1.93 2016 \$1.28 2014 \$0.11 2013 \$0.15 2011 \$0.01 2010 \$0.23 2009 \$0.14 2008 \$0.15 2007 \$0.15 2006 \$0.03						2019	\$13.69
2017 \$1.93 2016 \$1.28 2014 \$0.11 2013 \$0.15 2011 \$0.01 2010 \$0.23 2009 \$0.14 2008 \$0.15 2007 \$0.15 2006 \$0.03						2018	\$19.71
2016 \$1.28 2014 \$0.11 2013 \$0.15 2011 \$0.01 2010 \$0.23 2009 \$0.14 2008 \$0.15 2007 \$0.15 2006 \$0.03							
2014 \$0.11 2013 \$0.15 2011 \$0.01 2010 \$0.23 2009 \$0.14 2008 \$0.15 2007 \$0.15 2006 \$0.03							
2013 \$0.15 2011 \$0.01 2010 \$0.23 2009 \$0.14 2008 \$0.15 2007 \$0.15 2006 \$0.03					l l		
2011 \$0.01 2010 \$0.23 2009 \$0.14 2008 \$0.15 2007 \$0.15 2006 \$0.03					l l		
2010 \$0.23 2009 \$0.14 2008 \$0.15 2007 \$0.15 2006 \$0.03					l l		
2009 \$0.14 2008 \$0.15 2007 \$0.15 2006 \$0.03					l l		
2008 \$0.15 2007 \$0.15 2006 \$0.03					l l		
2007 \$0.15 2006 \$0.03					l l		
2006 \$0.03					l l		
					l l		
\$0.02 \tag{50}					l l	1999	\$0.02



District	Fund	Account	Description	Year	Period Revenue
OAKRID	GE SCH	OOL DISTRICT 76			
	45-407	6 OAKRIDGE SCHOOL DIS	TRICT 76		
		45-4076-27101	Revenue	2021	\$2,171.05
				2020	\$526.32
				2019	\$221.47
				2018	\$230.96
				2017	\$32.56
				2016	\$19.79
				2015	\$0.04
				2014	\$1.40
				2013	\$1.77
				2012	\$0.02
				2011	\$0.11
				2010	\$2.23
				2009	\$1.59
				2008	\$1.67
				2007	\$1.50
				2006	\$0.36
				1999	\$0.40
		45-4076-27102	Interest Revenue	2021	\$80.23
				2020	\$80.96
				2019	\$59.96
				2018	\$87.49
				2017	\$16.76
				2016	\$12.90
				2015	\$0.02
				2014	\$1.19
				2013	\$1.66
				2012	\$0.02
				2011	\$0.13
				2010	\$2.88
				2009	\$2.25
				2008	\$2.49
				2007	\$2.45
				2006	\$0.61
				Fund Total:	\$3,565.24

Fund Revenue Distribution For Period From 06-16-2022 To 06-30-2022

District Fund Description Year **Period Revenue** Account **District Total:** \$3,565.24 Totals by Year: 2021 \$2,251.28 2020 \$607.28 2019 \$281.43 2018 \$318.45 2017 \$49.32 2016 \$32.69 2015 \$0.06 2014 \$2.59 2013 \$3.43 2012 \$0.04 2011 \$0.24 2010 \$5.11 2009 \$3.84 2008 \$4.16 2007 \$3.95

2006

1999

\$0.97

\$0.40



District	Fund	Account	Description	Year	Period Revenue
PLEASA	ANT HILL	SCHOOL DISTRICT 1			
	45-400	1 PLEASANT HILL SCH	HOOL DISTRICT 1		
		45-4001-27101	Revenue	2021	\$6,009.81
				2020	\$1,420.33
				2019	\$575.66
				2018	\$650.12
				2017	\$88.59
				2016	\$52.71
				2015	\$0.10
				2014	\$3.68
				2013	\$4.53
				2012	\$0.05
				2011	\$0.30
				2010	\$6.34
				2009	\$4.02
				2008	\$3.95
				2007	\$3.83
				2006	\$0.96
				1999	\$0.90
		45-4001-27102	Interest Revenue	2021	\$222.13
				2020	\$218.44
				2019	\$155.84
				2018	\$246.29
				2017	\$45.59
				2016	\$34.35
				2015	\$0.06
				2014	\$3.16
				2013	\$4.26
				2012	\$0.05
				2011	\$0.35
				2010	\$8.20
				2009	\$5.65
				2008	\$6.04
				2007	\$6.26
				2006	\$1.66
				Fund Total:	\$9,784.21



Fund Revenue Distribution For Period

From 06-16-2022 To 06-30-2022

District Total: \$9,784.21 Totals by Year: 2021 \$6,231.94 2020 \$1,638.77 2019 \$731.50 2018 \$896.41 2017 \$134.18 2016 \$87.06 \$2015 \$0.16 2015 \$0.16 2014 \$6.84 2013 \$8.79 2012 \$0.10 2011 \$0.65 2010 \$14.54 2009 \$9.67 2008 \$9.99 2007 \$10.09 2006 \$2.62	District	Fund	Account	Description		Year	Period Revenue
2020 \$1,638.77 2019 \$731.50 2018 \$896.41 2017 \$134.18 2016 \$87.06 2015 \$0.16 2014 \$6.84 2013 \$8.79 2012 \$0.10 2011 \$0.65 2010 \$14.54 2009 \$9.67 2008 \$9.99 2007 \$10.09					Distric	t Total:	\$9,784.21
2019 \$731.50 2018 \$896.41 2017 \$134.18 2016 \$87.06 2015 \$0.16 2014 \$6.84 2013 \$8.79 2012 \$0.10 2011 \$0.65 2010 \$14.54 2009 \$9.67 2008 \$9.99 2007 \$10.09				To	tals by Year:	2021	\$6,231.94
2018 \$896.41 2017 \$134.18 2016 \$87.06 2015 \$0.16 2014 \$6.84 2013 \$8.79 2012 \$0.10 2011 \$0.65 2010 \$14.54 2009 \$9.67 2008 \$9.99 2007 \$10.09						2020	\$1,638.77
2017 \$134.18 2016 \$87.06 2015 \$0.16 2014 \$6.84 2013 \$8.79 2012 \$0.10 2011 \$0.65 2010 \$14.54 2009 \$9.67 2008 \$9.99 2007 \$10.09						2019	\$731.50
2016 \$87.06 2015 \$0.16 2014 \$6.84 2013 \$8.79 2012 \$0.10 2011 \$0.65 2010 \$14.54 2009 \$9.67 2008 \$9.99 2007 \$10.09						2018	\$896.41
2015 \$0.16 2014 \$6.84 2013 \$8.79 2012 \$0.10 2011 \$0.65 2010 \$14.54 2009 \$9.67 2008 \$9.99 2007 \$10.09						2017	\$134.18
2014 \$6.84 2013 \$8.79 2012 \$0.10 2011 \$0.65 2010 \$14.54 2009 \$9.67 2008 \$9.99 2007 \$10.09						2016	\$87.06
2013 \$8.79 2012 \$0.10 2011 \$0.65 2010 \$14.54 2009 \$9.67 2008 \$9.99 2007 \$10.09						2015	\$0.16
2012 \$0.10 2011 \$0.65 2010 \$14.54 2009 \$9.67 2008 \$9.99 2007 \$10.09						2014	\$6.84
2011 \$0.65 2010 \$14.54 2009 \$9.67 2008 \$9.99 2007 \$10.09						2013	\$8.79
2010 \$14.54 2009 \$9.67 2008 \$9.99 2007 \$10.09						2012	\$0.10
2009 \$9.67 2008 \$9.99 2007 \$10.09						2011	\$0.65
2008 \$9.99 2007 \$10.09						2010	\$14.54
2007 \$10.09						2009	\$9.67
						2008	\$9.99
2006 \$2.62						2007	\$10.09
						2006	\$2.62

\$0.90

1999



District	Fund	Account	Description	Year	Period Revenue
SIUSLAV	w scho	OL DISTRICT 97J			
	45-409	7 SIUSLAW SCHOOL DISTRI	CT 97J		
		45-4097-27101	Revenue	2021	\$11,897.29
				2020	\$2,846.06
				2019	\$1,193.55
				2018	\$1,514.88
				2017	\$212.66
				2016	\$127.35
				2015	\$0.24
				2014	\$9.37
				2013	\$11.80
				2012	\$0.12
				2011	\$0.80
				2010	\$16.97
				2009	\$10.09
				2008	\$9.03
				2007	\$8.53
				2006	\$2.05
				1999	\$2.14
		45-4097-27102	Interest Revenue	2021	\$439.73
				2020	\$437.71
				2019	\$323.13
				2018	\$573.88
				2017	\$109.45
				2016	\$83.00
				2015	\$0.16
				2014	\$8.03
				2013	\$11.07
				2012	\$0.13
				2011	\$0.93
				2010	\$21.95
				2009	\$14.19
				2008	\$13.69
				2007	\$13.93
				2006	\$3.53
				Fund Total:	\$19,917.44



 District
 Fund
 Account
 Description
 Year
 Period Revenue

 District Total:
 \$19,917.44

 Totals by Year:
 2021
 \$12,337.02

 2020
 \$3,283.77

 2019
 \$1,516.68

2018

2017

2016

2015

2014

2013

2012

2011

2010

2009

2008

2007

2006

1999

\$2,088.76

\$322.11

\$210.35

\$0.40

\$17.40

\$22.87

\$0.25

\$1.73

\$38.92

\$24.28

\$22.72

\$22.46

\$5.58

\$2.14



District	Fund	Account	Description	Year	Period Revenue
SOUTH	LANE SO	CHOOL DISTRICT 45J			
	45-404	5 SOUTH LANE SCHOOL I	DISTRICT 45J		
		45-4045-27101	Revenue	2021	\$13,661.69
				2020	\$3,296.35
				2019	\$1,304.12
				2018	\$1,480.06
				2017	\$207.20
				2016	\$129.62
				2015	\$0.22
				2014	\$8.50
				2013	\$10.99
				2012	\$0.11
				2011	\$0.71
				2010	\$14.89
				2009	\$8.94
				2008	\$8.92
				2007	\$8.62
				2006	\$2.06
				1999	\$1.49
		45-4045-27102	Interest Revenue	2021	\$504.94
				2020	\$506.96
				2019	\$353.05
				2018	\$560.69
				2017	\$106.65
				2016	\$84.48
				2015	\$0.16
				2014	\$7.28
				2013	\$10.32
				2012	\$0.12
				2011	\$0.85
				2010	\$19.27
				2009	\$12.58
				2008	\$13.62
				2007	\$14.07
				2006	\$3.53
				Fund Total:	\$22,343.06

Fund Revenue Distribution For Period

From 06-16-2022 To 06-30-2022

District	Fund	Account	Description	Yea	ear	Period Revenue
				District Tot	otal:	\$22,343.06
				Totals by Year: 202	21	\$14,166.63
				202	20	\$3,803.31
				201	19	\$1,657.17
				201	18	\$2,040.75
				201	17	\$313.85
				201	16	\$214.10
				201	15	\$0.38
				201	14	\$15.78
				201	13	\$21.31
				201	12	\$0.23
				201	11	\$1.56
				201	10	\$34.16
				200	009	\$21.52
				200	80	\$22.54
				200	07	\$22.69
				200	006	\$5.59
						-

\$1.49

1999



DREGON		11011100-10-2022 10 00-30-2022		
District	Fund Account	Description	Year	Period Revenue
SPRINGF	FIELD SCHOOL DISTRICT 19			
	45-4019 SPRINGFIELD SCHOOL	DISTRICT 19		
	45-4019-27101	Revenue	2021	\$45,305.88
			2020	\$11,056.38
			2019	\$4,643.52
			2018	\$4,967.91
			2017	\$698.41
			2016	\$420.22
			2015	\$0.76
			2014	\$30.14
			2013	\$36.43
			2012	\$0.38
			2011	\$2.45
			2010	\$49.01
			2009	\$29.34
			2008	\$29.62
			2007	\$28.56
			2006	\$6.76
			1999	\$7.13
	45-4019-27102	Interest Revenue	2021	\$1,674.53
			2020	\$1,700.40
			2019	\$1,257.10
			2018	\$1,881.96
			2017	\$359.49
			2016	\$273.88
			2015	\$0.55
			2014	\$25.84
			2013	\$34.19
			2012	\$0.42
			2011	\$2.89
			2010	\$63.39
			2009	\$41.27
			2008	\$45.20
			2007	\$46.64
			2006	\$11.61

\$74,732.26

Fund Total:

Fund Revenue Distribution For Period From 06-16-2022 To 06-30-2022

District Fund Description Year **Period Revenue** Account **District Total:** \$74,732.26 Totals by Year: 2021 \$46,980.41 2020 \$12,756.78 2019 \$5,900.62 2018 \$6,849.87 2017 \$1,057.90 2016 \$694.10 2015 \$1.31 2014 \$55.98 2013 \$70.62 2012 \$0.80 2011 \$5.34 2010 \$112.40 2009 \$70.61 2008 \$74.82 2007 \$75.20

2006

1999

\$18.37

\$7.13

-

LANE COUNTY

District Fund	Account	Description	Year	Period Revenue
LANE COUNTY	METROPOLITAN WW SER DISTICT			
81-810	1 LC METROPOLITAN WW SERVICE	E DISTRICT		
	81-8101-27101	Revenue	1999	\$0.72
			Fund Total:	\$0.72
			District Total:	\$0.72
			Totals by Year: 1999	\$0.72



Fund Revenue Distribution For Period

From 06-16-2022 To 06-30-2022

District	Fund	Account	Description	Year	Period Revenue
LANE C	OUNTY I	MWSDIL			
	81-8102	LANE COU	JNTY METRO WASTEWATER IN LIEU OF		
		81-8102-2710	01 Revenue	1999	\$0.05
				Fund Total:	\$0.05
				District Total:	\$0.05
				Totals by Year: 1999	\$0.05





District	Fund	Account	Description	Year	Period Revenue
PORT O	F SIUSL	AW			
	75-0000				
		75-0000-27101	Revenue	2021	\$443.14
				2020	\$106.51
				2019	\$44.77
				2018	\$47.88
				2017	\$6.69
				2016	\$4.06
				2014	\$0.29
				2013	\$0.38
				2011	\$0.02
				2010	\$0.51
				2009	\$0.30
				2008	\$0.31
				2007	\$0.29
				2006	\$0.07 \$0.06
		75 0000 27102	Interest Payonus	1999 2021	\$0.06 \$10.58
		75-0000-27102	Interest Revenue	2020	\$10.58 \$10.65
				2019	\$10.65 \$8.00
				2018	\$12.06
				2017	\$2.57
				2016	\$2.05
				2014	\$0.16
				2013	\$0.24
				2011	\$0.02
				2010	\$0.43
				2009	\$0.27
				2008	\$0.30
				2007	\$0.31
				2006	\$0.08
				Fund Total:	\$703.00
				District Total:	\$703.00
				Totals by Year: 2021	\$453.72
				2020	\$117.16
				2019	\$52.77
				2018	\$59.94
				2017	\$9.26
				2016	\$6.11
				2014	\$0.45
				2013	\$0.62
				2011	\$0.04
				2010	\$0.94
				2009	\$0.57
				2008	\$0.61
				2007	\$0.60
				2006	\$0.15
				2000	ψ0.10



District	Fund	Account	Description	Year	Period Revenue
WESTER	RN LANE	AMBULANCE DISTRICT			
	65-000	0 WESTERN LANE AMBUL	ANCE DISTRICT		
		65-0000-27101	Revenue	2021	\$2,141.48
				2020	\$514.24
				2019	\$216.08
				2018	\$230.98
				2017	\$32.17
				2016	\$19.39
				2015	\$0.04
				2014	\$1.45
				2013	\$1.83
				2012	\$0.02
				2011	\$0.09
				2010	\$1.82
				2009	\$1.08
				2008	\$1.09
				2007	\$0.76
				2006	\$0.18
				1999	\$0.13
		65-0000-27102	Interest Revenue	2021	\$51.19
				2020	\$51.56
				2019	\$38.62
				2018	\$58.16
				2017	\$12.45
				2016	\$9.79
				2015	\$0.02
				2014	\$0.80
				2013	\$1.11
				2012	\$0.01
				2011	\$0.07
				2010	\$1.52
				2009	\$0.98
				2008	\$0.98
				2007	\$0.80
				2006	\$0.20
				Fund Total:	\$3,391.09



Fund Revenue Distribution For Period From 06-16-2022 To 06-30-2022

District Fund Description Year **Period Revenue** Account **District Total:** \$3,391.09 Totals by Year: 2021 \$2,192.67 2020 \$565.80 2019 \$254.70 2018 \$289.14 2017 \$44.62 2016 \$29.18 2015 \$0.06 2014 \$2.25 2013 \$2.94 2012 \$0.03 2011 \$0.16 2010 \$3.34 2009 \$2.06 2008 \$2.07

2007

2006

1999

\$1.56

\$0.38

\$0.13



District	Fund	Account	Description	Year	Period Revenue
DEARBO	ORN ISLA	AND WATER CONTROL DISTRICT			
	68-9010	DEARBORN ISLAND WATER CONTR	OL DISTRICT		
		68-9010-27101	Revenue	2020	\$1.56
				2019	\$0.69
				2018	\$0.75
				2017	\$0.10
				2016	\$0.10
				2014	\$0.01
		68-9010-27102	Interest Revenue	2020	\$0.15
				2019	\$0.12
				2018	\$0.19
				2017	\$0.04
				2016	\$0.04
				Fund Total:	\$3.75
			D	istrict Total:	\$3.75
			Totals by Y	'ear: 2020	\$1.71
				2019	\$0.81
				2018	\$0.94
				2017	\$0.14
				2016	\$0.14
				2014	\$0.01



Fund Revenue Distribution For Period

From 06-16-2022 To 06-30-2022

District	Fund	Account	Description		Year	Period Revenue
DEXTER	SANITA	RY DISTRICT				
	74-0000	DEXTER SANITARY DISTRICT				
		74-0000-27101	Revenue		2021	\$17.60
					2020	\$4.09
					2019	\$1.86
					2018	\$1.72
					2014	\$0.02
					2013	\$0.01
					2010	\$0.02
					2009	\$0.01
					2008	\$0.01
					2007	\$0.02
		74-0000-27102	Interest Revenue		2021	\$0.41
					2020	\$0.42
					2019	\$0.33
					2018	\$0.43
					2014	\$0.01
					2013	\$0.01
					2010	\$0.01
					2009	\$0.01
					2008	\$0.02
					2007	\$0.02
				Fund	d Total:	\$27.03
				Distric	t Total:	\$27.03
				Totals by Year:	2021	\$18.01
					2020	\$4.51
					2019	\$2.19
					2018	\$2.15
					2014	\$0.03
					2013	\$0.02
					2010	\$0.03
					2009	\$0.02
					2008	\$0.03
					2007	\$0.04



Fund Revenue Distribution For Period

From 06-16-2022 To 06-30-2022

District	Fund	Account	Description	Year	Period Revenue				
FERTILE DISTRICT IMPROVEMENT									
	68-6830	FERTILE DISTRICT IMPROVEMENT							
		68-6830-27101	Revenue	2021	\$1.97				
				2020	\$0.50				
				2019	\$0.20				
				2018	\$0.23				
				2017	\$0.03				
				2016	\$0.02				
		68-6830-27102	Interest Revenue	2021	\$0.05				
				2020	\$0.03				
				2019	\$0.02				
				2018	\$0.05				
			F	und Total:	\$3.10				
			Dis	trict Total:	\$3.10				
			Totals by Ye	ar: 2021	\$2.02				
				2020	\$0.53				
				2019	\$0.22				
				2018	\$0.28				
				2017	\$0.03				
				2016	\$0.02				





District	Fund	Account	Description	Year	Period Revenue
M S PAF	RK COMN	MUNITY RELATIONS PROG	RAM		
	57-0000	M S PARK COMMUNITY	RELATIONS FEE		
		57-0000-27101	Revenue	2021	\$60.28
				2020	\$14.69
				2019	\$6.28
				2018	\$7.10
				2017	\$0.98
				2016	\$0.60
				2014	\$0.06
				2013	\$0.08
				2010	\$0.11
				2009	\$0.07
				2008	\$0.07
				2007	\$0.07
				2006	\$0.02
				1999	\$0.01
		57-0000-27102	Interest Revenue	2021	\$1.43
				2020	\$1.47
				2019	\$1.13
				2018	\$1.80
				2017	\$0.39
				2016	\$0.31
				2014	\$0.03
				2013	\$0.04
				2010	\$0.09
				2009	\$0.06 \$0.07
				2008 2007	\$0.07 \$0.08
				2007	\$0.08
				-	
				Fund Total:	\$97.34
				District Total:	\$97.34
				Totals by Year: 2021	\$61.71
				2020	\$16.16
				2019	\$7.41
				2018	\$8.90
				2017	\$1.37
				2016	\$0.91
				2014	\$0.09
				2013	\$0.09
					\$0.12
				2010	
				2009	\$0.13
				2008	\$0.14
				2007	\$0.15
				2006	\$0.04
				1999	\$0.01

District	Fund	Account	Description	Year	Period Revenue
UPPER	WILLAM	ETTE SOIL & WATE	:R		
	68-688	5 UPPER WILLAN	METTE SOIL & WATER		
		68-6885-27101	Revenue	2021	\$2,934.30
		68-6885-27102	Interest Revenue	2021	\$70.17
				Fund Total:	\$3,004.47
				District Total:	\$3,004.47
				Totals by Year: 2021	\$3.004.47



District	Fund	Account	Description		Year	Period Revenue
COBUR	G URBAN	N RENEWAL DISTRIC	СТ			
	50-5006	COBURG URBAN	N RENEWAL AGENCY			
		50-5006-27101	Revenue		2021	\$475.92
					2020	\$126.13
					2019	\$53.87
					2018	\$59.40
					2017	\$8.09
					2016	\$4.76
					2014	\$0.32
					2013	\$0.28
					2011	\$0.03
					2010	\$0.65
					2009	\$0.43
					2008	\$0.47
					2007	\$0.45
					2006	\$0.10
		50-5006-27102	Interest Revenue		2021	\$11.36
					2020	\$12.64
					2019	\$9.62
					2018	\$14.95
					2017	\$3.13
					2016	\$2.41
					2014	\$0.18
					2013	\$0.17
					2011	\$0.02
					2010	\$0.55
					2009	\$0.39
					2008	\$0.46
					2007	\$0.48
					2006	\$0.11
				Fund	l Total:	\$787.37
				Distric	t Total:	\$787.37
				Totals by Year:	2021	\$487.28
					2020	\$138.77
					2019	\$63.49
					2018	\$74.35
					2017	\$11.22
					2016	\$7.17
					2014	\$0.50
					2013	\$0.45
					2011	\$0.05
					2010	\$1.20
					2009	\$0.82
					2009	\$0.93
					2007	\$0.93
					2006	\$0.21



Fund Revenue Distribution For Period

From 06-16-2022 To 06-30-2022

District Fun	nd Account	Description	Year	Period Revenue
COTTAGE G	ROVE URBAN RENEWAL			
50-5	5011 COTTAGE GROVE URBAN RENEWA	L		
	50-5011-27101	Revenue	1999	\$0.16
			Fund Total:	\$0.16
			District Total:	\$0.16
			Totals by Year: 1999	\$0.16



Fund Revenue Distribution For Period

From 06-16-2022 To 06-30-2022

District	Fund	Account	Description		Year	Period Revenue
CRESWE	LL URB	AN RENEWAL DISTRICT				
	50-5160	CRESWELL URBAN RENEWAL				
		50-5160-27101	Revenue		2021	\$40.56
					2020	\$5.80
		50-5160-27102	Interest Revenue		2021	\$0.95
					2020	\$0.59
				Fund	Total:	\$47.90
				District	Total:	\$47.90
				Totals by Year:	2021	\$41.51
					2020	\$6.39



District	Fund	Account	Description	Year	Period Revenue
EUGENE	E URBAN	RENEWAL DOWNTOWN			
	50-503 ⁻	1 EUGENE URBAN RENEW	VAL DOWNTOWN		
		50-5031-27101	Revenue	2021	\$3,273.74
				2020	\$807.67
				2019	\$335.81
				2018	\$381.78
				2017	\$47.95
				2016	\$29.69
				2015	\$0.06
				2014	\$2.10
				2013	\$2.62
				2012	\$0.03
				2011	\$0.19
				2010	\$3.68
				2009	\$2.15
				2008	\$2.33
				2007	\$2.41
				2006	\$0.57
				1999	\$0.72
		50-5031-27102	Interest Revenue	2021	\$78.27
				2020	\$81.01
				2019	\$60.01
				2018	\$96.13
				2017	\$18.56
				2016	\$15.01
				2015	\$0.02
				2014	\$1.15
				2013	\$1.59
				2012	\$0.02
				2011	\$0.14
				2010	\$3.08
				2009	\$1.96
				2008	\$2.35
				2007	\$2.55
				2006	\$0.64
				Fund Total:	\$5,255.99

Fund Revenue Distribution For Period From 06-16-2022 To 06-30-2022

District Fund Description Year **Period Revenue** Account **District Total:** \$5,255.99 Totals by Year: 2021 \$3,352.01 2020 \$888.68 2019 \$395.82 2018 \$477.91 2017 \$66.51 2016 \$44.70 2015 \$0.08 2014 \$3.25 2013 \$4.21 2012 \$0.05 2011 \$0.33 2010 \$6.76 2009 \$4.11 2008 \$4.68 2007 \$4.96

2006

1999

\$1.21

\$0.72



District	Fund	Account	Description	Year	Period Revenue
EUGENE	URBAN	N RENEWAL RIVERFRONT			
	50-503	3 EUGENE URBAN RENEW	VAL RIVERFRONT		
		50-5033-27101	Revenue	2021	\$3,893.39
				2020	\$959.89
				2019	\$364.36
				2018	\$354.07
				2017	\$49.05
				2016	\$27.69
				2015	\$0.04
				2014	\$1.39
				2013	\$1.73
				2012	\$0.01
				2011	\$0.08
				2010	\$1.62
				2009	\$0.93
				2008	\$0.86
				2007	\$0.80
				2006	\$0.19
				1999	\$0.21
		50-5033-27102	Interest Revenue	2021	\$93.08
				2020	\$96.25
				2019	\$65.09
				2018	\$89.18
				2017	\$18.99
				2016	\$13.99
				2015	\$0.02
				2014	\$0.77
				2013	\$1.05
				2012	\$0.01
				2011	\$0.06
				2010	\$1.36
				2009	\$0.85
				2008	\$0.84
				2007	\$0.84
				2006	\$0.21
				Fund Total:	\$6,038.90



 District
 Fund
 Account
 Description
 Year
 Period Revenue

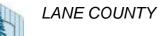
 Totals by Year:
 2021
 \$3,986.47

 2020
 \$1,056.14

 2019
 \$429.45



District Fu	nd Account	Description	Year	Period Revenue
SPRINGFIEL	D ECONOMIC DEVELOPMENT	AGENCY		
50-	5056 SPRINGFIELD DOWNTO	OWN URBAN RENEWAL		
	50-5056-27101	Revenue	2021	\$1,089.77
			2020	\$263.60
			2019	\$106.34
			2018	\$115.26
			2017	\$11.47
			2016	\$5.31
			2014	\$0.45
			2013	\$0.38
			2011	\$0.02
			2010	\$0.36
			2009	\$0.27
			2008	\$0.18
	50-5056-27102	Interest Revenue	2021	\$26.05
			2020	\$26.44
			2019	\$19.01
			2018	\$29.01
			2017	\$4.44
			2016	\$2.68
			2014	\$0.24
			2013	\$0.23
			2011	\$0.01
			2010	\$0.30
			2009	\$0.25
			2008	\$0.12
			Fund Total:	\$1,702.19
50-	5057 GLENWOOD URBAN RE	ENEWAL		
	50-5057-27101	Revenue	2021	\$1,503.98
			2020	\$333.85
			2019	\$135.71
			2018	\$154.47
			2017	\$19.59
			2016	\$12.33
			2015	\$0.02
			2014	\$0.88
			2013	\$1.02
			2012	\$0.01
			2011	\$0.03
			2010	\$0.54
			2009	\$0.35
			2008	\$0.44
			2007	\$0.44
			2006	\$0.06
	50-5057-27102	Interest Revenue	2021	\$35.96
			2020	\$33.49
			2019	\$24.25
			2018	\$38.90
			2017	\$7.59
			2016	\$6.23
			2015	\$0.02
			2014 2013	\$0.50 \$0.62



100 N

Fund Revenue Distribution For Period From 06-16-2022 To 06-30-2022

District	Fund	Account	Description	Year	Period Revenue
		50-5057-27102	Interest Revenue	2012	\$0.01
				2011	\$0.02
				2010	\$0.45
				2009	\$0.32
				2008	\$0.44
				2007	\$0.47
				2006	\$0.07
				Fund Total:	\$2,313.06
				District Total:	\$4,015.25
				Totals by Year: 2021	\$2,655.76
				2020	\$657.38
				2019	\$285.31
				2018	\$337.64
				2017	\$43.09
				2016	\$26.55
				2015	\$0.04
				2014	\$2.07
				2013	\$2.25
				2012	\$0.02
				2011	\$0.08
				2010	\$1.65
				2009	\$1.19
				2008	\$1.18
				2007	\$0.91
					·

\$0.13

2006





District	Fund	Account	Description		Year	Period Revenue
URBAN	RENEW	AL AGENCY OF CITY OF FLORENCE				
	50-5043	FLORENCE URBAN RENEWAL				
		50-5043-27101	Revenue		2021	\$769.64
					2020	\$176.79
					2019	\$73.43
					2018	\$77.85
					2017	\$9.63
					2016	\$4.97
					2014	\$0.33
					2013 2011	\$0.40 \$0.03
					2011	\$0.53
					2010	\$0.30
					2009	\$0.23
					2007	\$0.12
		50-5043-27102	Interest Revenue		2021	\$18.41
					2020	\$17.72
					2019	\$13.13
					2018	\$19.61
					2017	\$3.73
					2016	\$2.51
					2014	\$0.18
					2013	\$0.25
					2011	\$0.02
					2010	\$0.44
					2009	\$0.27
					2008	\$0.19
					2007	\$0.12
				Fund	d Total:	\$1,190.83
				Distric	t Total:	\$1,190.83
				Totals by Year:	2021	\$788.05
					2020	\$194.51
					2019	\$86.56
					2018	\$97.46
					2017	\$13.36
					2016	\$7.48
					2014	\$0.51
					2013	\$0.65
					2011	\$0.05
					2010	\$0.97
					2009	\$0.57
					2008	\$0.42
					2007	\$0.24



District	Fund	Account	Description	Year	Period Revenue
/ENETA	URBAN	RENEWAL AGENCY			
	50-506°	1 VENETA URBAN RENEV	NAL AGENCY		
		50-5061-27101	Revenue	2021	\$1,117.16
				2020	\$249.50
				2019	\$104.03
				2018	\$108.80
				2017	\$14.77
				2016	\$9.08
				2015	\$0.02
				2014	\$0.77
				2013	\$0.92
				2012	\$0.01
				2011	\$0.06
				2010	\$1.27
				2009	\$0.79
				2008	\$0.78
				2007	\$0.69
				2006	\$0.16
				1999	\$0.14
		50-5061-27102	Interest Revenue	2021	\$26.71
				2020	\$25.01
				2019	\$18.61
				2018	\$27.39
				2017	\$5.72
				2016	\$4.58
				2014	\$0.44
				2013	\$0.55
				2012	\$0.01
				2011	\$0.05
				2010	\$1.06
				2009	\$0.72
				2008	\$0.74
				2007	\$0.73
				2006	\$0.18
				Fund Total:	\$1,721.45



Fund Revenue Distribution For Period

From 06-16-2022 To 06-30-2022

District	Fund	Account	Description	Year	Period Revenue
			District	Total:	\$1,721.45
			Totals by Year:	2021	\$1,143.87
				2020	\$274.51
				2019	\$122.64
				2018	\$136.19
				2017	\$20.49
				2016	\$13.66
				2015	\$0.02
				2014	\$1.21
				2013	\$1.47
				2012	\$0.02
				2011	\$0.11
				2010	\$2.33
				2009	\$1.51
				2008	\$1.52
				2007	\$1.42

\$0.34

\$0.14

2006

1999



Fund Revenue Distribution For Period

From 06-16-2022 To 06-30-2022

District	Fund	Account	Description		Year	Period Revenue
CRESW	ELL WA	TER CONTROL DISTRICT				
	67-6707	CRESWELL WATER CONTROL D	DISTRICT			
		67-6707-27101	Revenue		2021	\$6.73
					2020	\$1.13
					2019	\$0.48
					2018	\$0.12
					2017	\$0.02
					2016	\$0.01
		67-6707-27102	Interest Revenue		2021	\$0.15
					2020	\$0.12
					2019	\$0.08
					2018	\$0.03
				Fund	l Total:	\$8.87
				District	t Total:	\$8.87
				Totals by Year:	2021	\$6.88
					2020	\$1.25
					2019	\$0.56
					2018	\$0.15
					2017	\$0.02
					2016	\$0.01





District	Fund	Account	Description		Year	Period Revenue
JUNCTI	ON CITY	WATER CONTROL-SPE	CIAL			
	68-683	6 JUNCTION CITY WA	TER CONTROL - SPECIAL DISTRICT			
		68-6836-27101	Revenue		2021	\$45.23
					2020	\$11.28
					2019	\$4.88
					2018	\$5.74
					2017	\$0.80
					2016	\$0.47
					2014	\$0.03
					2013	\$0.03
					2010	\$0.04
					2009	\$0.03
					2008	\$0.03
					2007	\$0.03
					2006	\$0.01
					1999	\$0.02
		68-6836-27102	Interest Revenue		2021	\$1.06
					2020	\$1.13
					2019	\$0.86
					2018	\$1.46
					2017	\$0.30
					2016	\$0.24
					2014	\$0.02
					2013	\$0.02
					2010	\$0.04
					2009	\$0.03
					2008	\$0.03
					2007	\$0.03
					2006	\$0.01
				Fund	Total:	\$73.85
				District	Total:	\$73.85
				Totals by Year:	2021	\$46.29
					2020	\$12.41
					2019	\$5.74
					2018	\$7.20
					2017	\$1.10
					2016	\$0.71
					2014	\$0.05
					2013	\$0.05
					2010	\$0.08
					2009	\$0.06
					2008	\$0.06
					2007	\$0.06
					2006	\$0.02
					1999	\$0.02





District	Fund Account	Description	Year	Period Revenue
RIVER R	ROAD WATER CONTROL SU	IBDISTRICT 1		
	68-6845 RIVER ROAD W	ATER CONTROL SUBDISTRICT 1		
	68-6845-27101	Revenue	2021	\$18.35
			2020	\$4.44
			2019	\$1.84
			2018	\$1.96
			2017	\$0.29
			2016	\$0.17
			2014	\$0.01
			2013	\$0.01
			2010	\$0.02
			2009	\$0.01
			2008	\$0.01
			2007	\$0.01
	68-6845-27102	Interest Revenue	2021	\$0.43
			2020	\$0.45
			2019	\$0.33
			2018	\$0.48
			2017	\$0.10
			2016	\$0.10
			2014	\$0.01
			2013	\$0.01
			2010	\$0.02
			2009	\$0.01
			2008	\$0.01
			2007	\$0.01
			Fund Total:	\$29.08
			District Total:	\$29.08
			Totals by Year: 2021	\$18.78
			2020	\$4.89
			2019	\$2.17
			2018	\$2.44
			2017	\$0.39
			2016	\$0.27
			2014	\$0.02
			2013	\$0.02
			2010	\$0.04
			2009	\$0.02
			2008	\$0.02
			2007	\$0.02





District	Fund	Account	Description		Year	Period Revenue
BLUE RI	VER WA	TER DISTRICT				
	67-6705					
		67-6705-27101	Revenue		2021	\$21.30
					2020	\$7.28
					2019	\$3.06
					2018	\$3.44
					2017	\$0.45
					2016	\$0.26
					2014	\$0.02
					2013	\$0.03
					2010	\$0.03
					2009	\$0.02
					2008	\$0.02
					2007	\$0.02
		67-6705-27102	Interest Revenue		2021	\$0.51
					2020	\$0.74
					2019	\$0.55
					2018	\$0.87
					2017	\$0.17
					2016	\$0.14
					2014	\$0.01
					2013	\$0.01
					2010 2009	\$0.03 \$0.02
					2008 2007	\$0.02 \$0.02
				_	_	
				Func	l Total:	\$39.02
				Distric	t Total:	\$39.02
				Totals by Year:	2021	\$21.81
					2020	\$8.02
					2019	\$3.61
					2018	\$4.31
					2017	\$0.62
					2016	\$0.40
					2014	\$0.03
					2013	\$0.04
					2010	\$0.06
					2009	\$0.04
					2008	\$0.04
					2007	\$0.04
					2001	Ψ0.04





District	Fund	Account	Description	Year	Period Revenue
GLENW	OOD WA	TER DISTRICT			
	67-6710	GLENWOOD WATER DISTRICT			
		67-6710-27101	Revenue	2021	\$226.99
				2020	\$56.86
				2019	\$24.65
				2018	\$27.56
				2017	\$3.99
				2016	\$2.49
				2014	\$0.19
				2013	\$0.25
				2011	\$0.02
				2010	\$0.36
				2009	\$0.22
				2008	\$0.25
				2007	\$0.25
				2006	\$0.06
				1999	\$0.10
		67-6710-27102	Interest Revenue	2021	\$5.44
				2020	\$5.72
				2019	\$4.41
				2018	\$6.93
				2017	\$1.54
				2016	\$1.26
				2014	\$0.11
				2013	\$0.16
				2011 2010	\$0.01 \$0.30
				2009	\$0.30 \$0.20
				2009	\$0.24
				2007	\$0.24 \$0.26
				2006	\$0.07
				Fund Total:	\$370.89
				District Total:	\$370.89
				Totals by Year: 2021	\$232.43
				2020	\$62.58
				2019	\$29.06
				2018	\$34.49
				2017	\$5.53
				2016	\$3.75
				2014	\$0.30
				2013	\$0.41
				2011	\$0.03
				2010	\$0.66
				2009	\$0.42
				2008	\$0.49
				2007	\$0.51
				2006	\$0.13
				1999	\$0.10
				1533	ψ0.10



2013 \$0.12 \$0.00 \$0.14 \$0.00 \$0.14 \$0.00	District I	Fund	Account	Description		Year	Period Revenue
67-6715-27101 Revenue 2014 \$0.00 2013 \$0.11 2010 \$0.10 2010 \$0.10 2009 \$0.11 2008 \$0.11 2006 \$0.00 2006 \$0.00 2007 \$0.11 2008 \$0.11 2006 \$0.00 2007 \$0.11 2008 \$0.00 2007 \$0.11 2008 \$0.00 2007 \$0.11 2008 \$0.00 2001 \$0.00 2001 \$0.00 2001 \$0.00 2001 \$0.00 2001 \$0.00 2001 \$0.00 2000 \$0.10	HECETA V	WATER	PUD				
2013 \$0.12 \$0.00 \$0.14 \$0.00 \$0.14 \$0.00	(67-6715	HECETA WATER PUD				
2013 \$0.12 \$0.00 \$0.14 \$0.00 \$0.14 \$0.00				Revenue		2014	\$0.09
2010 \$0.10 \$0.10 \$0.10 \$0.00 \$0.11 \$0.00 \$0.11 \$0.00 \$0.11 \$0.00						2013	\$0.12
2009 \$0.1°						2011	\$0.01
2008 \$0.1°						2010	\$0.18
Company of the comp						2009	\$0.11
2006 \$0.00 1999 \$0.00 1999 \$0.00 1999 \$0.00 2014 \$0.00 2013 \$0.00 2010 \$0.11 2009 \$0.11 2006 \$0.00 2007 \$0.11 2006 \$0.00 Fund Total:						2008	\$0.11
1999 \$0.00						2007	\$0.11
Section Sect							\$0.03
2013 \$0.00							\$0.04
2011 \$0.00 \$0.11 \$0.01 \$0.01 \$0.01 \$0.01 \$0.01 \$0.02 \$0.01 \$0.02 \$0.01 \$0.02 \$0.01 \$0.02			67-6715-27102	Interest Revenue			\$0.05
2010 \$0.19							\$0.08
2009 \$0.10							
2008 \$0.11							
2007 \$0.12 2006 \$0.03 Fund Total: \$1.46 District Total: \$1.46 Totals by Year: 2014 \$0.14 2013 \$0.26 2011 \$0.03 2010 \$0.33 2009 \$0.26 2008 \$0.26 2007 \$0.26 2007 \$0.26 2007 \$0.26 2008 \$0.26 2007 \$0.26 2007 \$0.26 2008 \$0.26 2007 \$0.26 2007 \$0.26 2008 \$0.26 2007 \$0.26 2008 \$0.26 2007 \$0.26 2008 \$0.26 2007 \$0.26 2008 \$0.26 2007 \$0.26 2008 \$0.26 2009 \$0.26 2007 \$0.26 2008 \$0.26 2007 \$0.26 2008 \$0.26 2007 \$0.26 2008 \$0.26 2007 \$0.26 2008 \$0.26 2008 \$0.26 2009 \$0.26 2007 \$0.26 2008 \$0.26 2008 \$0.26 2009							
Totals by Year: 2014 \$0.00							
Fund Total: \$1.40 District Total: \$1.40 Totals by Year: 2014 \$0.14 2013 \$0.20 2011 \$0.00 2010 \$0.30 2009 \$0.20 2008 \$0.20 2007 \$0.20							
Totals by Year: 2014 \$0.14 \$0.20						2006	\$0.03
Totals by Year: 2014 \$0.14 2013 \$0.20 2011 \$0.00 2010 \$0.33 2009 \$0.22 2008 \$0.23 2007 \$0.23					Fund ¹	Total:	\$1.46
2013 \$0.20 2011 \$0.00 2010 \$0.30 2009 \$0.20 2008 \$0.20 2007 \$0.20					District 1	Total:	\$1.46
2011 \$0.00 2010 \$0.30 2009 \$0.20 2008 \$0.20 2007 \$0.20					Totals by Year:	2014	\$0.14
2010 \$0.33 2009 \$0.23 2008 \$0.23 2007 \$0.23						2013	\$0.20
2009 \$0.2° 2008 \$0.2° 2007 \$0.2°						2011	\$0.02
2009 \$0.2° 2008 \$0.2° 2007 \$0.2°						2010	\$0.33
2008 \$0.23 2007 \$0.23						2009	\$0.21
2007 \$0.23						2008	\$0.23
							\$0.23
							\$0.06

\$0.04

1999





District	Fund	Account	Description		Year	Period Revenue
JUNCTIO	ON CITY	WATER CONTROL DIST	RICT			
	68-6835	JUNCTION CITY WAT	TER CONTROL DISTRICT			
		68-6835-27101	Revenue	:	2021	\$385.35
					2020	\$92.54
					2019	\$39.67
					2018	\$41.38
					2017	\$5.71
					2016	\$3.26
					2014	\$0.21
					2013	\$0.27
					2011	\$0.02
					2010	\$0.40
					2009	\$0.24
					2008	\$0.24
					2007	\$0.24
					2006	\$0.06
		00 0005 07400	Internal Decreases		1999	\$0.07
		68-6835-27102	Interest Revenue		2021	\$9.18
					2020	\$9.28
					2019 2018	\$7.08 \$10.42
					2018 2017	\$2.22
					2017	\$1.65
					2010	\$0.12
					2013	\$0.16
					2013	\$0.01
					2010	\$0.33
					2009	\$0.22
					2008	\$0.24
					2007	\$0.26
					2006	\$0.06
				Fund ⁻		\$610.89
				District ⁻	Total:	\$610.89
				Totals by Year:	2021	\$394.53
				-	2020	\$101.82
					2019	\$46.75
					2018	\$51.80
					2017	\$7.93
					2017	\$4.91
					2016	\$0.33
					2014	\$0.43
					2013	\$0.43
						\$0.03 \$0.73
					2010	
					2009	\$0.46
					2008	\$0.48
					2007	\$0.50
					2006	\$0.12
					1999	\$0.07





District	Fund	Account	Description	Y	'ear	Period Revenue
MARCOL	LA WATE	R DISTRICT				
	67-6725	MARCOLA WATER DISTRICT				
		67-6725-27101	Revenue	2	021	\$17.12
					020	\$4.09
				2	019	\$1.70
				2	018	\$1.77
					017	\$0.25
				2	016	\$0.14
					014	\$0.01
					013	\$0.01
					010	\$0.02
					009	\$0.01
					800	\$0.01
					007	\$0.01
		67-6725-27102	Interest Revenue		021	\$0.41
					020	\$0.42
					019	\$0.31
					018	\$0.44
					017	\$0.08
					016	\$0.06
					014	\$0.01
					013	\$0.01 \$0.01
					010 009	\$0.01 \$0.01
					009	\$0.01 \$0.01
					008	\$0.01 \$0.01
					_	
				Fund T	otal:	\$26.92
				District T	otal:	\$26.92
				Totals by Year: 2	021	\$17.53
				2	020	\$4.51
				2	019	\$2.01
				2	018	\$2.21
				2	017	\$0.33
				2	016	\$0.20
					014	\$0.02
					013	\$0.02
					010	\$0.03
					009	\$0.02
					008	\$0.02
					007	\$0.02



District	Fund	Account	Description		Year	Period Revenue
MCKEN	ZIE PALIS	SADES WATER SUPPLY CORP				
	67-6727	MCKENZIE PALISADES WATER	R SUPPLY CORP			
		67-6727-27101	Revenue		2021	\$8.62
					2020	\$2.10
					2019	\$0.85
					2018	\$0.96
					2017	\$0.13
					2016	\$0.08
					2010	\$0.01
		67-6727-27102	Interest Revenue		2021	\$0.20
					2020	\$0.22
					2019	\$0.16
					2018	\$0.25
					2017	\$0.05
					2016	\$0.04
				Fund	Total:	\$13.67
				District	Total:	\$13.67
				Totals by Year:	2021	\$8.82
					2020	\$2.32
					2019	\$1.01
					2018	\$1.21
					2017	\$0.18
					2016	\$0.12
					2010	\$0.01



District	Fund	Account	Description	Year	Period Revenue
RAINBOV	W WATE	R & FIRE DISTRICT			
	67-6735	RAINBOW WATER & FIRE D	ISTRICT		
		67-6735-27101	Revenue	2021	\$2,038.15
				2020	\$494.06
				2019	\$208.07
				2018	\$220.09
				2017	\$31.33
				2016	\$19.20
				2015	\$0.04
				2014	\$1.37
				2013	\$1.75
				2012	\$0.02
				2011	\$0.11
				2010	\$2.23
				2009	\$1.33
				2008	\$1.38
				2007	\$1.35
				2006	\$0.28
				1999	\$0.33
		67-6735-27102	Interest Revenue	2021	\$48.72
				2020	\$49.55
				2019	\$37.19
				2018	\$55.41
				2017	\$12.12
				2016	\$9.69
				2015	\$0.02
				2014	\$0.76
				2013	\$1.06
				2012	\$0.01
				2011	\$0.09
				2010	\$1.87
				2009	\$1.21
				2008	\$1.37
				2007	\$1.43
				2006	\$0.31
				Fund Total:	\$3,241.90

LANE COUNTY

Fund Revenue Distribution For Period From 06-16-2022 To 06-30-2022

District Fund Description Year **Period Revenue** Account **District Total:** \$3,241.90 Totals by Year: 2021 \$2,086.87 2020 \$543.61 2019 \$245.26 2018 \$275.50 2017 \$43.45 2016 \$28.89 2015 \$0.06 2014 \$2.13 2013 \$2.81 2012 \$0.03 2011 \$0.20 2010 \$4.10 2009 \$2.54 2008 \$2.75 2007 \$2.78

2006

1999

\$0.59

\$0.33



District	Fund	Account	Description	Year	Period Revenue
RIVER R	ROAD W	ATER DISTRICT			
	67-674	0 RIVER ROAD WATER DISTRICT			
		67-6740-27101	Revenue	2021	\$1,359.55
				2020	\$331.35
				2019	\$139.42
				2018	\$151.35
				2017	\$21.00
				2016	\$12.76
				2015	\$0.02
				2014	\$0.94
				2013	\$1.20
				2012	\$0.01
				2011	\$0.07
				2010	\$1.57
				2009	\$0.93
				2008	\$0.96
				2007	\$0.93
				2006	\$0.23
				1999	\$0.27
		67-6740-27102	Interest Revenue	2021	\$32.52
				2020	\$33.25
				2019	\$24.92
				2018	\$38.14
				2017	\$8.14
				2016	\$6.44
				2015	\$0.02
				2014	\$0.53
				2013	\$0.73
				2012	\$0.01
				2011	\$0.06
				2010	\$1.31
				2009	\$0.85
				2008	\$0.95
				2007	\$0.98
				2006	\$0.25
				Fund Total:	\$2,171.66



District Fund Description Year **Period Revenue** Account **District Total:** \$2,171.66 Totals by Year: 2021 \$1,392.07 2020 \$364.60 2019 \$164.34 2018 \$189.49 2017 \$29.14 2016 \$19.20 2015 \$0.04 2014 \$1.47 2013 \$1.93 2012 \$0.02 2011 \$0.13

2010

2009

2008

2007

2006

1999

\$2.88

\$1.78

\$1.91

\$1.91

\$0.48

\$0.27



District	Fund	Account	Description		Year	Period Revenue
SHANG	RI LA WA	ATER DISTRICT				
	67-6900					
		67-6900-27101	Revenue		2021	\$73.20
					2020	\$17.75
					2019	\$7.51
					2018	\$8.10
					2017	\$1.12
					2016	\$0.68
					2014	\$0.05
					2013	\$0.06
					2010	\$0.09
		67-6900-27102	Interest Revenue		2021	\$1.74
					2020	\$1.77
					2019	\$1.32
					2018	\$2.03
					2017	\$0.45
					2016	\$0.34
					2014	\$0.03
					2013	\$0.03
					2010	\$0.07
				Fund	d Total:	\$116.34
				Distric	t Total:	\$116.34
				Totals by Year:	2021	\$74.94
					2020	\$19.52
					2019	\$8.83
					2018	\$10.13
					2017	\$1.57
					2016	\$1.02
					2014	\$0.08
					2013	\$0.09
					2010	\$0.16





Fund Revenue Distribution For Period

From 06-16-2022 To 06-30-2022

strict	Fund	Account	Description	Year	Period Revenue
				Report Total:	\$1,241,405.39
				Totals by Year: 2022	(\$69,479.38)
				2021	\$813,885.76
				2020	\$224,120.20
				2019	\$105,312.72
				2018	\$122,948.34
				2017	\$20,461.76
				2016	\$14,392.56
				2015	\$24.24
				2014	\$1,143.04
				2013	\$1,438.76
				2012	\$15.00
				2011	\$100.00
				2010	\$2,185.86
				2009	\$1,428.46
				2008	\$1,476.07
				2007	\$1,478.22
				2006	\$373.78

(End of Report)

1999

\$100.00